

Re-focus Customer Feedback Program

Richard P. Barlette

Senior Manager – External Affairs New York Independent System Operator

Management Committee

September 28, 2012 Comfort Inn & Suites, Castleton, NY



Why Change...

Problem

- Since inception, the NYISO has conducted an annual Customer Satisfaction Survey -- over the past 5 years, the data have gone relatively flat
- The current format offers limited input for stakeholder feedback in both opportunities and levels of MP organizations
- Corrective action plans are retrospective (12-month lag) with no real-time improvement opportunity
- No common scale for FERC metrics report

Goal

- Develop a continuous feedback process that incorporates a streamlined survey, realtime feedback and reporting as well as reaching all levels of our customers
- Provide "best in class" in Customer
 Satisfaction!



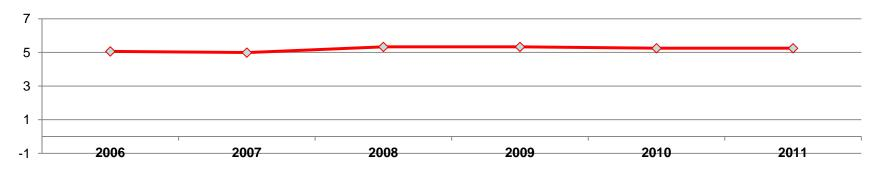
Current Process

Q3 **Q4 Q4** \rightarrow Q1 **Action items Survey Sent to** Results reported by **Briefed to NYISO** Results and action determined by **Stakeholders** vendor Management plan briefed to MPs NYISO Management Significant •January 2012 •Sample size is **List includes:** less than desired emphasis placed target for Shared Governance on Survey 2011 Survey •Traditional Representatives Feedback in results analysis does not establishing •Main Contacts give much insight priorities of new into type of initiatives Billing stakeholder or Representatives level in the Survey does not organization capture all levels Market Monitoring within MP Representatives organization – rank and file employee has same weighting as CEO

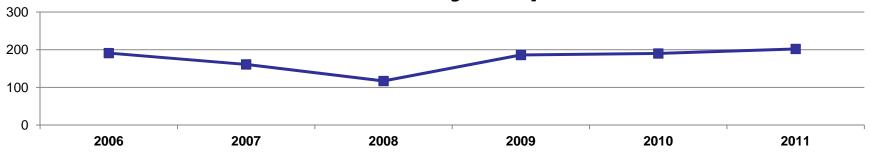


Performance: 2006-2011

Core Satisfaction Score



Number of Survey Respondents



Limited "actionable" data or trends



Structure, People, Process/Tools ...

- Benchmarking of "best in class" customer service and peer organizations...provided insight on structure, tools and process improvements
- Reorganization provided opportunity to address numerous issues and opportunities for our employees
- Leverage new survey vendor (Telesight) and benchmarking results to indentify additional survey tools and processes to develop an industry leading survey process



What Others Are Doing...

	CAISO	SPP	РЈМ	MISO	ISO NE	NYISO	ERCOT
Satisfaction Rating	93%	90%	92%	65%	92%	76%	
Point Scale	1-6		0-10	1-7	1-6	1-7	
Satisfaction Score			6-10	6-7	4-6	5-7	
			16%	20%		27%	
	Annual survey on Stakeholder process, board effectiveness, and customer service	Annual Fall Survey to Committee, Working Group, and Board Members	Annual Customer Survey	Annual Customer Survey	Annual Customer Survey	Annual Customer Survey	Customer Survey every other year
	Periodic targeted surveys of specific initiatives	Annual Stakeholder satisfaction survey to measure member, customer, and other stakeholder opinions of SPP Services	feedback forms - for feedback on	Stakeholder process improvement meetings and questionnaire	Dedicated Stakeholder WG to obtain feedback on Customer Satisfaction		
	Stakeholders and Industry Affairs group sets Annual Responsiveness Goals	Holds an Annual follow-up meeting with organizational group chairs and secretaries to discuss improvements	Forms to evaluate individual Customer Service Reps on Website				
	Staff does lessons learned following stakeholder meetings						



New Feedback Channels

Timing	<u>Audience</u>	<u>Channel</u>
Daily	Back Office, Main Contacts, Alternates, Billing, Credit,	Customer Tickets ~8,000 tickets closed annually1% currently provide feedbackgoal is 10 - 12% with Telesight conducting ticket follow-up (100 per month).
Monthly	Back Office, Main Contacts, Alternates,	Online surveys administered by Telesight (100 per month)
	Billing, Credit, Committee, Middle Management	Weighted according to Shared Governance Sector allocations



Feedback Channels (Cont.)

Timing Audience Channel

Quarterly CEOs/SVPs Currently there are ~400 MPs
Different MP Executives surveyed per quarter

Annual

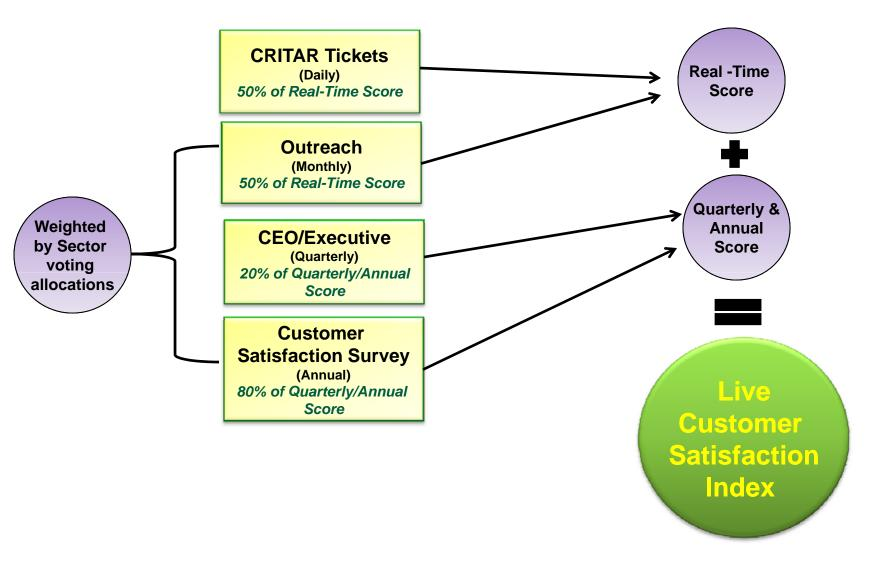
Back Office,
Main Contacts,
Alternates,
Billing, Credit,
Committee,
Middle and Senior
Management

Comprehensive Annual survey Sector Meetings MP BOD meetings

Multiple channels and customer segmentation will provide the feedback we need to improve!



Feedback Process





Next Steps...

Customer Service training for ALL NYISO employees



Negotiation training for all CSD staff



Issue RFP and select new survey vendor



Re-org of CRD and CSD



Revamp and streamline current survey for 2012



Refine scope with NYISO staff



Include NYISO Audit Department

- Obtain MP feedback on weighting decisions
- Obtain MP feedback on Annual Survey timing
- Develop, test, and implement new feedback process by January 2013

Plug the dam...while developing the future



Timeline

Issue RFP and select new survey vendor 2012
Customer
Satisfaction
Survey
(CSS)
developed &
administered

2012 CSS results reported to NYISO Sr. Staff & MPs

April 2012

2012 Q2-Q3 2012 Q4 2013 Q1-Q2 2013 Q2-Q3 2014 Q1-Q2 2014 Q3-Q4

April 2015

New feedback process is developed, refined, and presented to CEO, SR Management, BOD and MPs.

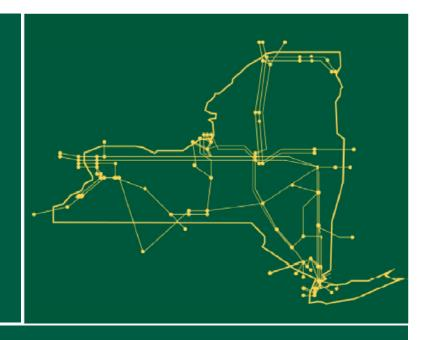
Production and testing of new feedback process.

New feedback process goes live 2014
Customer
Satisfaction
Survey
(CSS)
administered

Go live in 2013 with an ISO/RTO leading program



The New York Independent System Operator (NYISO) is a not-for-profit corporation responsible for operating the state's bulk electricity grid, administering New York's competitive wholesale electricity markets, conducting comprehensive long-term planning for the state's electric power system, and advancing the technological infrastructure of the electric system serving the Empire State.



www.nyiso.com