

# Monthly Report April 2007

Rana Mukerji

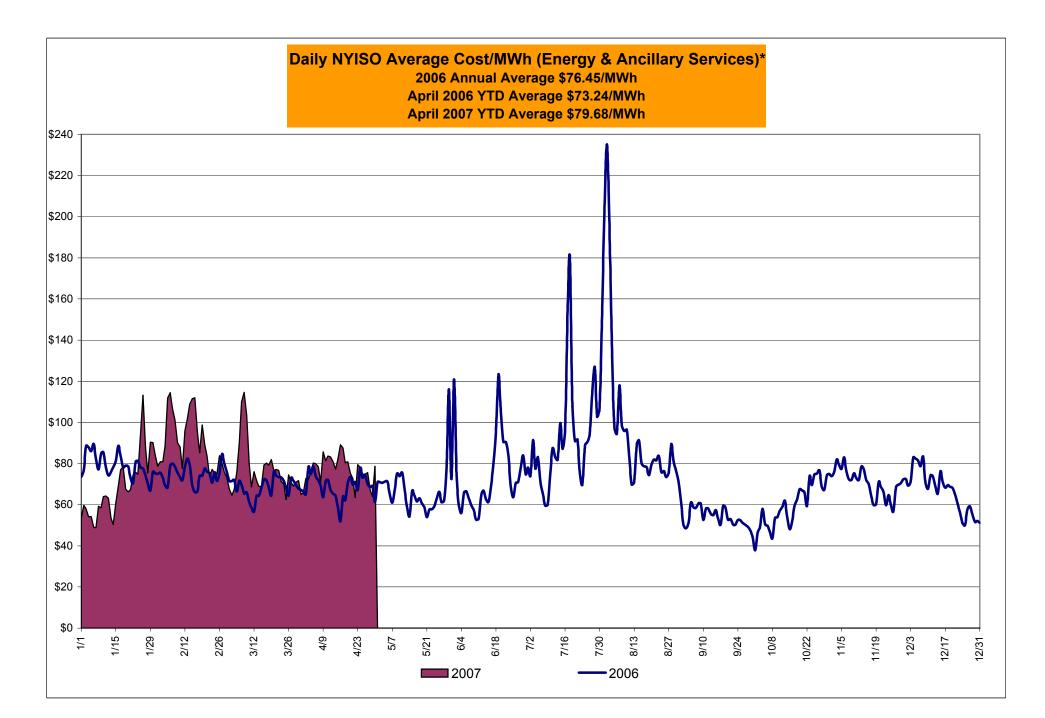
### TABLE OF CONTENTS

1.	Market Operation's Report
2.	Daily Loads
3.	Budget Summary
4.	Project Status Report
5.	Regulatory Filings



# Market Performance Highlights for April 2007

- LBMP for April is \$73.14/MWh, down from \$75.09/MWh in March 2007.
  - Average monthly cost is \$77.52/MWh, slightly down from \$77.85/MWh in March 2007.
  - Day Ahead and Real Time LBMPs have decreased slightly from March 2007.
- Average daily sendout is 414GWh/day in April, down from 438GWh/day in March 2007 and up from 395GWh/day in April 2006.
- Fuel prices are up this month. Natural gas and No. 6 oil are up slightly.
  - Kerosene is \$15.18/mmBTU, up from \$13.90/mmBTU in March.
  - No. 2 Fuel Oil is \$13.29/mmBTU, up from \$12.39/mmBTU in March.
  - No. 6 Fuel Oil is \$8.55/mmBTU, up from \$8.28/mmBTU in March.
  - Natural Gas is \$8.52/mmBTU, up from \$8.44/mmBTU in March.
- Uplift is higher this month relative to March 2007.
  - Uplift (not including NYISO cost of operations) is \$2.14/MWh, up from \$0.29/MWh in March 2007.
  - Total uplift (Schedule 1 components including NYISO Cost of Operations) increased from \$13.5 million in March 2007 to \$37.1 million in April 2007.



4-A

Market Monitoring

Prepared: 5/7/2007 10:30

<sup>\*</sup> Excludes ICAP payments.

# NYISO Average Cost/MWh (Energy and Ancillary Services) \* from the LBMP Customer point of view

LBMP NTAC Reserve Regulation NYISO Cost of Operations Uplift Voltage Support and Black Start	January 67.23 0.46 0.43 0.46 0.66 1.00 0.34	89.14 0.56 0.23 0.47 0.66 0.88 0.34	March 75.09 0.57 0.34 0.55 0.66 0.29 0.34	April 73.14 0.53 0.36 0.35 0.66 2.14 0.34	<u>May</u>	<u>June</u>	<u>July</u>	<u>August</u>	September	October	November	<u>December</u>
Avg Monthly Cost	70.57	92.29	77.85	77.52								
Avg YTD Cost	70.57	81.65	80.36	79.68								
2006	<u>January</u>	February	March	<u>April</u>	<u>May</u>	<u>June</u>	<u>July</u>	August	<u>September</u>	October	November	December
LBMP	77.13	71.86	66.52	66.24	65.54	71.94	93.41	101.33	51.89	57.60	68.44	63.97
NTAC	0.46	0.90	0.43	0.54	0.64	0.69	0.47	0.39	0.33	0.38	0.42	0.48
Reserve	0.35	0.30	0.29	0.35	0.16	0.22	0.30	0.13	0.29	0.29	0.46	0.43
Regulation NYISO Cost of Operations	0.56 0.64	0.68 0.64	0.69 0.64	0.47 0.64	0.42 0.64	0.39 0.64	0.30 0.64	0.28 0.64	0.41 0.64	0.43 0.64	0.49 0.64	0.52 0.64
Uplift	(0.06)	0.04	0.04	0.63	0.04	2.63	2.42	2.28	0.46	0.68	0.04	1.12
Voltage Support and Black Start	0.36	0.36	0.36	0.36	0.36	0.36	0.36	0.36	0.36	0.36	0.36	0.36
Avg Monthly Cost	79.46	75.11	69.03	69.24	67.88	76.87	97.90	105.42	54.38	60.38	71.11	67.52
Avg YTD Cost	79.46	77.40	74.49	73.24	72.19	73.07	77.90	82.11	79.45	77.72	77.21	76.45

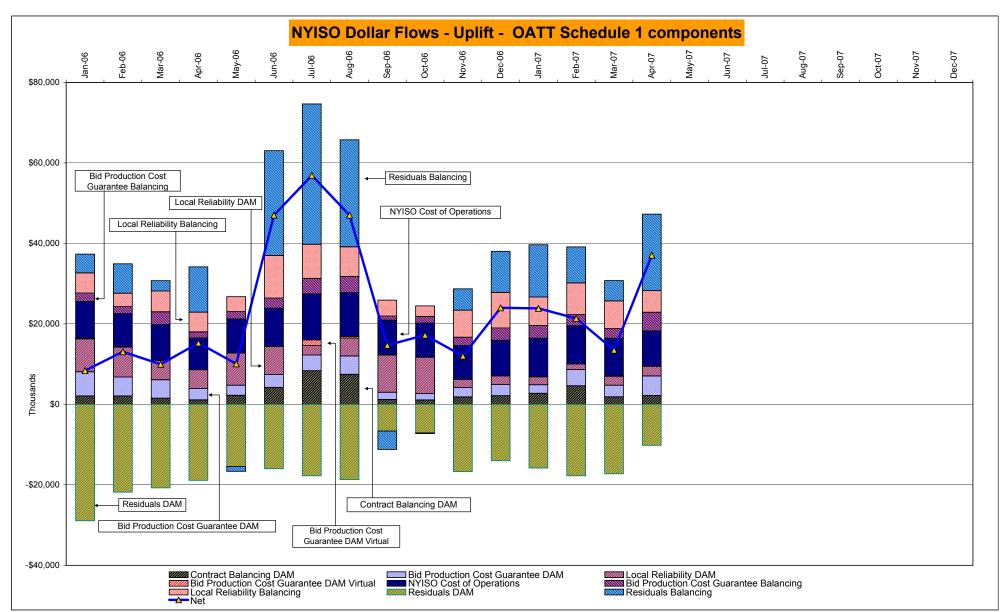
4-B

These numbers reflect the rebilling of prior periods.

Market Monitoring Prepared: 5/7/2007 10:30

/2007 10:30

<sup>\*</sup> Excludes ICAP payments.



DAM Contract Balancing amounts are for payments made to generating units to make them whole for being dispatched below their Day-Ahead schedule, as a result of out-of-merit dispatches.

DAM Bid Production Cost Guarantees for Virtual Transactions are included in the chart and are shown from the inception of Virtual Transactions. These values are small and cannot be identified on the chart.

DAM residuals are revenue charged or returned to customers due to the under or over collection of funds.

#### **NYISO Markets Transactions**

2007	January	February	March	April	May	June	July	August	September	October	November	December
Day Ahead Market MWh	14,164,585	13,771,553	13.677.039	12,880,994								
DAM LSE Internal LBMP Energy Sales	45%	44%	48%	46%								
DAM External TC LBMP Energy Sales	4%	7%	4%	6%								
DAM Bilateral - Internal Bilaterals	47%	45%	44%	44%								
DAM Bilateral - Importl/Non-LBMP Market Bilaterals	2%	2%	2%	2%								
DAM Bilateral - Export/Non-LBMP Market Bilaterals	1%	1%	1%	1%								
DAM Bilateral - Wheel Through Bilaterals	1%	1%	1%	1%								
Balancing Energy Market MWh	436,345	630,212	626.488	471,340								
Balancing Energy LSE Internal LBMP Energy Sales	51%	49%	43%	33%								
Balancing Energy External TC LBMP Energy Sales	56%	59%	58%	68%								
Balancing Energy Bilateral - Internal Bilaterals	-1%	-4%	1%	0%								
· · · · · · · · · · · · · · · · · · ·	-1%	- <del>4</del> %	0%	0%								
Balancing Energy Bilateral - Import/Non-LBMP Market Bilaterals	0%	0%	0%	0%								
Balancing Energy Bilateral - Export/Non-LBMP Market Bilaterals	-7%	-4%	-2%	-1%								
Balancing Energy Bilateral - Wheel Through Bilaterals	-1%	-4%	-2%	-1%								
Transactions Summary	= 40/	= 40/	<b>=</b> 40/	= 40/								
LBMP	51%	54%	54%	54%								
Internal Bilaterals	45%	42%	42%	42%								
Import Bilaterals	2%	2%	2%	2%								
Export Bilaterals	1%	1%	1%	1%								
Wheels Through	1%	1%	1%	1%								
Market Share of Total Load												
Day Ahead Market	97.0%	95.6%	95.6%	96.5%								
Balancing Energy +	3.0%	4.4%	4.4%	3.5%								
Total MWH	14,600,930	14,401,765	14,303,527	13,352,334								
Average Daily Energy Sendout/Month GWh	449	471	438	414								
••••												
2006	January	February	March	<u>April</u>	May	<u>June</u>	July	August		October	November	December
Day Ahead Market MWh	13,877,416	12,532,754	13,392,627	11,860,369	12,637,299	14,251,897	17,302,066	16,604,505	13,110,510	12,648,358	12,827,462	13,423,412
Day Ahead Market MWh  DAM LSE Internal LBMP Energy Sales	13,877,416 46%	12,532,754 47%	13,392,627 48%	11,860,369 50%	12,637,299 46%	14,251,897 48%	17,302,066 51%	16,604,505 50%	13,110,510 46%	12,648,358 47%	12,827,462 44%	13,423,412 47%
Day Ahead Market MWh  DAM LSE Internal LBMP Energy Sales  DAM External TC LBMP Energy Sales	13,877,416 46% 4%	12,532,754 47% 3%	13,392,627 48% 2%	11,860,369 50% 2%	12,637,299 46% 3%	14,251,897 48% 3%	17,302,066 51% 5%	16,604,505 50% 5%	13,110,510 46% 3%	12,648,358 47% 3%	12,827,462 44% 4%	13,423,412 47% 2%
Day Ahead Market MWh  DAM LSE Internal LBMP Energy Sales  DAM External TC LBMP Energy Sales  DAM Bilateral - Internal Bilaterals	13,877,416 46% 4% 47%	12,532,754 47% 3% 47%	13,392,627 48% 2% 45%	11,860,369 50% 2% 45%	12,637,299 46% 3% 47%	14,251,897 48% 3% 45%	17,302,066 51% 5% 41%	16,604,505 50% 5% 42%	13,110,510 46% 3% 48%	12,648,358 47%	12,827,462 44% 4% 49%	13,423,412 47% 2% 47%
Day Ahead Market MWh  DAM LSE Internal LBMP Energy Sales  DAM External TC LBMP Energy Sales  DAM Bilateral - Internal Bilaterals  DAM Bilateral - Importl/Non-LBMP Market Bilaterals	13,877,416 46% 4% 47% 2%	12,532,754 47% 3% 47% 2%	13,392,627 48% 2% 45% 2%	11,860,369 50% 2% 45% 2%	12,637,299 46% 3% 47% 2%	14,251,897 48% 3% 45% 2%	17,302,066 51% 5% 41% 1%	16,604,505 50% 5% 42% 2%	13,110,510 46% 3% 48% 2%	12,648,358 47% 3% 47% 2%	12,827,462 44% 4% 49% 2%	13,423,412 47% 2% 47% 27%
Day Ahead Market MWh  DAM LSE Internal LBMP Energy Sales  DAM External TC LBMP Energy Sales  DAM Bilateral - Internal Bilaterals  DAM Bilateral - Importl/Non-LBMP Market Bilaterals  DAM Bilateral - Export/Non-LBMP Market Bilaterals	13,877,416 46% 4% 47% 2% 1%	12,532,754 47% 3% 47% 2% 1%	13,392,627 48% 2% 45% 2% 2%	11,860,369 50% 2% 45% 2% 1%	12,637,299 46% 3% 47% 2% 1%	14,251,897 48% 3% 45% 2% 1%	17,302,066 51% 5% 41% 1% 2%	16,604,505 50% 5% 42% 2% 1%	13,110,510 46% 3% 48% 2% 1%	12,648,358 47% 3% 47% 2% 1%	12,827,462 44% 4% 49% 2% 1%	13,423,412 47% 2% 47% 2% 1%
Day Ahead Market MWh  DAM LSE Internal LBMP Energy Sales  DAM External TC LBMP Energy Sales  DAM Bilateral - Internal Bilaterals  DAM Bilateral - Importl/Non-LBMP Market Bilaterals	13,877,416 46% 4% 47% 2%	12,532,754 47% 3% 47% 2%	13,392,627 48% 2% 45% 2%	11,860,369 50% 2% 45% 2%	12,637,299 46% 3% 47% 2%	14,251,897 48% 3% 45% 2%	17,302,066 51% 5% 41% 1%	16,604,505 50% 5% 42% 2%	13,110,510 46% 3% 48% 2%	12,648,358 47% 3% 47% 2%	12,827,462 44% 4% 49% 2%	13,423,412 47% 2% 47% 27%
Day Ahead Market MWh  DAM LSE Internal LBMP Energy Sales  DAM External TC LBMP Energy Sales  DAM Bilateral - Internal Bilaterals  DAM Bilateral - Importl/Non-LBMP Market Bilaterals  DAM Bilateral - Export/Non-LBMP Market Bilaterals	13,877,416 46% 4% 47% 2% 1%	12,532,754 47% 3% 47% 2% 1%	13,392,627 48% 2% 45% 2% 2%	11,860,369 50% 2% 45% 2% 1%	12,637,299 46% 3% 47% 2% 1%	14,251,897 48% 3% 45% 2% 1%	17,302,066 51% 5% 41% 1% 2%	16,604,505 50% 5% 42% 2% 1%	13,110,510 46% 3% 48% 2% 1%	12,648,358 47% 3% 47% 2% 1%	12,827,462 44% 4% 49% 2% 1%	13,423,412 47% 2% 47% 2% 1%
Day Ahead Market MWh  DAM LSE Internal LBMP Energy Sales  DAM External TC LBMP Energy Sales  DAM Bilateral - Internal Bilaterals  DAM Bilateral - Importl/Non-LBMP Market Bilaterals  DAM Bilateral - Export/Non-LBMP Market Bilaterals  DAM Bilateral - Wheel Through Bilaterals	13,877,416 46% 4% 47% 2% 1% 0%	12,532,754 47% 3% 47% 2% 1% 0%	13,392,627 48% 2% 45% 2% 2% 0%	11,860,369 50% 2% 45% 2% 1% 0%	12,637,299 46% 3% 47% 2% 1% 0%	14,251,897 48% 3% 45% 2% 1% 0%	17,302,066 51% 5% 41% 1% 2% 0%	16,604,505 50% 5% 42% 2% 1% 0%	13,110,510 46% 3% 48% 2% 1% 0%	12,648,358 47% 3% 47% 2% 1% 0%	12,827,462 44% 4% 49% 2% 1% 0%	13,423,412 47% 2% 47% 2% 1% 0%
Day Ahead Market MWh  DAM LSE Internal LBMP Energy Sales  DAM External TC LBMP Energy Sales  DAM Bilateral - Internal Bilaterals  DAM Bilateral - Importl/Non-LBMP Market Bilaterals  DAM Bilateral - Export/Non-LBMP Market Bilaterals  DAM Bilateral - Wheel Through Bilaterals  Balancing Energy Market MWh	13,877,416 46% 47% 27% 17% 09%	12,532,754 47% 3% 47% 2% 1% 0% 312,712	13,392,627 48% 2% 45% 2% 2% 0% 555,364	11,860,369 50% 2% 45% 2% 1% 0%	12,637,299 46% 3% 47% 2% 1% 0% 486,039	14,251,897 48% 3% 45% 2% 1% 0% 559,821	17,302,066 51% 5% 41% 1% 2% 0%	16,604,505 50% 5% 42% 2% 1% 0% 339,367	13,110,510 46% 3% 48% 2% 1% 0% 233,201	12,648,358 47% 3% 47% 2% 1% 0% 512,098	12,827,462 44% 49% 29% 1% 0% 169,737	13,423,412 47% 2% 47% 2% 1% 0% 374,567
Day Ahead Market MWh  DAM LSE Internal LBMP Energy Sales DAM External TC LBMP Energy Sales DAM Bilateral - Internal Bilaterals DAM Bilateral - Importl/Non-LBMP Market Bilaterals DAM Bilateral - Export/Non-LBMP Market Bilaterals DAM Bilateral - Wheel Through Bilaterals  Balancing Energy Market MWh  Balancing Energy LSE Internal LBMP Energy Sales	13,877,416 46% 47% 27% 17% 00% 299,347 2%	12,532,754 47% 3% 47% 2% 1% 0% 312,712 20%	13,392,627 48% 2% 45% 2% 2% 0% 555,364 31%	11,860,369 50% 2% 45% 2% 1% 0% 396,752 26%	12,637,299 46% 3% 47% 2% 1% 0% 486,039 45%	14,251,897 48% 3% 45% 2% 1% 0% 559,821 32%	17,302,066 51% 5% 41% 1% 2% 0% 471,866 49%	16,604,505 50% 5% 42% 2% 1% 0% 339,367 38%	13,110,510 46% 3% 48% 2% 1% 0% 233,201 -16%	12,648,358 47% 3% 47% 2% 1% 0% 512,098 51%	12,827,462 44% 49% 29% 11% 09% 169,737 -45%	13,423,412 47% 2% 47% 2% 1% 0% 374,567 35%
Day Ahead Market MWh  DAM LSE Internal LBMP Energy Sales DAM External TC LBMP Energy Sales DAM Bilateral - Internal Bilaterals DAM Bilateral - Importl/Non-LBMP Market Bilaterals DAM Bilateral - Export/Non-LBMP Market Bilaterals DAM Bilateral - Wheel Through Bilaterals  Balancing Energy Market MWh  Balancing Energy LSE Internal LBMP Energy Sales Balancing Energy External TC LBMP Energy Sales	13,877,416 46% 47% 27% 17% 00% 299,347 28 87%	12,532,754 47% 3% 47% 2% 1% 0% 312,712 20% 76%	13,392,627 48% 2% 45% 2% 0% 555,364 31% 66%	11,860,369 50% 2% 45% 2% 1% 0% 396,752 26% 68%	12,637,299 46% 3% 47% 2% 1% 0% 486,039 45% 48%	14,251,897 48% 3% 45% 2% 1% 0% 559,821 32% 60%	17,302,066 51% 5% 41% 1% 2% 0% 471,866 49% 62%	16,604,505 50% 5% 42% 2% 1% 0% 339,367 38% 63%	13,110,510 46% 3% 48% 2% 1% 0% 233,201 -16% 89%	12,648,358 47% 3% 47% 2% 1% 0% 512,098 51% 45%	12,827,462 44% 49% 29% 10% 169,737 -45% 132%	13,423,412 47% 2% 47% 2% 1% 0% 374,567 35% 61%
Day Ahead Market MWh  DAM LSE Internal LBMP Energy Sales DAM External TC LBMP Energy Sales DAM Bilateral - Internal Bilaterals DAM Bilateral - Importl/Non-LBMP Market Bilaterals DAM Bilateral - Export/Non-LBMP Market Bilaterals DAM Bilateral - Wheel Through Bilaterals  Balancing Energy Market MWh  Balancing Energy LSE Internal LBMP Energy Sales Balancing Energy External TC LBMP Energy Sales Balancing Energy Bilateral - Internal Bilaterals	13,877,416 46% 47% 22% 11% 00% 299,347 2% 87% 5%	12,532,754 47% 3% 47% 2% 1% 0% 312,712 20% 76% 2%	13,392,627 48% 2% 45% 2% 0% 555,364 31% 66% 2%	11,860,369 50% 2% 45% 2% 1% 0% 396,752 26% 68% 2%	12,637,299 46% 3% 47% 2% 1% 0% 486,039 45% 48% 2%	14,251,897 48% 3% 45% 2% 1% 0% 559,821 32% 60% 5%	17,302,066 51% 5% 41% 1% 2% 0% 471,866 49% 62% 1%	16,604,505 50% 5% 42% 2% 1% 0% 339,367 38% 63% 2%	13,110,510 46% 3% 48% 2% 1% 0% 233,201 -16% 89% -1%	12,648,358 47% 3% 47% 2% 1% 0% 512,098 51% 45% 1%	12,827,462 44% 49% 29% 10% 169,737 -45% 132% 13%	13,423,412 47% 2% 47% 2% 1% 0% 374,567 35% 61% 4%
Day Ahead Market MWh  DAM LSE Internal LBMP Energy Sales DAM External TC LBMP Energy Sales DAM Bilateral - Internal Bilaterals DAM Bilateral - Importl/Non-LBMP Market Bilaterals DAM Bilateral - Export/Non-LBMP Market Bilaterals DAM Bilateral - Wheel Through Bilaterals  Balancing Energy Market MWh  Balancing Energy LSE Internal LBMP Energy Sales Balancing Energy Bilateral - Internal Bilaterals Balancing Energy Bilateral - Internal Bilaterals Balancing Energy Bilateral - Importl/Non-LBMP Market Bilaterals	13,877,416 46% 47% 2% 1% 0% 299,347 2% 87% 5% 2%	12,532,754 47% 3% 47% 2% 1% 0% 312,712 20% 76% 2% 1%	13,392,627 48% 2% 45% 2% 0% 555,364 31% 66% 2% 0%	11,860,369 50% 2% 45% 2% 1% 0% 396,752 26% 68% 2% 0%	12,637,299 46% 3% 47% 2% 1% 0% 486,039 45% 48% 2% 3%	14,251,897 48% 3% 45% 2% 1% 0% 559,821 32% 60% 5% 0%	17,302,066 51% 5% 41% 1% 2% 0% 471,866 49% 62% 1% 0%	16,604,505 50% 55% 42% 2% 1% 0% 339,367 38% 63% 2% 0%	13,110,510 46% 3% 48% 2% 1% 0% 233,201 -16% 89% -1% 3%	12,648,358 47% 3% 47% 2% 1% 0% 512,098 51% 45% 1% 0%	12,827,462 44% 49% 2% 1% 0% 169,737 -45% 132% 13%	13,423,412 47% 2% 47% 2% 1% 0% 374,567 35% 61% 4% 0%
Day Ahead Market MWh  DAM LSE Internal LBMP Energy Sales DAM External TC LBMP Energy Sales DAM Bilateral - Internal Bilaterals DAM Bilateral - Importi/Non-LBMP Market Bilaterals DAM Bilateral - Export/Non-LBMP Market Bilaterals DAM Bilateral - Wheel Through Bilaterals  Balancing Energy Market MWh  Balancing Energy LSE Internal LBMP Energy Sales Balancing Energy External TC LBMP Energy Sales Balancing Energy Bilateral - Internal Bilaterals Balancing Energy Bilateral - Importi/Non-LBMP Market Bilaterals Balancing Energy Bilateral - Export/Non-LBMP Market Bilaterals	13,877,416 46% 47% 27% 17% 299,347 299,347 2% 87% 55% 2% 1%	12,532,754 47% 3% 47% 2% 1% 0% 312,712 20% 76% 2% 1% 1%	13,392,627 48% 2% 45% 2% 0% 555,364 31% 66% 6% 0% 1%	11,860,369 50% 2% 45% 2% 1% 0% 396,752 26% 68% 2% 0% 1%	12,637,299 46% 3% 47% 2% 1% 0% 486,039 45% 48% 2% 3% 0%	14,251,897 48% 3% 45% 2% 1% 0% 559,821 32% 60% 5% 0% 0%	17,302,066 51% 5% 41% 1% 2% 0% 471,866 49% 62% 1% 0% -12%	16,604,505 50% 5% 42% 2% 1% 0% 339,367 38% 63% 2% 0% 1%	13,110,510 46% 3% 48% 2% 1% 0% 233,201 -16% 89% -1% 3% 1%	12,648,358 47% 3% 47% 2% 1% 0% 512,098 51% 45% 1% 0% 1%	12,827,462 44% 49% 2% 1% 0% 169,737 -45% 132% 0% 0%	374,567 35% 61% 47% 2% 47% 2% 1% 0% 374,567 35% 61% 4% 0% 1%
Day Ahead Market MWh  DAM LSE Internal LBMP Energy Sales DAM External TC LBMP Energy Sales DAM Bilateral - Internal Bilaterals DAM Bilateral - Importi/Non-LBMP Market Bilaterals DAM Bilateral - Export/Non-LBMP Market Bilaterals DAM Bilateral - Wheel Through Bilaterals  Balancing Energy Market MWh  Balancing Energy LSE Internal LBMP Energy Sales Balancing Energy External TC LBMP Energy Sales Balancing Energy Bilateral - Internal Bilaterals Balancing Energy Bilateral - Importi/Non-LBMP Market Bilaterals Balancing Energy Bilateral - Export/Non-LBMP Market Bilaterals Balancing Energy Bilateral - Export/Non-LBMP Market Bilaterals Balancing Energy Bilateral - Wheel Through Bilaterals	13,877,416 46% 47% 27% 17% 299,347 299,347 2% 87% 55% 2% 1%	12,532,754 47% 3% 47% 2% 1% 0% 312,712 20% 76% 2% 1% 1%	13,392,627 48% 2% 45% 2% 0% 555,364 31% 66% 6% 0% 1%	11,860,369 50% 2% 45% 2% 1% 0% 396,752 26% 68% 2% 0% 1%	12,637,299 46% 3% 47% 2% 1% 0% 486,039 45% 48% 2% 3% 0%	14,251,897 48% 3% 45% 2% 1% 0% 559,821 32% 60% 5% 0% 0%	17,302,066 51% 5% 41% 1% 2% 0% 471,866 49% 62% 1% 0% -12%	16,604,505 50% 5% 42% 2% 1% 0% 339,367 38% 63% 2% 0% 1%	13,110,510 46% 3% 48% 2% 1% 0% 233,201 -16% 89% -1% 3% 1%	12,648,358 47% 3% 47% 2% 1% 0% 512,098 51% 45% 1% 0% 1%	12,827,462 44% 49% 2% 1% 0% 169,737 -45% 132% 0% 0%	374,567 35% 61% 47% 2% 47% 2% 1% 0% 374,567 35% 61% 4% 0% 1%
Day Ahead Market MWh  DAM LSE Internal LBMP Energy Sales DAM External TC LBMP Energy Sales DAM Bilateral - Internal Bilaterals DAM Bilateral - Importl/Non-LBMP Market Bilaterals DAM Bilateral - Export/Non-LBMP Market Bilaterals DAM Bilateral - Export/Non-LBMP Market Bilaterals DAM Bilateral - Wheel Through Bilaterals  Balancing Energy Market MWh  Balancing Energy LSE Internal LBMP Energy Sales Balancing Energy External TC LBMP Energy Sales Balancing Energy Bilateral - Internal Bilaterals Balancing Energy Bilateral - Importl/Non-LBMP Market Bilaterals Balancing Energy Bilateral - Export/Non-LBMP Market Bilaterals Balancing Energy Bilateral - Wheel Through Bilaterals	13,877,416 46% 47% 2% 1% 0% 299,347 2% 87% 5% 2% 1% 4%	12,532,754 47% 3% 47% 2% 1% 0% 312,712 20% 76% 2% 1% 1% 1%	13,392,627 48% 2% 45% 2% 0% 555,364 31% 66% 0% 1% 0%	11,860,369 50% 2% 45% 2% 1% 0% 396,752 26% 68% 2% 0% 1% 3%	12,637,299 46% 3% 47% 2% 1% 0% 486,039 45% 48% 2% 3% 0% 2%	14,251,897 48% 3% 45% 2% 1% 0% 559,821 32% 60% 60% 60% 0% 3%	17,302,066 51% 5% 41% 1% 2% 0% 471,866 49% 62% 1% 0% -12% 0%	16,604,505 50% 5% 42% 2% 1% 0% 339,367 38% 63% 63% 0% 1% -3%	13,110,510 46% 3% 48% 2% 1% 0% 233,201 -16% 89% -1% 3% 1% 24%	12,648,358 47% 3% 47% 2% 1% 0% 512,098 51% 45% 1% 0% 1% 2%	12,827,462 44% 49% 2% 1% 0% 169,737 -45% 132% 13% 0% 1,% -1%	374,567 35% 61% 47% 2% 47% 2% 1% 0% 374,567 35% 61% 4% 0% 1% -1%
Day Ahead Market MWh  DAM LSE Internal LBMP Energy Sales DAM External TC LBMP Energy Sales DAM Bilateral - Internal Bilaterals DAM Bilateral - Importi/Non-LBMP Market Bilaterals DAM Bilateral - Export/Non-LBMP Market Bilaterals DAM Bilateral - Export/Non-LBMP Market Bilaterals DAM Bilateral - Wheel Through Bilaterals  Balancing Energy Market MWh  Balancing Energy LSE Internal LBMP Energy Sales Balancing Energy External TC LBMP Energy Sales Balancing Energy Bilateral - Internal Bilaterals Balancing Energy Bilateral - Importi/Non-LBMP Market Bilaterals Balancing Energy Bilateral - Export/Non-LBMP Market Bilaterals Balancing Energy Bilateral - Wheel Through Bilaterals  Transactions Summary LBMP	13,877,416 46% 47% 2% 1% 0% 299,347 2% 87% 5% 2% 1% 4%	12,532,754 47% 3% 47% 2% 1% 0% 312,712 20% 76% 2% 1% 1% 1% 1%	13,392,627 48% 2% 45% 2% 2% 0% 555,364 31% 66% 0% 1% 0%	11,860,369 50% 2% 45% 2% 1% 0% 396,752 26% 68% 2% 0% 1% 3%	12,637,299 46% 3% 47% 2% 1% 0% 486,039 45% 48% 2% 3% 0% 2% 51%	14,251,897 48% 3% 45% 2% 1% 0% 559,821 32% 60% 5% 0% 0% 3%	17,302,066 51% 5% 41% 1% 2% 0% 471,866 49% 62% 1% 0% -12% 0%	16,604,505 50% 5% 42% 2% 1% 0% 339,367 38% 63% 63% 0% 1% -3%	13,110,510 46% 3% 48% 2% 1% 0% 233,201 -16% 89% -1% 3% 1% 24%	12,648,358 47% 3% 47% 2% 1% 0% 512,098 51% 45% 1% 0% 1% 2%	12,827,462 44% 49% 2% 1% 0% 169,737 -45% 132% 13% 0% -1% 48%	13,423,412 47% 2% 47% 2% 1% 0% 374,567 35% 61% 4% 0% 1% -1%
Day Ahead Market MWh  DAM LSE Internal LBMP Energy Sales DAM External TC LBMP Energy Sales DAM Bilateral - Internal Bilaterals DAM Bilateral - Importl/Non-LBMP Market Bilaterals DAM Bilateral - Export/Non-LBMP Market Bilaterals DAM Bilateral - Export/Non-LBMP Market Bilaterals DAM Bilateral - Wheel Through Bilaterals  Balancing Energy Market MWh  Balancing Energy LSE Internal LBMP Energy Sales Balancing Energy External TC LBMP Energy Sales Balancing Energy Bilateral - Internal Bilaterals Balancing Energy Bilateral - Importl/Non-LBMP Market Bilaterals Balancing Energy Bilateral - Export/Non-LBMP Market Bilaterals Balancing Energy Bilateral - Wheel Through Bilaterals  Transactions Summary LBMP Internal Bilaterals	13,877,416 46% 47% 2% 1% 0% 299,347 2% 87% 5% 2% 1% 4% 51% 46%	12,532,754 47% 3% 47% 2% 1% 0% 312,712 20% 76% 2% 1% 1% 1% 1%	13,392,627 48% 2% 45% 2% 0% 555,364 31% 66% 2% 0% 1% 0%	11,860,369 50% 2% 45% 2% 1% 0% 396,752 26% 68% 2% 0% 1% 3%	12,637,299 46% 3% 47% 2% 1% 0% 486,039 45% 48% 2% 3% 0% 2% 51% 45%	14,251,897 48% 3% 45% 2% 1% 0% 559,821 32% 60% 5% 0% 0% 3% 44%	17,302,066 51% 5% 41% 1% 2% 0% 471,866 49% 62% 1% 0% -12% 0% 57% 40%	16,604,505 50% 50% 42% 2% 1% 0% 339,367 38% 63% 2% 0% 1% -3%	13,110,510 46% 3% 48% 2% 1% 0% 233,201 -16% 89% -1% 3% 1% 24% 49% 47%	12,648,358 47% 3% 47% 2% 1% 0% 512,098 51% 45% 0% 1% 2% 2%	12,827,462 44% 49% 2% 1% 0% 169,737 -45% 132% 0% 1% -1% 48% 48%	13,423,412 47% 2% 47% 2% 1% 0% 374,567 35% 61% 4% 0% 1% -1% 50% 46%
Day Ahead Market MWh  DAM LSE Internal LBMP Energy Sales DAM External TC LBMP Energy Sales DAM Bilateral - Internal Bilaterals DAM Bilateral - Importl/Non-LBMP Market Bilaterals DAM Bilateral - Export/Non-LBMP Market Bilaterals DAM Bilateral - Wheel Through Bilaterals  Balancing Energy Market MWh  Balancing Energy LSE Internal LBMP Energy Sales Balancing Energy External TC LBMP Energy Sales Balancing Energy Bilateral - Internal Bilaterals Balancing Energy Bilateral - Importl/Non-LBMP Market Bilaterals Balancing Energy Bilateral - Export/Non-LBMP Market Bilaterals Balancing Energy Bilateral - Wheel Through Bilaterals  Transactions Summary LBMP Internal Bilaterals Import Bilaterals Export Bilaterals	13,877,416 46% 47% 2% 1% 0% 299,347 2% 87% 5% 2% 4% 51% 46% 2%	12,532,754 47% 3% 47% 2% 1% 0% 312,712 20% 76% 2% 1% 1% 1% 50% 46% 2% 14%	13,392,627 48% 2% 45% 2% 0% 555,364 31% 66% 0% 1% 0% 52% 43% 2%	11,860,369 50% 2% 45% 2% 1% 0% 396,752 26% 68% 2% 0% 1% 3% 53% 43% 2% 1%	12,637,299 46% 3% 47% 2% 1% 0% 486,039 45% 48% 2% 3% 0% 2% 51% 45% 2%	14,251,897 48% 3% 45% 2% 1% 0% 559,821 32% 60% 5% 0% 3% 44% 2% 1%	17,302,066 51% 5% 41% 1% 2% 0% 471,866 49% 62% 1% 0% -12% 0% 57% 40% 1%	16,604,505 50% 50% 42% 2% 1% 0% 339,367 38% 63% 2% 0% 1% -3% 56% 42% 1%	13,110,510 46% 3% 48% 2% 1% 0% 233,201 -16% 89% -1% 3% 1% 24% 49% 47% 2%	12,648,358 47% 3% 47% 2% 1% 0% 512,098 51% 45% 0% 1% 2% 52% 45% 2%	12,827,462 44% 49% 2% 1% 0% 169,737 -45% 132% 0% 1% -1% 48% 48% 48% 2%	13,423,412 47% 2% 47% 2% 1% 0% 374,567 35% 61% 4% 0% -1% 50% 46% 2% 1%
Day Ahead Market MWh  DAM LSE Internal LBMP Energy Sales DAM External TC LBMP Energy Sales DAM Bilateral - Internal Bilaterals DAM Bilateral - Importl/Non-LBMP Market Bilaterals DAM Bilateral - Export/Non-LBMP Market Bilaterals DAM Bilateral - Wheel Through Bilaterals  Balancing Energy Market MWh  Balancing Energy LSE Internal LBMP Energy Sales Balancing Energy External TC LBMP Energy Sales Balancing Energy Bilateral - Internal Bilaterals Balancing Energy Bilateral - Importl/Non-LBMP Market Bilaterals Balancing Energy Bilateral - Export/Non-LBMP Market Bilaterals Balancing Energy Bilateral - Wheel Through Bilaterals  Transactions Summary LBMP Internal Bilaterals Import Bilaterals Export Bilaterals Export Bilaterals Export Bilaterals	13,877,416 46% 47% 2% 1% 0% 299,347 2% 87% 5% 2% 1% 46% 46% 2% 1%	12,532,754 47% 3% 47% 2% 1% 0% 312,712 20% 76% 2% 1% 1% 1% 1% 1%	13,392,627 48% 2% 45% 2% 0% 555,364 31% 66% 0% 1% 0% 43% 2% 43% 2% 2%	11,860,369 50% 2% 45% 2% 1% 0% 396,752 26% 68% 2% 0% 1% 3% 53% 43% 2%	12,637,299 46% 3% 47% 2% 1% 0% 486,039 45% 48% 2% 0% 2% 51% 45% 2% 1%	14,251,897 48% 3% 45% 2% 1% 0% 559,821 32% 60% 5% 0% 0% 3% 44% 2%	17,302,066 51% 5% 41% 1% 2% 0% 471,866 49% 62% 1% 0% -12% 0% 17% 40% 18% 18%	16,604,505 50% 5% 42% 2% 1% 0% 339,367 38% 63% 2% 0% 1% -3% 42% 1% 1%	13,110,510 46% 3% 48% 2% 1% 0% 233,201 -16% 89% -1% 3% 24% 49% 47% 2% 1%	12,648,358 47% 3% 47% 2% 1% 0% 512,098 51% 45% 1% 0% 2% 45% 2% 45% 2% 1%	12,827,462 44% 49% 2% 1% 0% 169,737 -45% 132% 13% 0% -1% 48% 48% 48% 2% 1%	13,423,412 47% 2% 47% 2% 1% 0% 374,567 35% 61% 4% 0% -1% 50% 46% 2%
Day Ahead Market MWh  DAM LSE Internal LBMP Energy Sales  DAM External TC LBMP Energy Sales  DAM Bilateral - Internal Bilaterals  DAM Bilateral - Importl/Non-LBMP Market Bilaterals  DAM Bilateral - Export/Non-LBMP Market Bilaterals  DAM Bilateral - Wheel Through Bilaterals  Balancing Energy Market MWh  Balancing Energy LSE Internal LBMP Energy Sales  Balancing Energy External TC LBMP Energy Sales  Balancing Energy Bilateral - Internal Bilaterals  Balancing Energy Bilateral - Importl/Non-LBMP Market Bilaterals  Balancing Energy Bilateral - Export/Non-LBMP Market Bilaterals  Balancing Energy Bilateral - Wheel Through Bilaterals  Transactions Summary  LBMP  Internal Bilaterals  Import Bilaterals  Export Bilaterals  Export Bilaterals  Wheels Through  Market Share of Total Load	13,877,416 46% 47% 2% 1% 0% 299,347 2% 87% 5% 2% 4% 4%	12,532,754 47% 3% 47% 2% 1% 0% 312,712 20% 76% 2% 1% 1% 1% 46% 2% 14% 0%	13,392,627 48% 2% 45% 2% 0% 555,364 31% 66% 2% 0% 1% 0%	11,860,369 50% 2% 45% 2% 1% 0% 396,752 26% 68% 2% 0% 1% 3% 43% 2% 11% 0%	12,637,299 46% 3% 47% 2% 1% 0% 486,039 45% 48% 2% 3% 0% 2% 51% 45% 2% 1% 0%	14,251,897 48% 3% 45% 2% 1% 0% 559,821 32% 60% 5% 0% 3% 44% 2% 1% 0%	17,302,066 51% 5% 41% 1% 2% 0% 471,866 49% 62% 1% 0% -12% 0%	16,604,505 50% 5% 42% 2% 1% 0% 339,367 38% 63% 2% 0% 1% -3% 1% 1% 1% 0%	13,110,510 46% 3% 48% 2% 1% 0% 233,201 -16% 89% -1% 3% 14% 24% 49% 47% 2% 1% 0%	12,648,358 47% 3% 47% 2% 1% 0% 512,098 51% 45% 1% 0% 2% 52% 45% 2% 1% 0%	12,827,462 44% 49% 2% 1% 0% 169,737 -45% 132% 13% 0% -1% 48% 48% 2% 1% 0%	13,423,412 47% 2% 47% 2% 1% 0% 374,567 35% 61% 4% 0% -1% 50% 46% 2% 1% 0%
Day Ahead Market MWh  DAM LSE Internal LBMP Energy Sales  DAM External TC LBMP Energy Sales  DAM Bilateral - Internal Bilaterals  DAM Bilateral - Importl/Non-LBMP Market Bilaterals  DAM Bilateral - Export/Non-LBMP Market Bilaterals  DAM Bilateral - Wheel Through Bilaterals  Balancing Energy Market MWh  Balancing Energy LSE Internal LBMP Energy Sales  Balancing Energy External TC LBMP Energy Sales  Balancing Energy Bilateral - Internal Bilaterals  Balancing Energy Bilateral - Importl/Non-LBMP Market Bilaterals  Balancing Energy Bilateral - Export/Non-LBMP Market Bilaterals  Balancing Energy Bilateral - Wheel Through Bilaterals  Transactions Summary  LBMP  Internal Bilaterals  Import Bilaterals  Export Bilaterals  Export Bilaterals  Wheels Through  Market Share of Total Load  Day Ahead Market	13,877,416 46% 47% 2% 1% 0% 299,347 2% 87% 5% 2% 1% 46% 2% 1% 60%	12,532,754 47% 3% 47% 2% 1% 0% 312,712 20% 76% 2% 1% 1% 1% 46% 46% 2% 1% 97.6%	13,392,627 48% 2% 45% 2% 2% 0% 555,364 31% 66% 0% 1% 0% 52% 43% 2% 2% 0% 96.0%	11,860,369 50% 2% 45% 2% 1% 0% 396,752 26% 68% 2% 0% 1% 3% 53% 43% 2% 1% 0%	12,637,299 46% 3% 47% 2% 1% 0% 486,039 45% 48% 2% 3% 0% 2% 51% 45% 45% 0% 96.3%	14,251,897 48% 3% 45% 2% 1% 0% 559,821 32% 60% 0% 0% 3% 44% 2% 1% 0% 96.2%	17,302,066 51% 5% 411% 1% 2% 0% 471,866 49% 62% 1% 0% -12% 0% 11% 40% 1% 1% 0% 97.3%	16,604,505 50% 5% 42% 2% 1% 0% 339,367 38% 63% 63% 63% 42% 1% 1% 1% 0%	13,110,510 46% 3% 48% 2% 1% 0% 233,201 -16% 89% -1% 3% 1% 24% 49% 47% 2% 1% 0%	12,648,358 47% 3% 47% 2% 1% 0% 512,098 51% 45% 1% 0% 2% 45% 45% 45% 45% 45% 45% 45% 45	12,827,462 44% 49% 2% 1% 0% 169,737 -45% 132% 13% 0% -1% 48% 48% 48% 2% 1% 0%	13,423,412 47% 2% 47% 2% 1% 0% 374,567 35% 61% 4% 0% 1% -1% 50% 46% 2% 1% 0%
Day Ahead Market MWh  DAM LSE Internal LBMP Energy Sales DAM External TC LBMP Energy Sales DAM Bilateral - Internal Bilaterals DAM Bilateral - Importi/Non-LBMP Market Bilaterals DAM Bilateral - Export/Non-LBMP Market Bilaterals DAM Bilateral - Export/Non-LBMP Market Bilaterals DAM Bilateral - Wheel Through Bilaterals  Balancing Energy Market MWh  Balancing Energy Market MWh  Balancing Energy LSE Internal LBMP Energy Sales Balancing Energy External TC LBMP Energy Sales Balancing Energy Bilateral - Internal Bilaterals Balancing Energy Bilateral - Importi/Non-LBMP Market Bilaterals Balancing Energy Bilateral - Export/Non-LBMP Market Bilaterals Balancing Energy Bilateral - Wheel Through Bilaterals  Transactions Summary LBMP Internal Bilaterals Import Bilaterals Import Bilaterals Export Bilaterals Wheels Through  Market Share of Total Load Day Ahead Market Balancing Energy +	13,877,416 46% 47% 2% 1% 0% 299,347 2% 5% 2% 1% 46% 2% 1% 46% 2% 1% 0%	12,532,754 47% 3% 47% 2% 1% 0% 312,712 20% 76% 2% 1% 1% 46% 46% 0% 97.6% 2.4%	13,392,627 48% 2% 45% 2% 0% 555,364 31% 66% 0% 1% 0% 43% 2% 2% 0% 43% 43% 43% 43% 43% 43% 43% 43	11,860,369 50% 2% 45% 2% 1% 0% 396,752 26% 68% 2% 0% 1% 3%  53% 43% 2% 1% 0% 96.8% 3.2%	12,637,299 46% 3% 47% 2% 1% 0% 486,039 45% 48% 2% 3% 0% 2% 51% 45% 45% 0% 0% 37% 37%	14,251,897 48% 3% 45% 2% 1% 0% 559,821 32% 60% 5% 0% 0% 3%  53% 44% 2% 1% 0% 96.2% 3.8%	17,302,066 51% 5% 411% 1% 2% 0% 471,866 49% 62% 1% 0% -12% 0% 57% 40% 1% 0% 97.3% 2.7%	16,604,505 50% 5% 42% 2% 1% 0% 339,367 38% 63% 63% 63% 42% 1% 1% 0% 98.0% 2.0%	13,110,510 46% 3% 48% 2% 1% 0% 233,201 -16% 89% -1% 3% 14% 24% 49% 47% 2% 1% 0%	12,648,358 47% 3% 47% 2% 1% 0% 512,098 51% 45% 45% 2% 45% 2% 45% 0% 96.1% 3.9%	12,827,462 44% 49% 2% 1% 0% 169,737 -45% 132% 13% 0% -1% 48% 48% 2% 0% 18,00% 19,00% 10,00%	13,423,412 47% 2% 47% 2% 1% 0% 374,567 35% 61% 4% 0% 1% -1% 50% 46% 2% 1% 0% 11% 20% 10% 20% 20% 20% 20% 20% 20% 20% 2
Day Ahead Market MWh  DAM LSE Internal LBMP Energy Sales  DAM External TC LBMP Energy Sales  DAM Bilateral - Internal Bilaterals  DAM Bilateral - Importl/Non-LBMP Market Bilaterals  DAM Bilateral - Export/Non-LBMP Market Bilaterals  DAM Bilateral - Wheel Through Bilaterals  Balancing Energy Market MWh  Balancing Energy LSE Internal LBMP Energy Sales  Balancing Energy External TC LBMP Energy Sales  Balancing Energy Bilateral - Internal Bilaterals  Balancing Energy Bilateral - Importl/Non-LBMP Market Bilaterals  Balancing Energy Bilateral - Export/Non-LBMP Market Bilaterals  Balancing Energy Bilateral - Wheel Through Bilaterals  Transactions Summary  LBMP  Internal Bilaterals  Import Bilaterals  Export Bilaterals  Export Bilaterals  Wheels Through  Market Share of Total Load  Day Ahead Market	13,877,416 46% 47% 2% 1% 0% 299,347 2% 5% 2% 1% 46% 2% 1% 46% 2% 1% 0%	12,532,754 47% 3% 47% 2% 1% 0% 312,712 20% 76% 2% 1% 1% 46% 46% 0% 97.6% 2.4%	13,392,627 48% 2% 45% 2% 2% 0% 555,364 31% 66% 0% 1% 0% 52% 43% 2% 2% 0% 96.0%	11,860,369 50% 2% 45% 2% 1% 0% 396,752 26% 68% 2% 0% 1% 3%  53% 43% 2% 1% 0% 96.8% 3.2%	12,637,299 46% 3% 47% 2% 1% 0% 486,039 45% 48% 2% 3% 0% 2% 51% 45% 45% 0% 0% 37% 37%	14,251,897 48% 3% 45% 2% 1% 0% 559,821 32% 60% 5% 0% 0% 3%  53% 44% 2% 1% 0% 96.2% 3.8%	17,302,066 51% 5% 411% 1% 2% 0% 471,866 49% 62% 1% 0% -12% 0% 57% 40% 1% 0% 97.3% 2.7%	16,604,505 50% 5% 42% 2% 1% 0% 339,367 38% 63% 63% 63% 42% 1% 1% 0% 98.0% 2.0%	13,110,510 46% 3% 48% 2% 1% 0% 233,201 -16% 89% -1% 3% 1% 24% 49% 47% 2% 1% 0%	12,648,358 47% 3% 47% 2% 1% 0% 512,098 51% 45% 45% 2% 45% 2% 45% 0% 96.1% 3.9%	12,827,462 44% 49% 2% 1% 0% 169,737 -45% 132% 13% 0% -1% 48% 48% 48% 2% 1% 0%	13,423,412 47% 2% 47% 2% 1% 0% 374,567 35% 61% 4% 0% 1% -1% 50% 46% 2% 1% 0% 11% 20% 10% 20% 20% 20% 20% 20% 20% 20% 2

<sup>+</sup> Balancing Energy: Load(MW) purchased at Real Time LBMP.

Notes: Percent totals may not equal 100% due to rounding.

Virtual Transactions are not reflected in this chart.

<sup>\*</sup> The signs for the detail section intuitively reflect the direction of power flow eliminating the use of double negatives when Balancing Energy is negative.

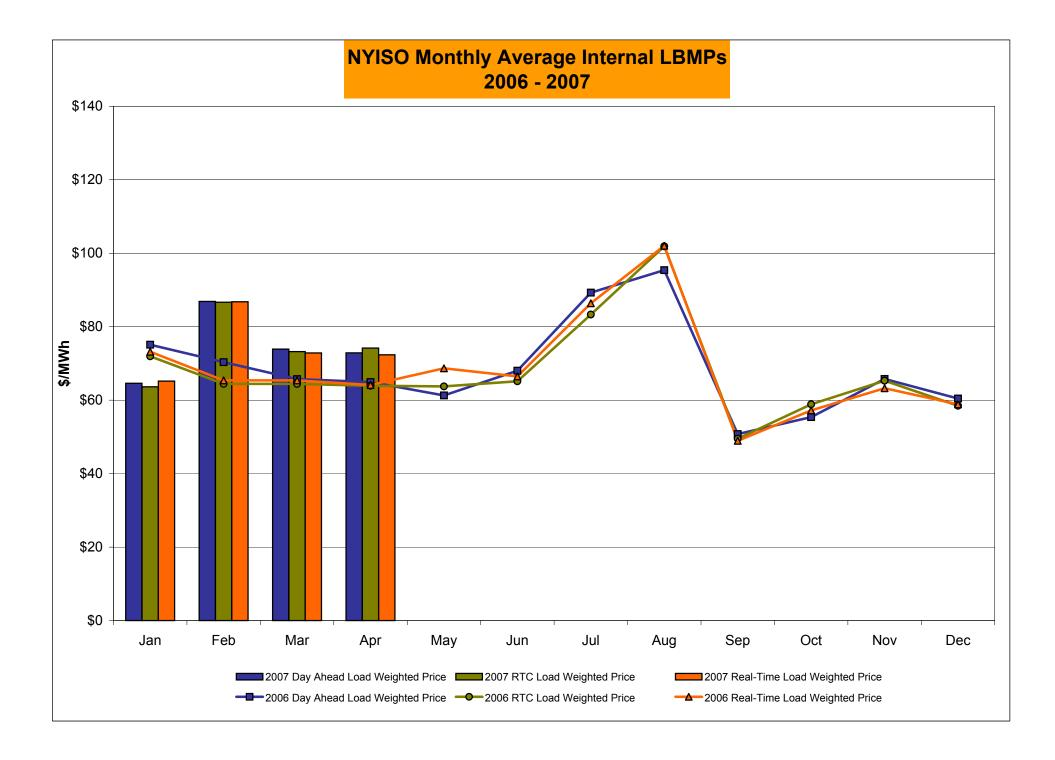
#### NYISO Markets 2007 Energy Statistics

	<u>January</u>	<u>February</u>	<u>March</u>	<u>April</u>	<u>May</u>	<u>June</u>	<u>July</u>	August September	October November December
DAY AHEAD LBMP	<del></del>				<del></del>				
Price *	\$62.20	\$84.73	\$71.75	\$70.56					
Standard Deviation	\$21.16	\$21.02	\$19.36	\$18.29					
Load Weighted Price **	\$64.61	\$86.87	\$73.90	\$72.88					
RTC LBMP									
Price *	\$61.44	\$84.30	\$70.97	\$71.30					
Standard Deviation	\$28.08	\$40.04	\$29.30	\$37.47					
Load Weighted Price **	\$63.64	\$86.66	\$73.23	\$74.18					
REAL TIME LBMP									
Price *	\$62.38	\$84.03	\$70.46	\$69.75					
Standard Deviation	\$32.76	\$42.22	\$28.57	\$30.57					
Load Weighted Price **	\$65.19	\$86.80	\$72.85	\$72.35					
Average Daily Energy Sendout/Month GWh	449	471	438	414					

#### NYISO Markets 2006 Energy Statistics

	January	February	<u>March</u>	<u>April</u>	May	<u>June</u>	<u>July</u>	<u>August</u>	<u>September</u>	October	November [	December
DAY AHEAD LBMP	<del>-</del>		<u> </u>		<del></del>	<u> </u>			-			
Price *	\$73.28	\$68.90	\$64.31	\$63.21	\$59.31	\$64.40	\$83.27	\$88.13	\$48.97	\$53.46	\$63.47	\$58.14
Standard Deviation	\$15.03	\$12.95	\$11.95	\$13.28	\$13.70	\$22.66	\$40.24	\$50.58	\$12.19	\$16.54	\$18.80	\$19.65
Load Weighted Price **	\$75.09	\$70.34	\$65.74	\$64.93	\$61.29	\$68.02	\$89.27	\$95.39	\$50.76	\$55.39	\$65.78	\$60.45
RTC LBMP												
Price *	\$70.25	\$63.41	\$63.04	\$62.39	\$60.81	\$61.60	\$77.27	\$91.21	\$47.92	\$56.36	\$62.79	\$56.22
Standard Deviation	\$26.63	\$15.86	\$20.50	\$18.82	\$37.26	\$39.82	\$56.30	\$107.73	\$16.64	\$33.37	\$32.34	\$29.15
Load Weighted Price **	\$71.94	\$64.44	\$64.43	\$63.93	\$63.75	\$65.15	\$83.30	\$101.89	\$49.51	\$58.87	\$65.30	\$58.49
REAL TIME LBMP												
Price *	\$70.91	\$63.96	\$63.66	\$62.35	\$63.29	\$61.23	\$78.58	\$89.95	\$47.09	\$54.66	\$60.65	\$55.94
Standard Deviation	\$31.34	\$20.06	\$23.01	\$20.98	\$62.40	\$52.63	\$66.83	\$97.29	\$17.93	\$27.32	\$28.71	\$29.79
Load Weighted Price **	\$73.18	\$65.38	\$65.38	\$64.13	\$68.66	\$66.47	\$86.37	\$102.03	\$48.95	\$57.21	\$63.26	\$58.87
Average Daily Energy Sendout/Month GWh	439	444	428	395	407	471	528	518	430	409	416	435

<sup>\*</sup> Average zonal load weighted prices.
\*\* Average zonal load weighted prices, load weighted in each hour.

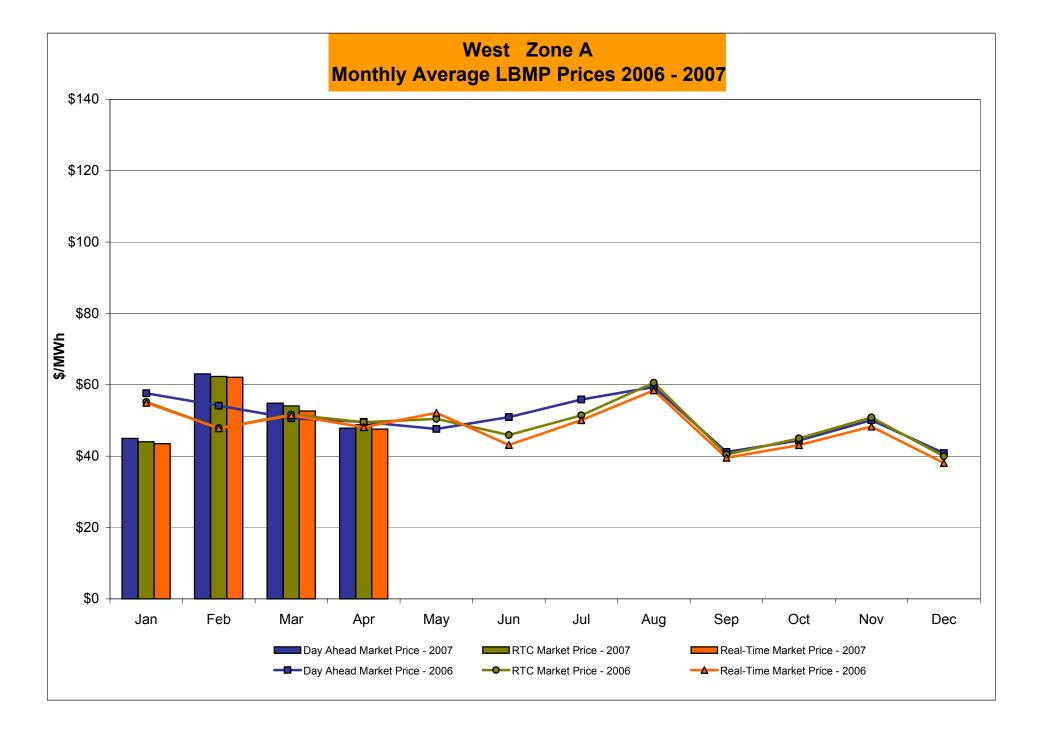


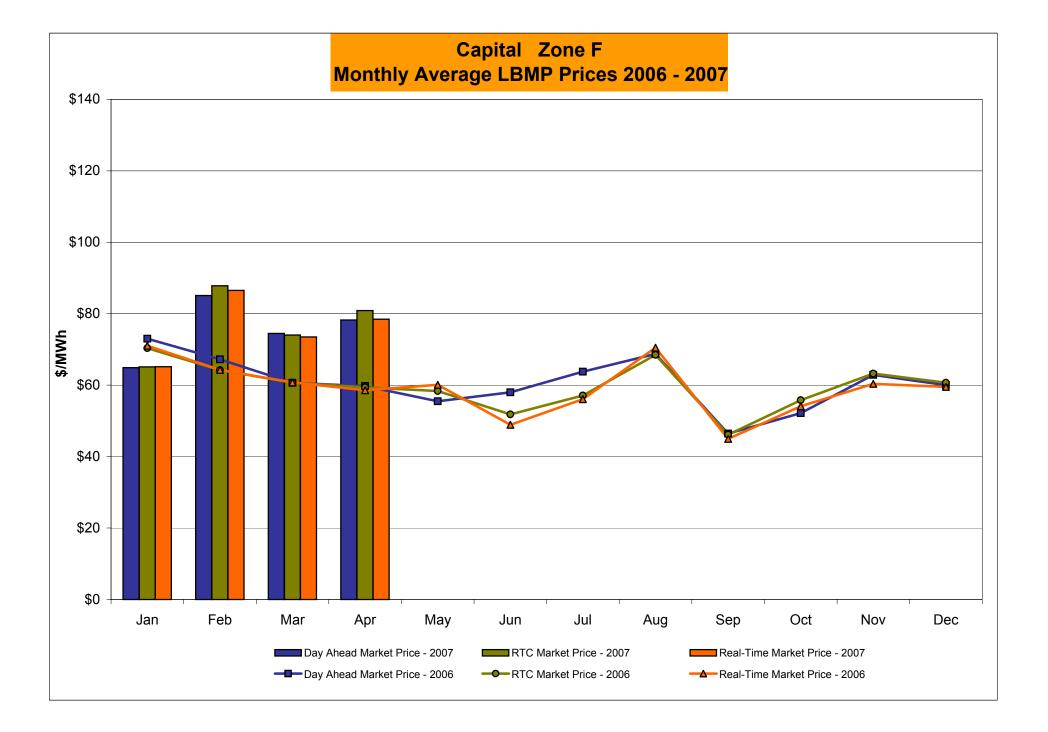
#### April 2007 Zonal LBMP Statistics for NYISO (\$/MWh)

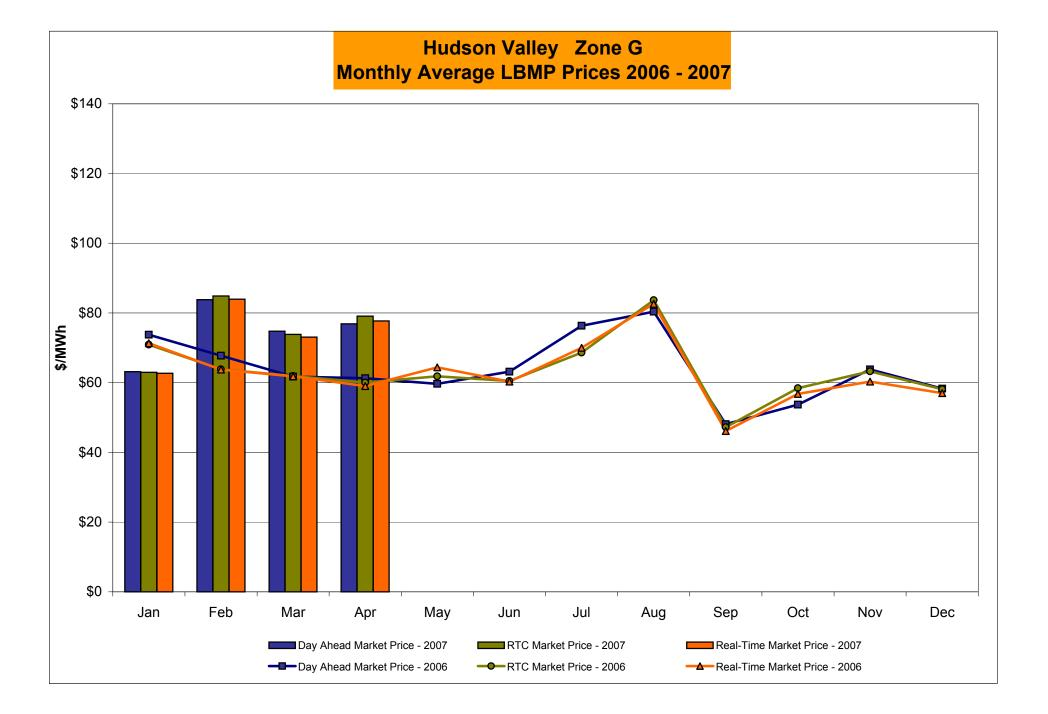
	WEST Zone A	GENESEE  Zone B	NORTH Zone D	CENTRAL Zone C	MOHAWK VALLEY <u>Zone E</u>	CAPITAL Zone F	HUDSON VALLEY Zone G	MILLWOOD Zone H	DUNWOODIE  Zone I	NEW YORK CITY Zone J	LONG ISLAND <u>Zone K</u>
DAY AHEAD LBMP											
Unweighted Price *	47.86	48.82	48.47	51.85	52.26	78.23	76.88	78.21	78.18	82.43	85.25
Standard Deviation	14.68	15.10	14.74	15.23	15.47	19.63	19.69	20.38	20.48	23.26	19.19
RTC LBMP											
Unweighted Price *	48.83	49.25	46.95	51.61	51.30	80.90	79.09	80.52	80.54	83.72	84.43
Standard Deviation	30.41	31.64	33.37	32.23	33.02	55.98	45.56	46.57	46.44	48.34	45.93
REAL TIME LBMP											
Unweighted Price *	47.57	47.96	45.79	50.22	49.94	78.46	77.72	79.34	79.36	82.79	83.15
Standard Deviation	27.31	28.52	30.57	28.92	29.74	44.76	37.62	39.16	39.15	39.93	38.41
					CROSS						
	ONTARIO	HYDRO		NEW	SOUND						
	IESO	QUEBEC	PJM	ENGLAND	CABLE						
					<u>Controllable</u>						
	Zone O	Zone M	Zone P	Zone N	<u>Line</u>						
DAY AHEAD LBMP											
Unweighted Price *	46.70	44.08	51.06	76.45	85.05						
Standard Deviation	14.50	12.65	15.44	18.14	19.08						
RTC LBMP											
Unweighted Price *	41.86	38.13	48.13	71.00	78.02						
Standard Deviation	37.38	101.59	19.80	39.72	37.10						
REAL TIME LBMP											
Unweighted Price *	45.79	44.08	50.70	75.56	83.92						
Standard Deviation	26.24	28.81	26.00	48.96	46.24						

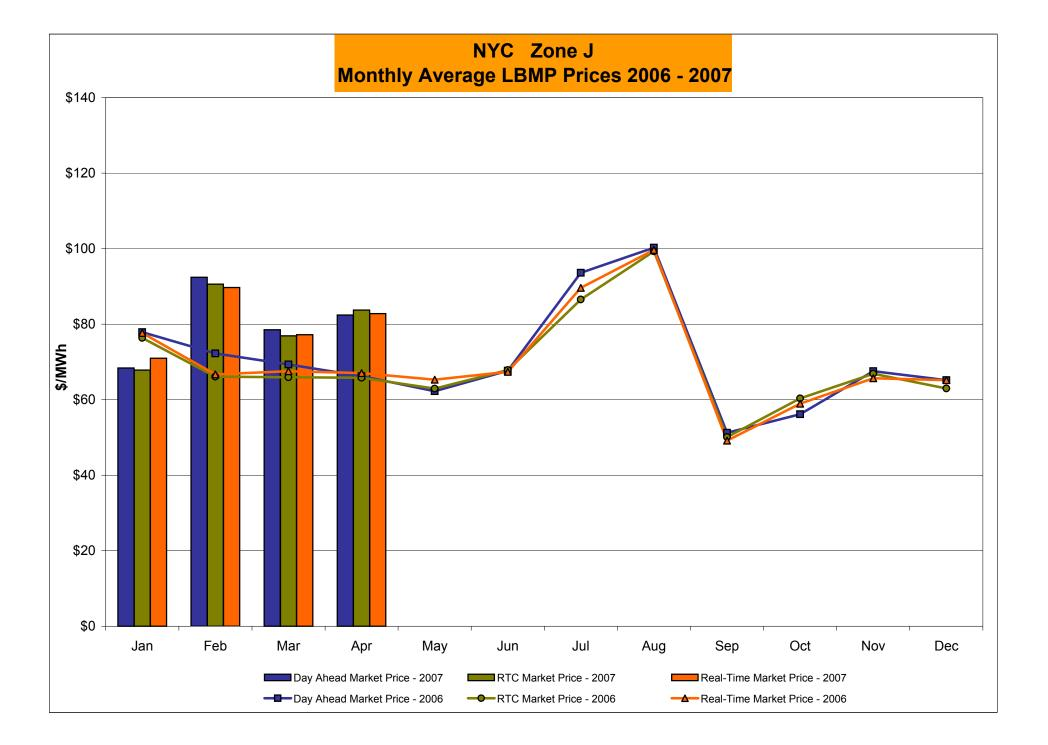
Market Monitoring Prepared 5/7/2007 14:00

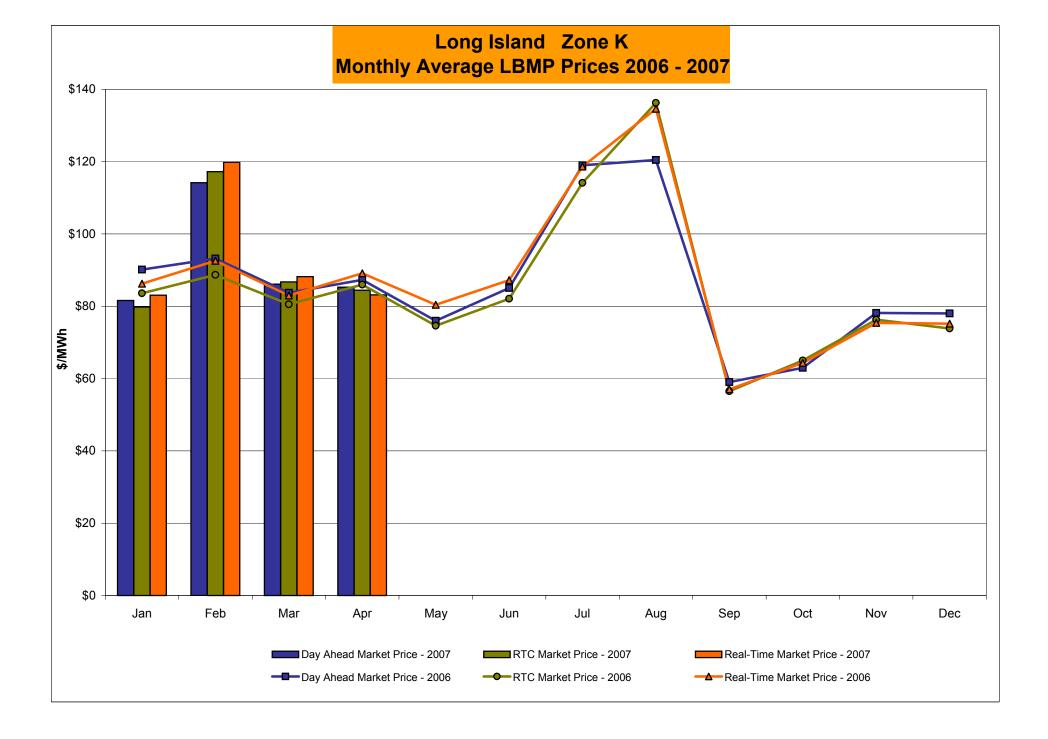
<sup>\*</sup> Straight zonal LBMP averages

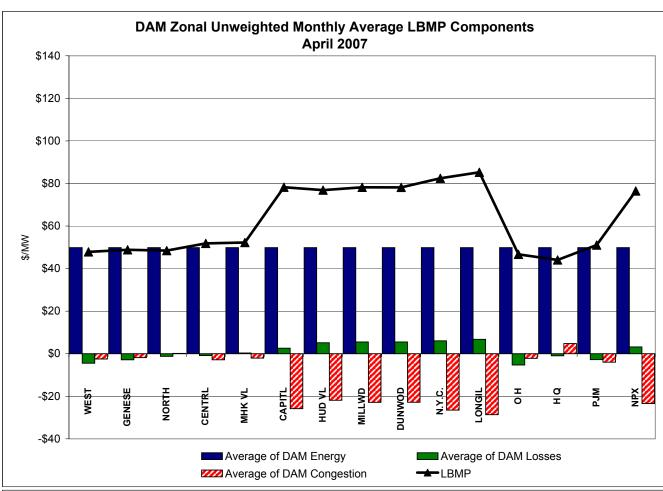


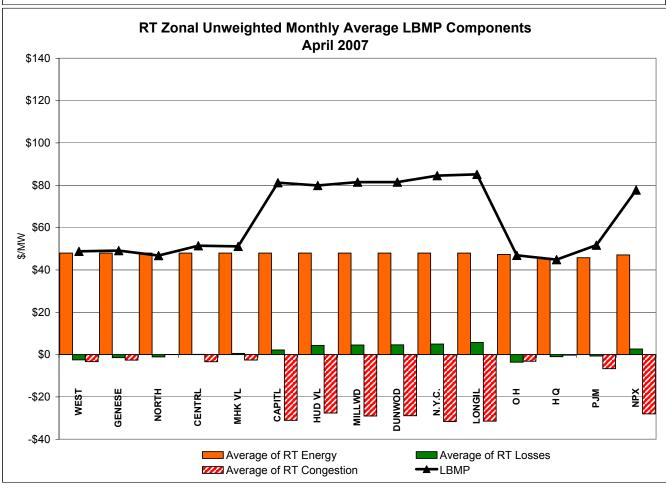




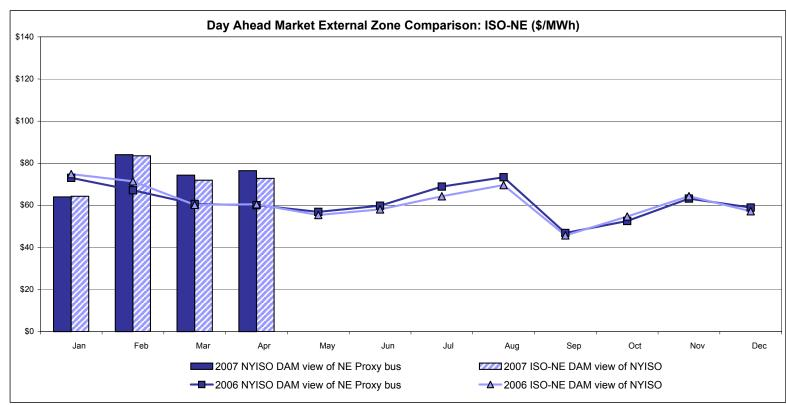


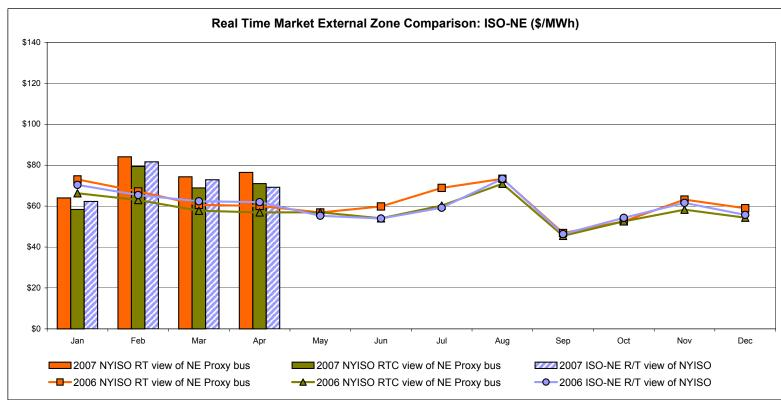






### **External Comparison ISO-New England**





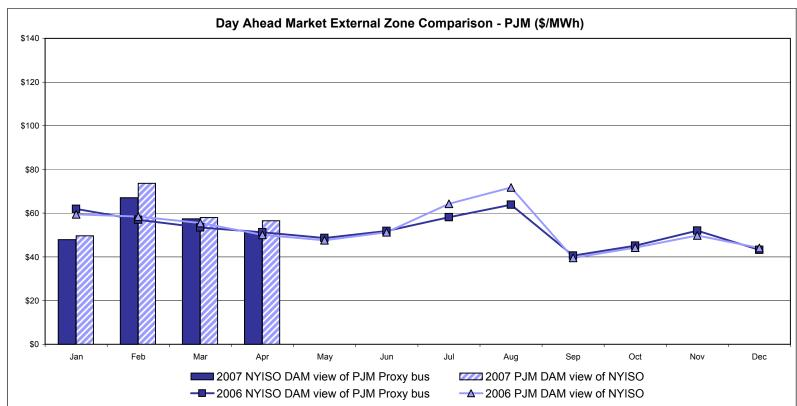
#### Note:

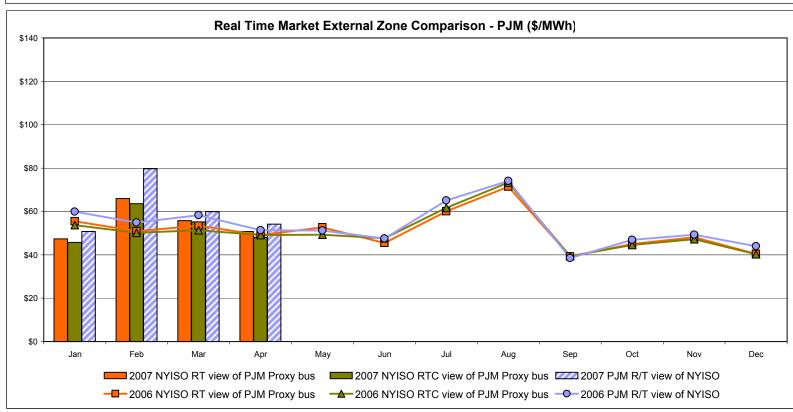
ISO-NE Forecast is an advisory posting @ 18:00 day before.

The DAM and R/T prices at the Roseton interface are used for ISO-NE.

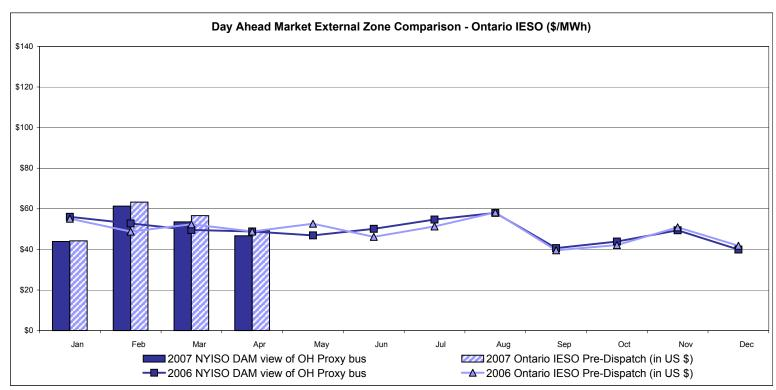
The DAM and R/T prices at the SandyPond interface are used for NYISO.

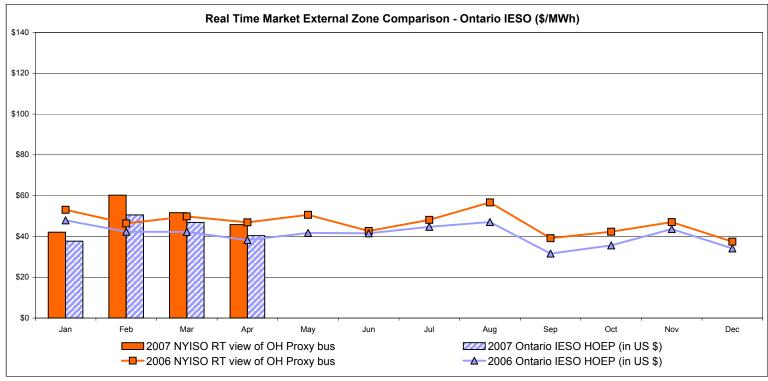
### **External Comparison PJM**





### **External Comparison Ontario IESO**

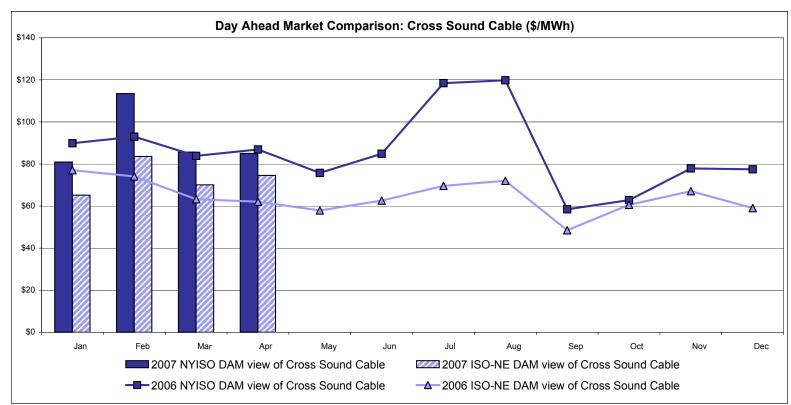


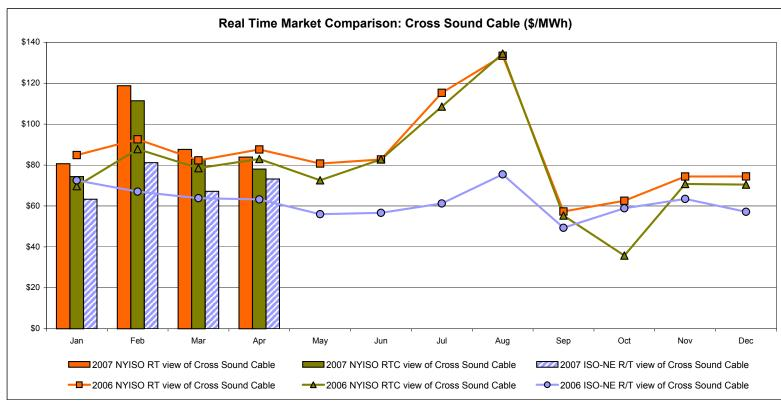


Notes: Exchange factor used for April 2007 was .88 to US \$

HOEP: Hourly Ontario Energy Price Pre-Dispatch: Projected Energy Price

## External Controllable Line: Cross Sound Cable (New England)





#### Note:

ISO-NE Forecast is an advisory posting @ 18:00 day before.

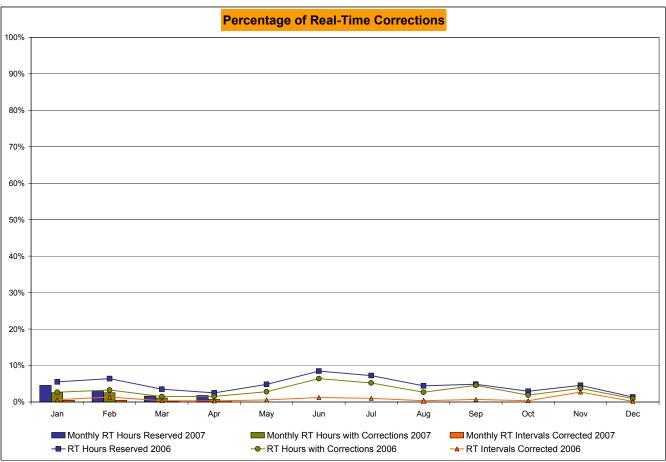
The DAM and R/T prices at the Shorham138 99 interface are used for ISO-NE.

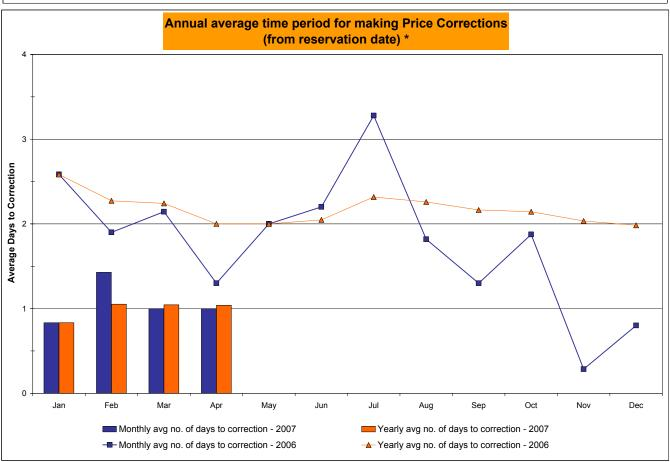
The DAM and R/T prices at the CSC interface are used for NYISO.

#### **NYISO Real Time Price Correction Statistics**

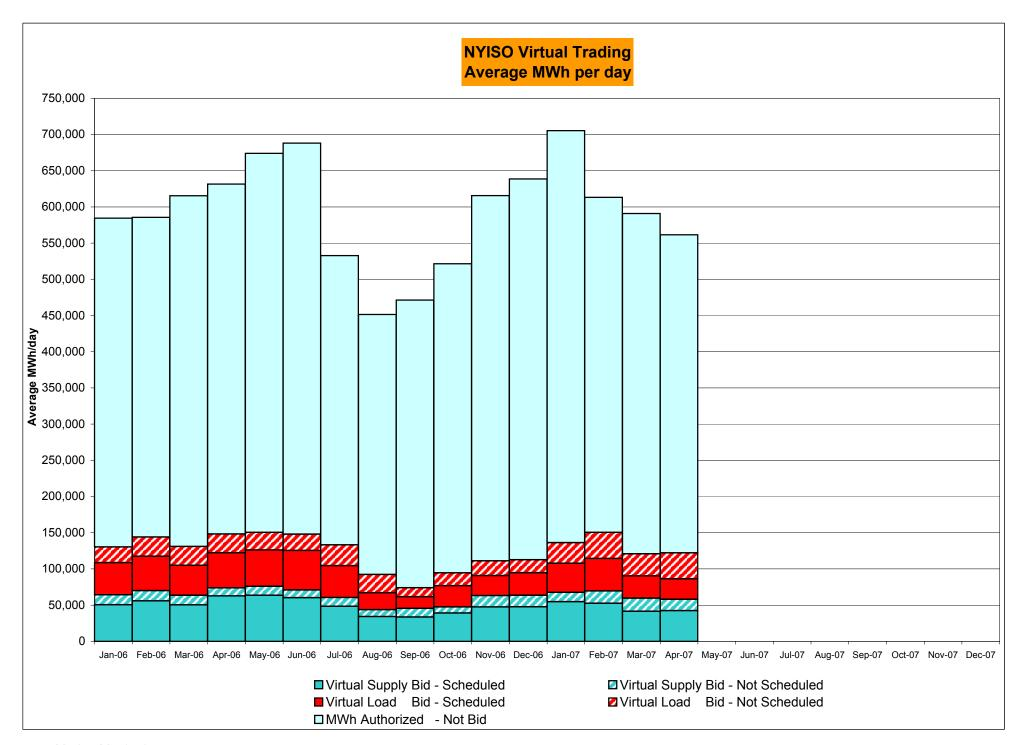
<u>2007</u>		<u>January</u>	<u>February</u>	March	<u>April</u>	<u>May</u>	<u>June</u>	<u>July</u>	August	September	<u>October</u>	November	<u>December</u>
Hour Corrections													
Number of hours with corrections	in the month	19	17	8	5								
Number of hours	in the month	744	672	744	720								
% of hours with corrections	in the month	2.55%	2.53%	1.08%	0.69%								
% of hours with corrections	year-to-date	2.55%	2.54%	2.04%	1.70%								
Interval Corrections													
Number of intervals corrected	in the month	44	39	19	31								
Number of intervals	in the month	8,954	8,115	9,006	8,742								
% of intervals corrected	in the month	0.49%	0.48%	0.21%	0.35%								
% of intervals corrected	year-to-date	0.49%	0.49%	0.39%	0.38%								
Hours Reserved													
Number of hours reserved	in the month	34	21	12	13								
Number of hours	in the month	744	672	744	720								
% of hours reserved	in the month	4.57%	3.13%	1.61%	1.81%								
% of hours reserved	year-to-date	4.57%	3.88%	3.10%	2.78%								
Days to Correction *													
Avg. number of days to correction	in the month	0.83	1.43	1.00	1.00								
Avg. number of days to correction	year-to-date	0.83	1.05	1.04	1.04								
Days Without Corrections													
Days without corrections	in the month	19	21	26	27								
Days without corrections	year-to-date	19	40	66	93								
2006		January	February	March	April	May	June	July	August	September	October	November	December
2006 Hour Corrections		<u>January</u>	<u>February</u>	<u>March</u>	<u>April</u>	<u>May</u>	<u>June</u>	<u>July</u>	<u>August</u>	September	<u>October</u>	November	<u>December</u>
	in the month	<u>January</u> 20	February 22	March 11	<u>April</u> 11	<u>May</u> 21	<u>June</u> 46	<u>July</u> 39	August 20	September 33	October 14	November 27	<u>December</u> 7
Hour Corrections	in the month	<del></del>	<del></del>		· <u></u>		<u></u>			·			
Hour Corrections  Number of hours with corrections		20	22	11	11	21	46	39	20	33	14	27	7
Hour Corrections  Number of hours with corrections  Number of hours	in the month	20 744	22 672	11 744	11 720	21 744	46 720	39 744	20 744	33 720	14 744	27 720	7 744
Hour Corrections  Number of hours with corrections Number of hours % of hours with corrections	in the month in the month	20 744 2.69%	22 672 3.27%	11 744 1.48%	11 720 1.53%	21 744 2.82%	46 720 6.39%	39 744 5.24%	20 744 2.69%	33 720 4.58%	14 744 1.88%	27 720 3.75%	7 744 0.94%
Hour Corrections  Number of hours with corrections Number of hours % of hours with corrections % of hours with corrections	in the month in the month	20 744 2.69%	22 672 3.27%	11 744 1.48%	11 720 1.53%	21 744 2.82%	46 720 6.39%	39 744 5.24%	20 744 2.69%	33 720 4.58%	14 744 1.88%	27 720 3.75%	7 744 0.94%
Hour Corrections  Number of hours with corrections Number of hours % of hours with corrections % of hours with corrections Interval Corrections	in the month in the month year-to-date	20 744 2.69% 2.69%	22 672 3.27% 2.97%	11 744 1.48% 2.45%	11 720 1.53% 2.22%	21 744 2.82% 2.35%	46 720 6.39% 3.02%	39 744 5.24% 3.34%	20 744 2.69% 3.26%	33 720 4.58% 3.40%	14 744 1.88% 3.25%	27 720 3.75% 3.29%	7 744 0.94% 3.09%
Hour Corrections Number of hours with corrections Number of hours % of hours with corrections % of hours with corrections Interval Corrections Number of intervals corrected	in the month in the month year-to-date in the month	20 744 2.69% 2.69%	22 672 3.27% 2.97%	11 744 1.48% 2.45%	11 720 1.53% 2.22%	21 744 2.82% 2.35%	46 720 6.39% 3.02%	39 744 5.24% 3.34%	20 744 2.69% 3.26%	33 720 4.58% 3.40%	14 744 1.88% 3.25%	27 720 3.75% 3.29%	7 744 0.94% 3.09%
Hour Corrections Number of hours with corrections Number of hours % of hours with corrections % of hours with corrections Interval Corrections Number of intervals corrected Number of intervals	in the month in the month year-to-date  in the month in the month	20 744 2.69% 2.69% 54 9,004	22 672 3.27% 2.97% 112 8,129	11 744 1.48% 2.45% 33 9,035	11 720 1.53% 2.22% 27 8,779	21 744 2.82% 2.35% 51 9,037	46 720 6.39% 3.02% 107 8,742	39 744 5.24% 3.34% 92 9,083	20 744 2.69% 3.26% 31 9,088	33 720 4.58% 3.40%	14 744 1.88% 3.25% 30 9,021	27 720 3.75% 3.29% 235 8,700	7 744 0.94% 3.09% 14 8,916
Hour Corrections Number of hours with corrections Number of hours % of hours with corrections % of hours with corrections Interval Corrections Number of intervals corrected Number of intervals % of intervals corrected	in the month in the month year-to-date in the month in the month in the month	20 744 2.69% 2.69% 54 9,004 0.60%	22 672 3.27% 2.97% 112 8,129 1.38%	11 744 1.48% 2.45% 33 9,035 0.37%	11 720 1.53% 2.22% 27 8,779 0.31%	21 744 2.82% 2.35% 51 9,037 0.56%	46 720 6.39% 3.02% 107 8,742 1.22%	39 744 5.24% 3.34% 92 9,083 1.01%	20 744 2.69% 3.26% 31 9,088 0.34%	33 720 4.58% 3.40% 63 8,776 0.72%	14 744 1.88% 3.25% 30 9,021 0.33%	27 720 3.75% 3.29% 235 8,700 2.70%	7 744 0.94% 3.09% 14 8,916 0.16%
Hour Corrections Number of hours with corrections Number of hours % of hours with corrections % of hours with corrections Interval Corrections Number of intervals corrected Number of intervals % of intervals corrected % of intervals corrected	in the month in the month year-to-date in the month in the month in the month	20 744 2.69% 2.69% 54 9,004 0.60%	22 672 3.27% 2.97% 112 8,129 1.38%	11 744 1.48% 2.45% 33 9,035 0.37%	11 720 1.53% 2.22% 27 8,779 0.31%	21 744 2.82% 2.35% 51 9,037 0.56%	46 720 6.39% 3.02% 107 8,742 1.22%	39 744 5.24% 3.34% 92 9,083 1.01%	20 744 2.69% 3.26% 31 9,088 0.34%	33 720 4.58% 3.40% 63 8,776 0.72%	14 744 1.88% 3.25% 30 9,021 0.33%	27 720 3.75% 3.29% 235 8,700 2.70%	7 744 0.94% 3.09% 14 8,916 0.16%
Hour Corrections Number of hours with corrections Number of hours % of hours with corrections % of hours with corrections Interval Corrections Number of intervals corrected Number of intervals % of intervals corrected % of intervals corrected Hours Reserved	in the month in the month year-to-date in the month in the month in the month year-to-date	20 744 2.69% 2.69% 54 9,004 0.60%	22 672 3.27% 2.97% 112 8,129 1.38% 0.97%	11 744 1.48% 2.45% 33 9,035 0.37% 0.76%	11 720 1.53% 2.22% 27 8,779 0.31% 0.65%	21 744 2.82% 2.35% 51 9,037 0.56% 0.63%	46 720 6.39% 3.02% 107 8,742 1.22% 0.73%	39 744 5.24% 3.34% 92 9,083 1.01% 0.77%	20 744 2.69% 3.26% 31 9,088 0.34% 0.72%	33 720 4.58% 3.40% 63 8,776 0.72% 0.72%	14 744 1.88% 3.25% 30 9,021 0.33% 0.68%	27 720 3.75% 3.29% 235 8,700 2.70% 0.86%	7 744 0.94% 3.09% 14 8,916 0.16% 0.80%
Hour Corrections Number of hours with corrections Number of hours % of hours with corrections % of hours with corrections Interval Corrections Number of intervals corrected Number of intervals % of intervals corrected % of intervals corrected Hours Reserved Number of hours reserved	in the month in the month year-to-date in the month in the month in the month year-to-date in the month	20 744 2.69% 2.69% 54 9,004 0.60% 0.60%	22 672 3.27% 2.97% 112 8,129 1.38% 0.97%	11 744 1.48% 2.45% 33 9,035 0.37% 0.76%	11 720 1.53% 2.22% 27 8,779 0.31% 0.65%	21 744 2.82% 2.35% 51 9,037 0.56% 0.63%	46 720 6.39% 3.02% 107 8,742 1.22% 0.73%	39 744 5.24% 3.34% 92 9,083 1.01% 0.77%	20 744 2.69% 3.26% 31 9,088 0.34% 0.72%	33 720 4.58% 3.40% 63 8,776 0.72% 0.72%	14 744 1.88% 3.25% 30 9,021 0.33% 0.68%	27 720 3.75% 3.29% 235 8,700 2.70% 0.86%	7 744 0.94% 3.09% 14 8,916 0.16% 0.80%
Hour Corrections Number of hours with corrections Number of hours % of hours with corrections % of hours with corrections Interval Corrections Number of intervals corrected Number of intervals % of intervals corrected % of intervals corrected Hours Reserved Number of hours reserved Number of hours % of hours reserved	in the month in the month year-to-date in the month in the month in the month year-to-date in the month	20 744 2.69% 2.69% 54 9,004 0.60% 0.60% 41 744 5.51%	22 672 3.27% 2.97% 112 8,129 1.38% 0.97% 43 672 6.40%	11 744 1.48% 2.45% 33 9,035 0.37% 0.76% 26 744 3.49%	11 720 1.53% 2.22% 27 8,779 0.31% 0.65% 18 720 2.50%	21 744 2.82% 2.35% 51 9,037 0.56% 0.63% 36 744 4.84%	46 720 6.39% 3.02% 107 8,742 1.22% 0.73% 61 720 8.47%	39 744 5.24% 3.34% 92 9,083 1.01% 0.77% 54 744 7.26%	20 744 2.69% 3.26% 31 9,088 0.34% 0.72% 33 744 4.44%	33 720 4.58% 3.40% 63 8,776 0.72% 0.72% 35 720 4.86%	14 744 1.88% 3.25% 30 9,021 0.33% 0.68% 22 744 2.96%	27 720 3.75% 3.29% 235 8,700 2.70% 0.86% 33 720 4.58%	7 744 0.94% 3.09% 14 8,916 0.16% 0.80% 10 744 1.34%
Hour Corrections Number of hours with corrections Number of hours % of hours with corrections % of hours with corrections Interval Corrections Number of intervals corrected Number of intervals % of intervals corrected % of intervals corrected Hours Reserved Number of hours reserved Number of hours % of hours reserved	in the month in the month year-to-date  in the month in the month in the month year-to-date  in the month year-to-date	20 744 2.69% 2.69% 54 9,004 0.60% 0.60%	22 672 3.27% 2.97% 112 8,129 1.38% 0.97%	11 744 1.48% 2.45% 33 9,035 0.37% 0.76%	11 720 1.53% 2.22% 27 8,779 0.31% 0.65%	21 744 2.82% 2.35% 51 9,037 0.56% 0.63%	46 720 6.39% 3.02% 107 8,742 1.22% 0.73%	39 744 5.24% 3.34% 92 9,083 1.01% 0.77%	20 744 2.69% 3.26% 31 9,088 0.34% 0.72%	33 720 4.58% 3.40% 63 8,776 0.72% 0.72%	14 744 1.88% 3.25% 30 9,021 0.33% 0.68%	27 720 3.75% 3.29% 235 8,700 2.70% 0.86%	7 744 0.94% 3.09% 14 8,916 0.16% 0.80%
Hour Corrections Number of hours with corrections Number of hours % of hours with corrections % of hours with corrections Interval Corrections Number of intervals corrected Number of intervals % of intervals corrected % of intervals corrected Hours Reserved Number of hours reserved Number of hours % of hours reserved % of hours reserved Days to Correction *	in the month in the month year-to-date in the month in the month in the month year-to-date in the month in the month in the month in the month year-to-date	20 744 2.69% 2.69% 54 9,004 0.60% 0.60% 41 744 5.51%	22 672 3.27% 2.97% 112 8,129 1.38% 0.97% 43 672 6.40% 5.93%	11 744 1.48% 2.45% 33 9,035 0.37% 0.76% 26 744 3.49% 5.09%	11 720 1.53% 2.22% 27 8,779 0.31% 0.65% 18 720 2.50% 4.44%	21 744 2.82% 2.35% 51 9,037 0.56% 0.63% 36 744 4.84% 4.53%	46 720 6.39% 3.02% 107 8,742 1.22% 0.73% 61 720 8.47% 5.18%	39 744 5.24% 3.34% 92 9,083 1.01% 0.77% 54 744 7.26% 5.48%	20 744 2.69% 3.26% 31 9,088 0.34% 0.72% 33 744 4.44% 5.35%	33 720 4.58% 3.40% 63 8,776 0.72% 0.72% 35 720 4.86% 5.30%	14 744 1.88% 3.25% 30 9,021 0.33% 0.68% 22 744 2.96% 5.06%	27 720 3.75% 3.29% 235 8,700 2.70% 0.86% 33 720 4.58% 5.01%	7 744 0.94% 3.09%  14 8,916 0.16% 0.80%  10 744 1.34% 4.70%
Hour Corrections Number of hours with corrections Number of hours % of hours with corrections % of hours with corrections Interval Corrections Number of intervals corrected Number of intervals % of intervals corrected % of intervals corrected Hours Reserved Number of hours reserved Number of hours % of hours reserved % of hours reserved Days to Correction * Avg. number of days to corrections	in the month in the month year-to-date  in the month in the month in the month year-to-date  in the month in the month in the month year-to-date  in the month in the month	20 744 2.69% 2.69% 54 9,004 0.60% 0.60% 41 744 5.51% 5.51%	22 672 3.27% 2.97% 112 8,129 1.38% 0.97% 43 672 6.40% 5.93%	11 744 1.48% 2.45% 33 9,035 0.37% 0.76% 26 744 3.49% 5.09%	11 720 1.53% 2.22% 27 8,779 0.31% 0.65% 18 720 2.50% 4.44%	21 744 2.82% 2.35% 51 9,037 0.56% 0.63% 36 744 4.84% 4.53%	46 720 6.39% 3.02% 107 8,742 1.22% 0.73% 61 720 8.47% 5.18%	39 744 5.24% 3.34% 92 9,083 1.01% 0.77% 54 744 7.26% 5.48%	20 744 2.69% 3.26% 31 9,088 0.34% 0.72% 33 744 4.44% 5.35%	33 720 4.58% 3.40% 63 8,776 0.72% 0.72% 35 720 4.86% 5.30%	14 744 1.88% 3.25% 30 9,021 0.33% 0.68% 22 744 2.96% 5.06%	27 720 3.75% 3.29% 235 8,700 2.70% 0.86% 33 720 4.58% 5.01%	7 744 0.94% 3.09%  14 8,916 0.16% 0.80%  10 744 1.34% 4.70% 0.80
Hour Corrections Number of hours with corrections Number of hours % of hours with corrections % of hours with corrections Interval Corrections Number of intervals corrected Number of intervals % of intervals corrected % of intervals corrected Hours Reserved Number of hours reserved Number of hours % of hours reserved % of hours reserved Days to Correction Avg. number of days to correction	in the month in the month year-to-date in the month in the month in the month year-to-date in the month in the month in the month in the month year-to-date	20 744 2.69% 2.69% 54 9,004 0.60% 0.60% 41 744 5.51%	22 672 3.27% 2.97% 112 8,129 1.38% 0.97% 43 672 6.40% 5.93%	11 744 1.48% 2.45% 33 9,035 0.37% 0.76% 26 744 3.49% 5.09%	11 720 1.53% 2.22% 27 8,779 0.31% 0.65% 18 720 2.50% 4.44%	21 744 2.82% 2.35% 51 9,037 0.56% 0.63% 36 744 4.84% 4.53%	46 720 6.39% 3.02% 107 8,742 1.22% 0.73% 61 720 8.47% 5.18%	39 744 5.24% 3.34% 92 9,083 1.01% 0.77% 54 744 7.26% 5.48%	20 744 2.69% 3.26% 31 9,088 0.34% 0.72% 33 744 4.44% 5.35%	33 720 4.58% 3.40% 63 8,776 0.72% 0.72% 35 720 4.86% 5.30%	14 744 1.88% 3.25% 30 9,021 0.33% 0.68% 22 744 2.96% 5.06%	27 720 3.75% 3.29% 235 8,700 2.70% 0.86% 33 720 4.58% 5.01%	7 744 0.94% 3.09%  14 8,916 0.16% 0.80%  10 744 1.34% 4.70%
Hour Corrections Number of hours with corrections Number of hours % of hours with corrections % of hours with corrections Interval Corrections Number of intervals corrected Number of intervals % of intervals corrected % of intervals corrected Hours Reserved Number of hours reserved Number of hours % of hours reserved % of hours reserved Yof hours reserved Days to Correction Avg. number of days to correction Days Without Corrections	in the month in the month year-to-date in the month in the month in the month year-to-date in the month year-to-date in the month year-to-date	20 744 2.69% 2.69% 54 9,004 0.60% 0.60% 41 744 5.51% 5.51%	22 672 3.27% 2.97% 112 8,129 1.38% 0.97% 43 672 6.40% 5.93%	11 744 1.48% 2.45% 33 9,035 0.37% 0.76% 26 744 3.49% 5.09%	11 720 1.53% 2.22% 27 8,779 0.31% 0.65% 18 720 2.50% 4.44%	21 744 2.82% 2.35% 51 9,037 0.56% 0.63% 36 744 4.84% 4.53% 2.00 2.00	46 720 6.39% 3.02% 107 8,742 1.22% 0.73% 61 720 8.47% 5.18% 2.20 2.05	39 744 5.24% 3.34%  92 9,083 1.01% 0.77%  54 744 7.26% 5.48%  3.28 2.32	20 744 2.69% 3.26% 31 9,088 0.34% 0.72% 33 744 4.44% 5.35% 1.82 2.26	33 720 4.58% 3.40% 63 8,776 0.72% 0.72% 35 720 4.86% 5.30%	14 744 1.88% 3.25% 30 9,021 0.33% 0.68% 22 744 2.96% 5.06% 1.88 2.14	27 720 3.75% 3.29% 235 8,700 2.70% 0.86% 33 720 4.58% 5.01%	7 744 0.94% 3.09%  14 8,916 0.16% 0.80%  10 744 1.34% 4.70%  0.80 1.98
Hour Corrections Number of hours with corrections Number of hours % of hours with corrections % of hours with corrections Interval Corrections Number of intervals corrected Number of intervals % of intervals corrected % of intervals corrected Hours Reserved Number of hours reserved Number of hours % of hours reserved % of hours reserved Days to Correction Avg. number of days to correction	in the month in the month year-to-date  in the month in the month in the month year-to-date  in the month in the month in the month year-to-date  in the month in the month	20 744 2.69% 2.69% 54 9,004 0.60% 0.60% 41 744 5.51% 5.51%	22 672 3.27% 2.97% 112 8,129 1.38% 0.97% 43 672 6.40% 5.93%	11 744 1.48% 2.45% 33 9,035 0.37% 0.76% 26 744 3.49% 5.09%	11 720 1.53% 2.22% 27 8,779 0.31% 0.65% 18 720 2.50% 4.44%	21 744 2.82% 2.35% 51 9,037 0.56% 0.63% 36 744 4.84% 4.53%	46 720 6.39% 3.02% 107 8,742 1.22% 0.73% 61 720 8.47% 5.18%	39 744 5.24% 3.34% 92 9,083 1.01% 0.77% 54 744 7.26% 5.48%	20 744 2.69% 3.26% 31 9,088 0.34% 0.72% 33 744 4.44% 5.35%	33 720 4.58% 3.40% 63 8,776 0.72% 0.72% 35 720 4.86% 5.30%	14 744 1.88% 3.25% 30 9,021 0.33% 0.68% 22 744 2.96% 5.06%	27 720 3.75% 3.29% 235 8,700 2.70% 0.86% 33 720 4.58% 5.01%	7 744 0.94% 3.09%  14 8,916 0.16% 0.80%  10 744 1.34% 4.70% 0.80

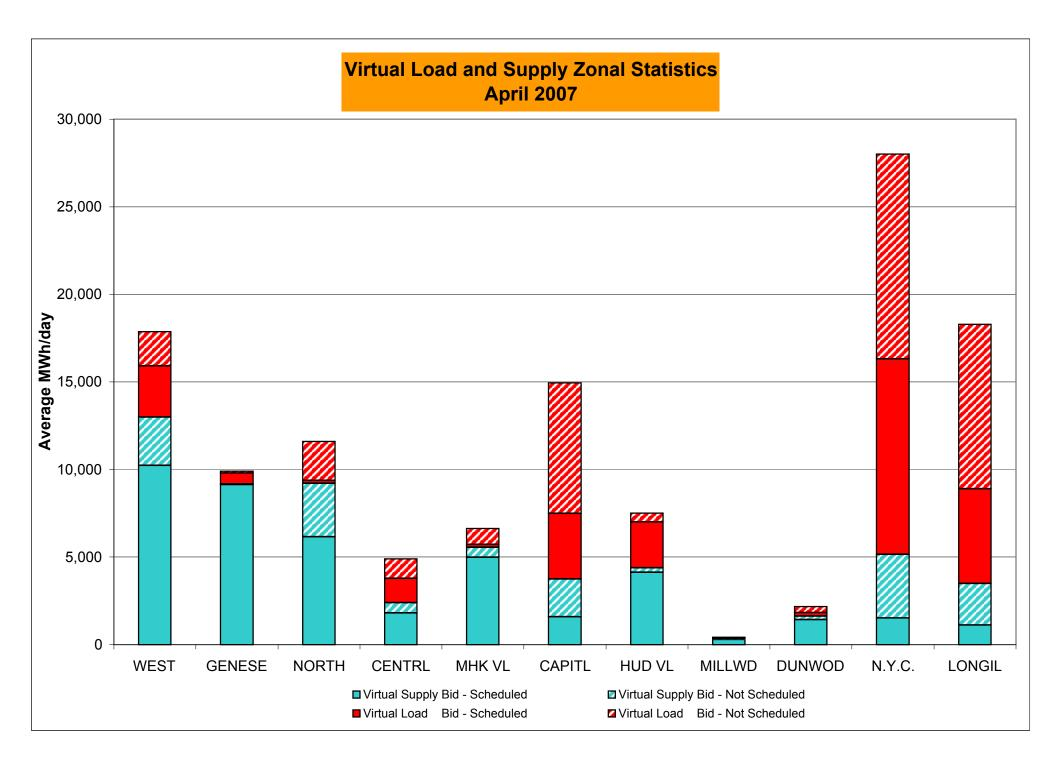
<sup>\*</sup> Calendar days from reservation date.





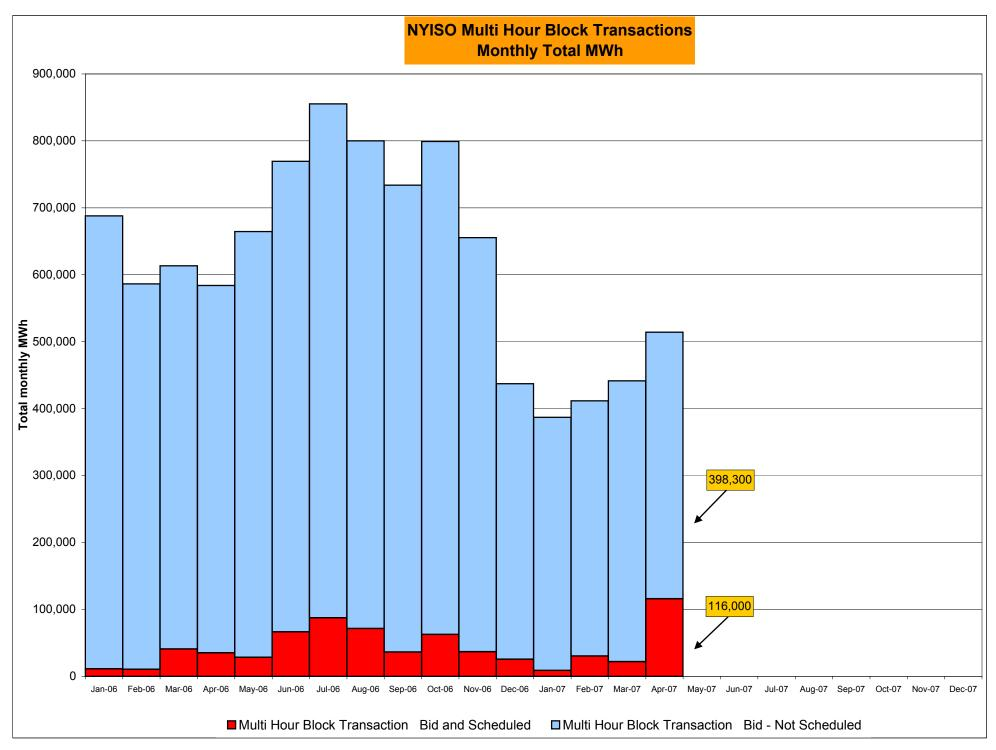
<sup>\*</sup> Calendar days from reservation date.





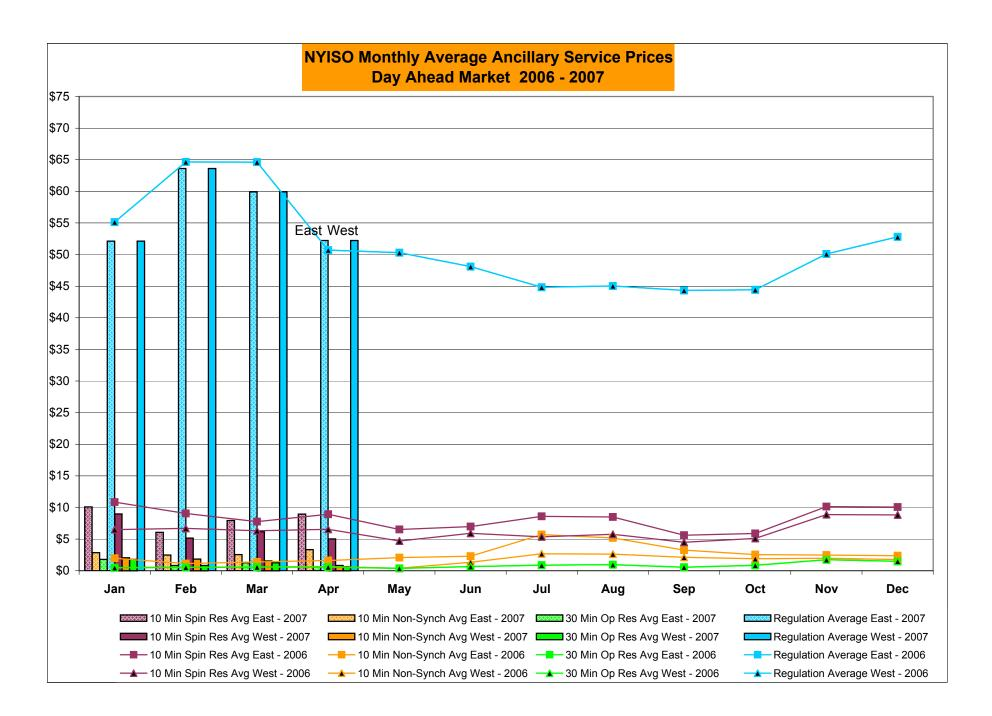
Market Monitoring
Prepared: 5/2/2007 11:30

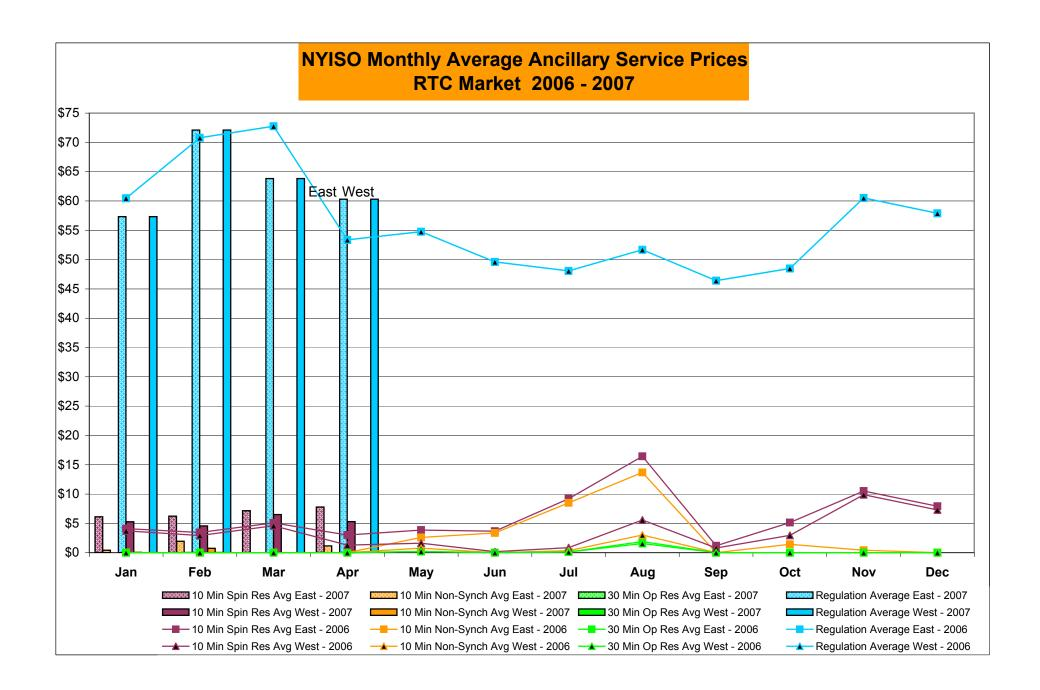
		Virtual L	oad Rid	Virtual Su	innly Rid			Virtual I	oad Bid	Virtual Co	upply Bid			Virtual I	oad Bid	Virtual Su	ınnly Rid
		VIIIuai L	Not	Virtual St	Not			VIIIuai L	Not	virtuai St	Not		1	VIIIuai I	Not	Viituai St	Not
Zone	Date	Scheduled	Scheduled	Scheduled	Scheduled	Zone	Date	Scheduled		Scheduled	Scheduled	Zone	Date	Scheduled	Scheduled	Scheduled	Scheduled
WEST	Jan-07	5,737	974	9,006	1,063	MHK VL	Jan-07	125	952	7,872	450	DUNWOD				2,560	131
WEST	Feb-07	6,545	2,261	8,207	2,278	WITH VL	Feb-07	120	952	8,339	452	DOMWOD	Feb-07	431		2,300	292
	Mar-07	4,370	947	6,751	3,223		Mar-07	50	905	6,386	653		Mar-07	632		1,168	92
	Apr-07	2,928	1,952	10,240	2,743		Apr-07	152		4,990			Apr-07	195		1,416	209
	May-07	2,020	1,002	10,240	2,7 10		May-07	102	012	4,000	0.2		May-07	100	001	1,410	200
	Jun-07						Jun-07						Jun-07				
	Jul-07						Jul-07						Jul-07				
	Aug-07						Aug-07						Aug-07				
	Sep-07						Sep-07						Sep-07				
	Oct-07						Oct-07						Oct-07				
	Nov-07					Nov-	Nov-07						Nov-07				
	Dec-07						Dec-07						Dec-07				
	'	•	•										Dec-07			•	
GENESE		1,034	109	8,201	68	CAPITL	Jan-07	4,704		2,189		N.Y.C.	Jan-07			2,811	3,033
	Feb-07	1,264	45	8,050	113		Feb-07	5,507	6,247	1,636	1,785		Feb-07			1,243	4,469
	Mar-07	787	107	7,282	48		Mar-07	3,735		1,886	1,601		Mar-07	10,921		2,369	4,287
	Apr-07	631	96	9,131	36		Apr-07	3,735	7,457	1,585	2,168		Apr-07	11,159	11,688	1,519	3,640
	May-07						May-07						May-07				
	Jun-07						Jun-07						Jun-07				
	Jul-07						Jul-07						Jul-07				
	Aug-07						Aug-07						Aug-07				
	Sep-07						Sep-07						Sep-07				
	Oct-07						Oct-07						Oct-07				
	Nov-07					Nov-0							Nov-07				
	Dec-07						Dec-07						Dec-07				
NORTH	Jan-07	176	2,309	5,826	1,619	HUD VL	Jan-07	1,714	668	9,364	440	LONGIL	Jan-07	5,703	6,929	2,063	2,518
NOITH	Feb-07	103	2,381	5,185	2,539	HOD VL	Feb-07	1,714		11,559	1,461	LONGIL	Feb-07	6,854		757	3,293
	Mar-07	110	2,339	5,994	3,760		Mar-07	2,492	725	5,372	500		Mar-07	5,924	7,765	1,029	3,059
	Apr-07	173	2,224	6,158	3,047		Apr-07	2,624	509	4,137	239		Apr-07	5,414		1,121	2,364
	May-07	170	2,227	0,100	0,047		May-07	2,024	000	4,107	200		May-07	0,414	0,000	1,121	2,001
	Jun-07						Jun-07						Jun-07				
	Jul-07						Jul-07						Jul-07				
	Aug-07						Aug-07						Aug-07				
	Sep-07						Sep-07						Sep-07				
	Oct-07						Oct-07						Oct-07				
	Nov-07						Nov-07						Nov-07				
	Dec-07						Dec-07						Dec-07				
CENTRL	Jan-07	1,085	1,116		568	MILLWD		313		1,787	2	NYISO	Jan-07			54,863	12,649
	Feb-07	1,539	1,214	4,350	450		Feb-07	344	4	1,032	7		Feb-07	44,727		52,580	17,137
	Mar-07	1,211	1,139	2,746	888		Mar-07	328	16		11		Mar-07	30,559		41,644	18,122
	Apr-07	1,377	1,120	1,803	597		Apr-07	89	21	301	1		Apr-07	28,476	35,722	42,401	15,616
	May-07						May-07						May-07				
	Jun-07						Jun-07						Jun-07				
	Jul-07						Jul-07						Jul-07				
	Aug-07						Aug-07						Aug-07				
	Sep-07						Sep-07						Sep-07				
	Oct-07 Nov-07						Oct-07 Nov-07						Oct-07 Nov-07				

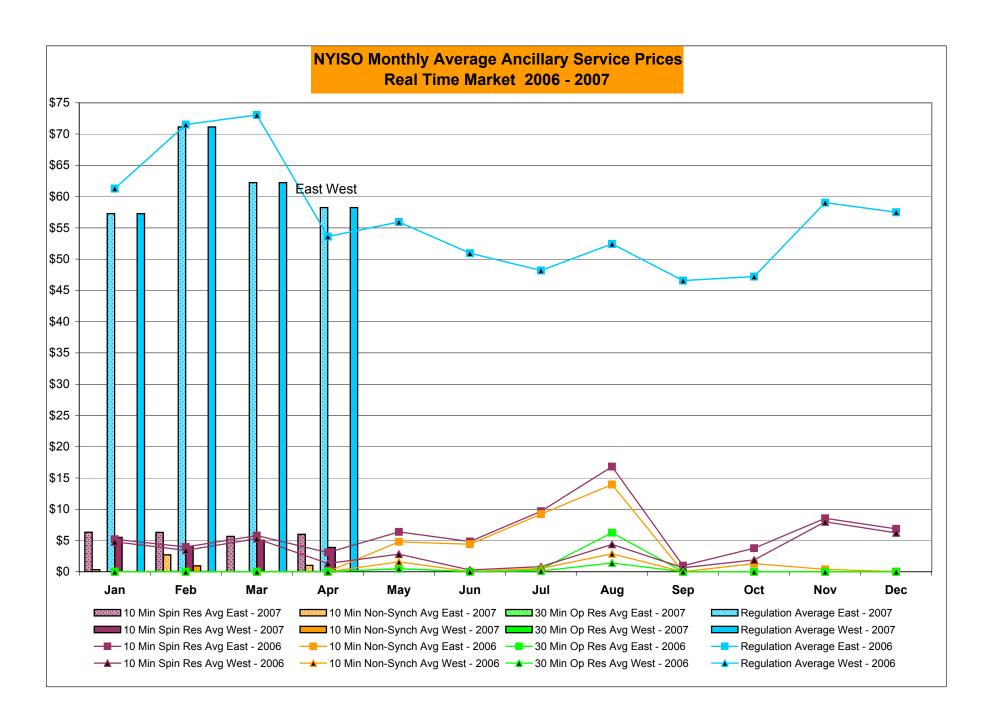


Market Monitoring Prepared: 5/3/2007 10:15

4-W



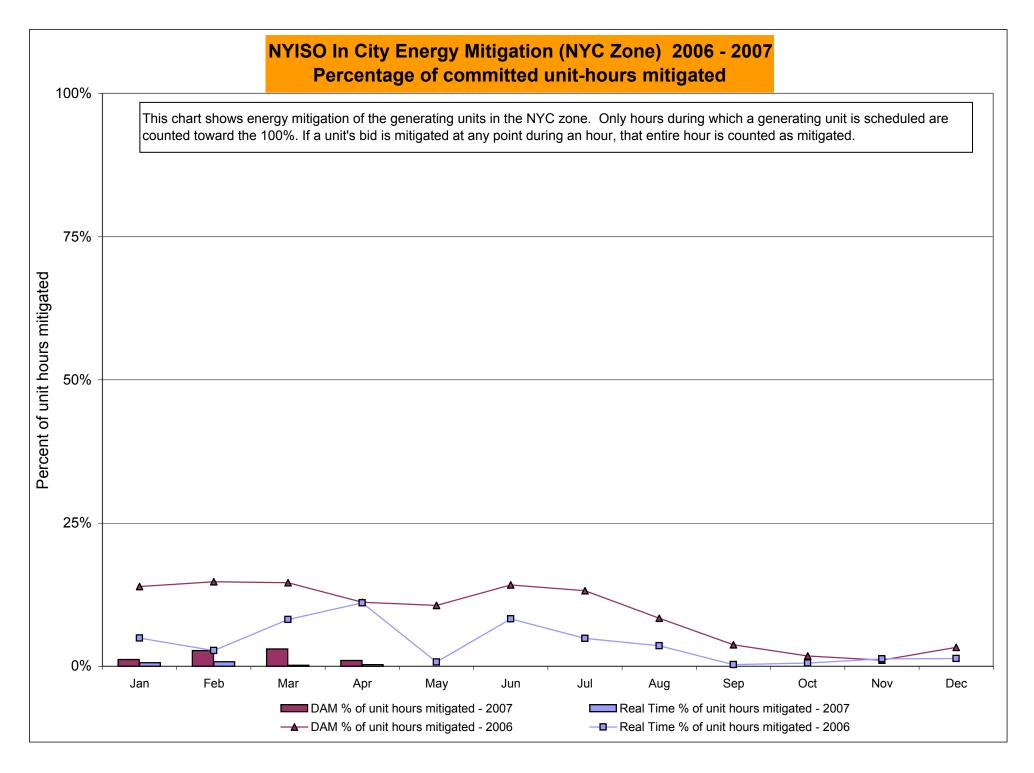


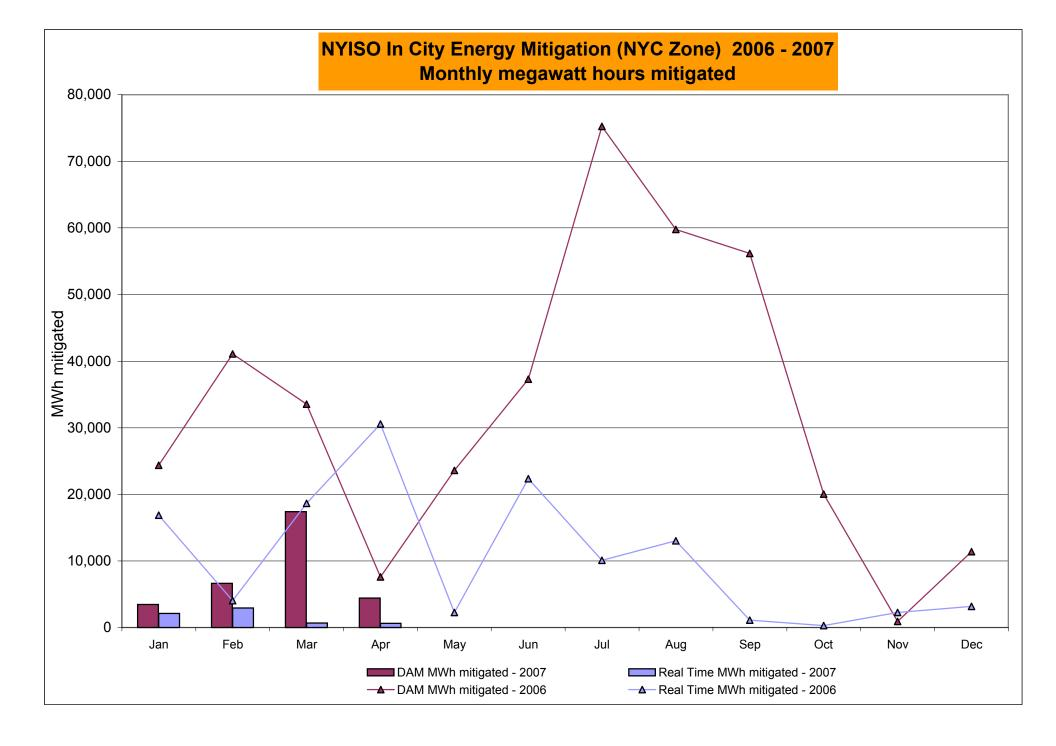


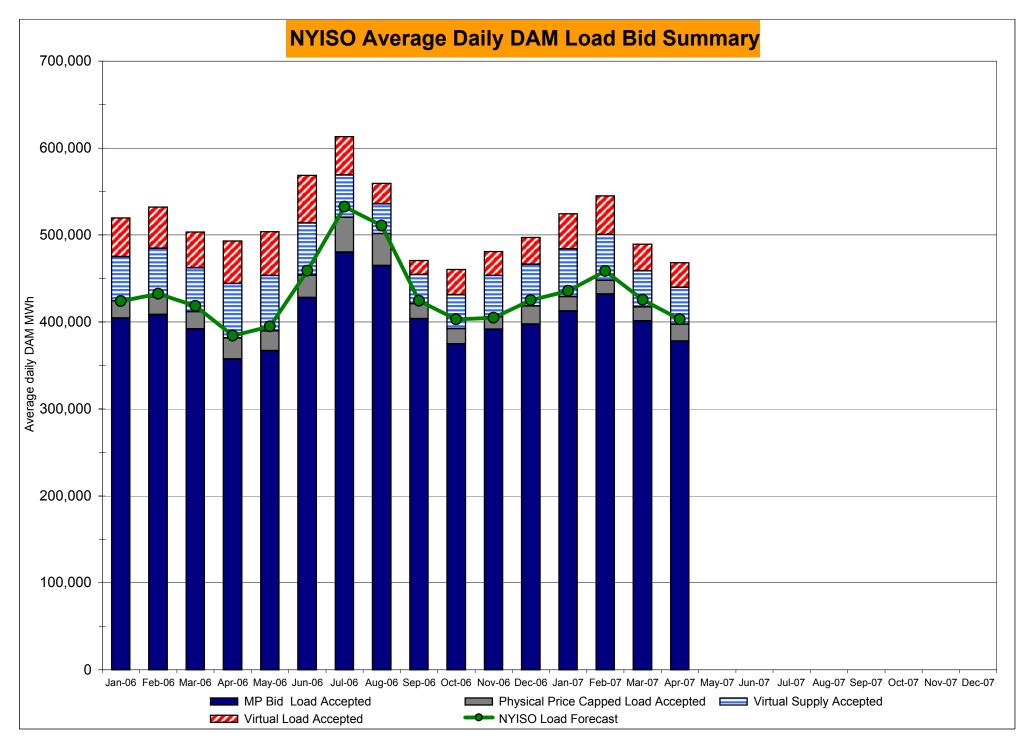
#### NYISO Markets Ancillary Services Statistics - Unweighted Price (\$/MWH)

		111100	mainoto 7 ti	iomary our	TIOUC GLALI	Stics - Oliw	orgintou i	100 (4/11/1	<del>•••</del>			
2007	<u>January</u>	<u>February</u>	<u>March</u>	<u>April</u>	<u>May</u>	<u>June</u>	<u>July</u>	August	September	October	November	December
Day Ahead Market		· <u>······</u>	<u> </u>			· <u></u>				·		·
10 Min Spin East	10.10	6.08	7.94	8.95								
10 Min Spin West	8.97	5.17	6.18	5.03								
10 Min Non Synch East	2.87	2.49	2.56	3.35								
10 Min Non Synch West	2.06	1.85	1.53	0.84								
30 Min East	1.79	0.85	1.26	0.64								
30 Min West	1.79	0.85	1.26	0.64								
	52.12	63.61	59.92	52.22								
Regulation East												
Regulation West	52.12	63.61	59.92	52.22								
RTC Market												
10 Min Spin East	6.12	6.23	7.17	7.77								
10 Min Spin West	5.26	4.57	6.49	5.29								
10 Min Non Synch East	0.41	1.94	0.00	1.16								
10 Min Non Synch West	0.05	0.75	0.00	0.00								
30 Min East	0.00	0.04	0.00	0.00								
30 Min West				0.00								
	0.00	0.04	0.00									
Regulation East	57.33	72.11	63.84	60.31								
Regulation West	57.33	72.11	63.84	60.31								
Real Time Market												
10 Min Spin East	6.32	6.30	5.66	5.98								
10 Min Spin West	5.51	4.10	5.04	3.89								
10 Min Non Synch East	0.34	2.72	0.00	1.01								
· ·												
10 Min Non Synch West	0.01	0.95	0.00	0.00								
30 Min East	0.00	0.05	0.00	0.00								
30 Min West	0.00	0.05	0.00	0.00								
Regulation East	57.26	71.13	62.24	58.23								
Regulation West	57.26	71.13	62.24	58.23								
<u> </u>												
-	January	February	March	April	Mav	June	July	August	September	October	November	December
2006	<u>January</u>	<u>February</u>	March	<u>April</u>	<u>May</u>	<u>June</u>	<u>July</u>	August	September	<u>October</u>	November	<u>December</u>
2006 Day Ahead Market	-								•			
2006 <u>Day Ahead Market</u> 10 Min Spin East	10.86	9.06	7.76	8.94	6.52	6.98	8.60	8.50	5.62	5.90	10.14	10.07
2006  Day Ahead Market  10 Min Spin East  10 Min Spin West	10.86 6.50	9.06 6.70	7.76 6.32	8.94 6.56	6.52 4.71	6.98 5.92	8.60 5.37	8.50 5.76	5.62 4.49	5.90 5.11	10.14 8.89	10.07 8.82
2006  Day Ahead Market  10 Min Spin East  10 Min Spin West  10 Min Non Synch East	10.86 6.50 1.97	9.06 6.70 1.15	7.76 6.32 1.39	8.94 6.56 1.63	6.52 4.71 2.07	6.98 5.92 2.31	8.60 5.37 5.71	8.50 5.76 5.19	5.62 4.49 3.25	5.90 5.11 2.55	10.14 8.89 2.48	10.07 8.82 2.38
2006  Day Ahead Market  10 Min Spin East  10 Min Spin West  10 Min Non Synch East  10 Min Non Synch West	10.86 6.50 1.97 0.50	9.06 6.70 1.15 0.56	7.76 6.32 1.39 0.62	8.94 6.56 1.63 0.66	6.52 4.71 2.07 0.40	6.98 5.92 2.31 1.34	8.60 5.37 5.71 2.69	8.50 5.76 5.19 2.64	5.62 4.49 3.25 2.13	5.90 5.11 2.55 1.90	10.14 8.89 2.48 1.97	10.07 8.82 2.38 1.76
2006  Day Ahead Market  10 Min Spin East  10 Min Spin West  10 Min Non Synch East  10 Min Non Synch West  30 Min East	10.86 6.50 1.97 0.50 0.48	9.06 6.70 1.15 0.56 0.52	7.76 6.32 1.39 0.62 0.59	8.94 6.56 1.63 0.66 0.58	6.52 4.71 2.07 0.40 0.38	6.98 5.92 2.31 1.34 0.66	8.60 5.37 5.71 2.69 0.89	8.50 5.76 5.19 2.64 0.95	5.62 4.49 3.25 2.13 0.56	5.90 5.11 2.55 1.90 0.87	10.14 8.89 2.48 1.97 1.74	10.07 8.82 2.38 1.76 1.49
2006  Day Ahead Market  10 Min Spin East  10 Min Spin West  10 Min Non Synch East  10 Min Non Synch West  30 Min East  30 Min West	10.86 6.50 1.97 0.50 0.48 0.48	9.06 6.70 1.15 0.56 0.52 0.52	7.76 6.32 1.39 0.62 0.59 0.59	8.94 6.56 1.63 0.66 0.58 0.58	6.52 4.71 2.07 0.40 0.38 0.38	6.98 5.92 2.31 1.34 0.66 0.66	8.60 5.37 5.71 2.69 0.89 0.89	8.50 5.76 5.19 2.64 0.95 0.95	5.62 4.49 3.25 2.13 0.56 0.56	5.90 5.11 2.55 1.90 0.87 0.87	10.14 8.89 2.48 1.97 1.74	10.07 8.82 2.38 1.76 1.49 1.49
2006  Day Ahead Market  10 Min Spin East  10 Min Spin West  10 Min Non Synch East  10 Min Non Synch West  30 Min East  30 Min West  Regulation East	10.86 6.50 1.97 0.50 0.48 0.48 55.13	9.06 6.70 1.15 0.56 0.52 0.52 64.65	7.76 6.32 1.39 0.62 0.59 0.59 64.62	8.94 6.56 1.63 0.66 0.58 0.58 50.71	6.52 4.71 2.07 0.40 0.38 0.38 50.30	6.98 5.92 2.31 1.34 0.66 0.66 48.10	8.60 5.37 5.71 2.69 0.89 0.89 44.83	8.50 5.76 5.19 2.64 0.95 0.95 45.04	5.62 4.49 3.25 2.13 0.56 0.56 44.34	5.90 5.11 2.55 1.90 0.87 0.87 44.43	10.14 8.89 2.48 1.97 1.74 1.74 50.11	10.07 8.82 2.38 1.76 1.49 1.49 52.81
2006  Day Ahead Market  10 Min Spin East  10 Min Spin West  10 Min Non Synch East  10 Min Non Synch West  30 Min East  30 Min West	10.86 6.50 1.97 0.50 0.48 0.48	9.06 6.70 1.15 0.56 0.52 0.52	7.76 6.32 1.39 0.62 0.59 0.59	8.94 6.56 1.63 0.66 0.58 0.58	6.52 4.71 2.07 0.40 0.38 0.38	6.98 5.92 2.31 1.34 0.66 0.66	8.60 5.37 5.71 2.69 0.89 0.89	8.50 5.76 5.19 2.64 0.95 0.95	5.62 4.49 3.25 2.13 0.56 0.56	5.90 5.11 2.55 1.90 0.87 0.87	10.14 8.89 2.48 1.97 1.74	10.07 8.82 2.38 1.76 1.49 1.49
2006  Day Ahead Market  10 Min Spin East  10 Min Spin West  10 Min Non Synch East  10 Min Non Synch West  30 Min East  30 Min West  Regulation East  Regulation West	10.86 6.50 1.97 0.50 0.48 0.48 55.13	9.06 6.70 1.15 0.56 0.52 0.52 64.65	7.76 6.32 1.39 0.62 0.59 0.59 64.62	8.94 6.56 1.63 0.66 0.58 0.58 50.71	6.52 4.71 2.07 0.40 0.38 0.38 50.30	6.98 5.92 2.31 1.34 0.66 0.66 48.10	8.60 5.37 5.71 2.69 0.89 0.89 44.83	8.50 5.76 5.19 2.64 0.95 0.95 45.04	5.62 4.49 3.25 2.13 0.56 0.56 44.34	5.90 5.11 2.55 1.90 0.87 0.87 44.43	10.14 8.89 2.48 1.97 1.74 1.74 50.11	10.07 8.82 2.38 1.76 1.49 1.49 52.81
2006  Day Ahead Market  10 Min Spin East  10 Min Spin West  10 Min Non Synch East  10 Min Non Synch West  30 Min East  30 Min West  Regulation East  Regulation West	10.86 6.50 1.97 0.50 0.48 0.48 55.13	9.06 6.70 1.15 0.56 0.52 0.52 64.65 64.65	7.76 6.32 1.39 0.62 0.59 0.59 64.62 64.62	8.94 6.56 1.63 0.66 0.58 0.58 50.71 50.71	6.52 4.71 2.07 0.40 0.38 0.38 50.30 50.30	6.98 5.92 2.31 1.34 0.66 0.66 48.10 48.10	8.60 5.37 5.71 2.69 0.89 0.89 44.83 44.83	8.50 5.76 5.19 2.64 0.95 0.95 45.04	5.62 4.49 3.25 2.13 0.56 0.56 44.34 44.34	5.90 5.11 2.55 1.90 0.87 0.87 44.43 44.43	10.14 8.89 2.48 1.97 1.74 1.74 50.11	10.07 8.82 2.38 1.76 1.49 1.49 52.81
2006  Day Ahead Market  10 Min Spin East 10 Min Spin West 10 Min Non Synch East 10 Min Non Synch West 30 Min East 30 Min West Regulation East Regulation West  RTC Market 10 Min Spin East	10.86 6.50 1.97 0.50 0.48 0.48 55.13 55.13	9.06 6.70 1.15 0.56 0.52 0.52 64.65 64.65	7.76 6.32 1.39 0.62 0.59 0.59 64.62 64.62	8.94 6.56 1.63 0.66 0.58 0.58 50.71 50.71	6.52 4.71 2.07 0.40 0.38 0.38 50.30 50.30	6.98 5.92 2.31 1.34 0.66 0.66 48.10 48.10	8.60 5.37 5.71 2.69 0.89 0.89 44.83 44.83	8.50 5.76 5.19 2.64 0.95 0.95 45.04 45.04	5.62 4.49 3.25 2.13 0.56 0.56 44.34 44.34	5.90 5.11 2.55 1.90 0.87 0.87 44.43 44.43	10.14 8.89 2.48 1.97 1.74 1.74 50.11 50.11	10.07 8.82 2.38 1.76 1.49 1.49 52.81 52.81
2006  Day Ahead Market  10 Min Spin East 10 Min Spin West 10 Min Non Synch East 10 Min Non Synch West 30 Min East 30 Min West Regulation East Regulation West  RTC Market 10 Min Spin East 10 Min Spin West	10.86 6.50 1.97 0.50 0.48 0.48 55.13 55.13	9.06 6.70 1.15 0.56 0.52 0.52 64.65 64.65	7.76 6.32 1.39 0.62 0.59 0.59 64.62 64.62	8.94 6.56 1.63 0.66 0.58 0.58 50.71 50.71	6.52 4.71 2.07 0.40 0.38 0.38 50.30 50.30	6.98 5.92 2.31 1.34 0.66 0.66 48.10 48.10	8.60 5.37 5.71 2.69 0.89 0.89 44.83 44.83	8.50 5.76 5.19 2.64 0.95 0.95 45.04 45.04	5.62 4.49 3.25 2.13 0.56 0.56 44.34 44.34	5.90 5.11 2.55 1.90 0.87 0.87 44.43 44.43	10.14 8.89 2.48 1.97 1.74 1.74 50.11 50.11	10.07 8.82 2.38 1.76 1.49 1.49 52.81 52.81
2006  Day Ahead Market  10 Min Spin East  10 Min Spin West  10 Min Non Synch East  10 Min Non Synch West  30 Min East  30 Min West  Regulation East  Regulation West  PTC Market  10 Min Spin West  10 Min Spin West  10 Min Spin West	10.86 6.50 1.97 0.50 0.48 0.48 55.13 55.13	9.06 6.70 1.15 0.56 0.52 0.52 64.65 64.65	7.76 6.32 1.39 0.62 0.59 0.59 64.62 64.62 5.07 4.59 0.00	8.94 6.56 1.63 0.66 0.58 0.58 50.71 50.71 3.00 1.28 0.01	6.52 4.71 2.07 0.40 0.38 0.38 50.30 50.30 3.86 1.60 2.60	6.98 5.92 2.31 1.34 0.66 0.66 48.10 48.10 3.65 0.18 3.36	8.60 5.37 5.71 2.69 0.89 0.89 44.83 44.83	8.50 5.76 5.19 2.64 0.95 0.95 45.04 45.04	5.62 4.49 3.25 2.13 0.56 0.56 44.34 44.34	5.90 5.11 2.55 1.90 0.87 0.87 44.43 44.43 5.12 2.96 1.43	10.14 8.89 2.48 1.97 1.74 1.74 50.11 50.11	10.07 8.82 2.38 1.76 1.49 1.49 52.81 52.81
2006  Day Ahead Market  10 Min Spin East  10 Min Spin West  10 Min Non Synch East  10 Min Non Synch West  30 Min East  30 Min West  Regulation East  Regulation West  PTC Market  10 Min Spin East  10 Min Spin West  10 Min Non Synch East  10 Min Non Synch East  10 Min Non Synch West	10.86 6.50 1.97 0.50 0.48 0.48 55.13 55.13	9.06 6.70 1.15 0.56 0.52 0.52 64.65 64.65	7.76 6.32 1.39 0.62 0.59 0.59 64.62 64.62 5.07 4.59 0.00	8.94 6.56 1.63 0.66 0.58 0.58 50.71 50.71 3.00 1.28 0.01 0.00	6.52 4.71 2.07 0.40 0.38 0.38 50.30 50.30 3.86 1.60 2.60 0.77	6.98 5.92 2.31 1.34 0.66 0.66 48.10 48.10 3.65 0.18 3.36	8.60 5.37 5.71 2.69 0.89 0.89 44.83 44.83 9.19 0.85 8.48 0.32	8.50 5.76 5.19 2.64 0.95 0.95 45.04 45.04 16.44 5.56 13.68 3.01	5.62 4.49 3.25 2.13 0.56 0.56 44.34 44.34 1.17 0.79 0.00 0.00	5.90 5.11 2.55 1.90 0.87 0.87 44.43 44.43 5.12 2.96 1.43 0.01	10.14 8.89 2.48 1.97 1.74 1.74 50.11 50.11 10.52 9.87 0.40 0.00	10.07 8.82 2.38 1.76 1.49 1.49 52.81 52.81 7.93 7.30 0.01 0.00
2006  Day Ahead Market  10 Min Spin East  10 Min Spin West  10 Min Non Synch East  10 Min Non Synch West  30 Min East  30 Min West  Regulation East  Regulation West  Regulation West  10 Min Spin East  10 Min Spin West  10 Min Spin West  10 Min Non Synch East  10 Min Non Synch East  10 Min Non Synch West  30 Min East	10.86 6.50 1.97 0.50 0.48 0.48 55.13 55.13 4.10 3.71 0.02 0.00	9.06 6.70 1.15 0.56 0.52 0.52 64.65 64.65	7.76 6.32 1.39 0.62 0.59 0.59 64.62 64.62 5.07 4.59 0.00 0.00	8.94 6.56 1.63 0.66 0.58 0.58 50.71 50.71 3.00 1.28 0.01 0.00	6.52 4.71 2.07 0.40 0.38 0.38 50.30 50.30 3.86 1.60 2.60 0.77 0.19	6.98 5.92 2.31 1.34 0.66 0.66 48.10 48.10 3.65 0.18 3.36 0.00 0.00	8.60 5.37 5.71 2.69 0.89 0.89 44.83 44.83 9.19 0.85 8.48 0.32 0.11	8.50 5.76 5.19 2.64 0.95 0.95 45.04 45.04 16.44 5.56 13.68 3.01 1.90	5.62 4.49 3.25 2.13 0.56 0.56 44.34 44.34 1.17 0.79 0.00 0.00	5.90 5.11 2.55 1.90 0.87 0.87 44.43 44.43 5.12 2.96 1.43 0.01 0.00	10.14 8.89 2.48 1.97 1.74 1.74 50.11 50.11 10.52 9.87 0.40 0.00	10.07 8.82 2.38 1.76 1.49 1.49 52.81 52.81 7.93 7.30 0.01 0.00
2006  Day Ahead Market  10 Min Spin East  10 Min Spin West  10 Min Non Synch East  10 Min Non Synch West  30 Min East  30 Min West  Regulation East  Regulation West  RTC Market  10 Min Spin East  10 Min Spin West  10 Min Spin West  10 Min Non Synch East  10 Min Non Synch East  10 Min Non Synch West  30 Min East  30 Min East	10.86 6.50 1.97 0.50 0.48 0.48 55.13 55.13 4.10 3.71 0.02 0.00 0.00	9.06 6.70 1.15 0.56 0.52 0.52 64.65 64.65 3.44 2.93 0.01 0.00 0.00	7.76 6.32 1.39 0.62 0.59 0.59 64.62 64.62 5.07 4.59 0.00 0.00	8.94 6.56 1.63 0.66 0.58 0.58 50.71 50.71 3.00 1.28 0.01 0.00 0.00	6.52 4.71 2.07 0.40 0.38 0.38 50.30 50.30 3.86 1.60 2.60 0.77 0.19 0.19	6.98 5.92 2.31 1.34 0.66 0.66 48.10 48.10 3.65 0.18 3.36 0.00 0.00	8.60 5.37 5.71 2.69 0.89 0.89 44.83 44.83 9.19 0.85 8.48 0.32 0.11 0.11	8.50 5.76 5.19 2.64 0.95 0.95 45.04 45.04 16.44 5.56 13.68 3.01 1.90 1.57	5.62 4.49 3.25 2.13 0.56 0.56 44.34 44.34 1.17 0.79 0.00 0.00 0.00	5.90 5.11 2.55 1.90 0.87 0.87 44.43 44.43 5.12 2.96 1.43 0.01 0.00 0.00	10.14 8.89 2.48 1.97 1.74 1.74 50.11 50.11 10.52 9.87 0.40 0.00 0.00	10.07 8.82 2.38 1.76 1.49 52.81 52.81 7.93 7.30 0.01 0.00 0.00
2006  Day Ahead Market  10 Min Spin East  10 Min Spin West  10 Min Non Synch East  10 Min Non Synch West  30 Min East  30 Min East  Regulation East Regulation West  RTC Market  10 Min Spin East  10 Min Spin West  10 Min Spin West  10 Min Non Synch East  10 Min Non Synch East  10 Min Non Synch West  30 Min East  30 Min East  Regulation East	10.86 6.50 1.97 0.50 0.48 0.48 55.13 55.13 4.10 3.71 0.02 0.00 0.00 0.00 60.46	9.06 6.70 1.15 0.56 0.52 0.52 64.65 64.65 3.44 2.93 0.01 0.00 0.00 70.79	7.76 6.32 1.39 0.62 0.59 0.59 64.62 64.62 5.07 4.59 0.00 0.00 0.00 72.76	8.94 6.56 1.63 0.66 0.58 0.58 50.71 50.71 3.00 1.28 0.01 0.00 0.00 0.00 53.37	6.52 4.71 2.07 0.40 0.38 0.38 50.30 50.30 3.86 1.60 2.60 0.77 0.19 0.19 54.76	6.98 5.92 2.31 1.34 0.66 0.66 48.10 48.10 3.65 0.18 3.36 0.00 0.00 0.00 49.60	8.60 5.37 5.71 2.69 0.89 0.89 44.83 44.83 9.19 0.85 8.48 0.32 0.11 0.11 48.08	8.50 5.76 5.19 2.64 0.95 0.95 45.04 45.04 16.44 5.56 13.68 3.01 1.90 1.57 51.68	5.62 4.49 3.25 2.13 0.56 0.56 44.34 44.34 1.17 0.79 0.00 0.00 0.00 0.00 46.42	5.90 5.11 2.55 1.90 0.87 0.87 44.43 44.43 5.12 2.96 1.43 0.01 0.00 0.00 48.49	10.14 8.89 2.48 1.97 1.74 1.74 50.11 50.11 10.52 9.87 0.40 0.00 0.00 0.00 60.52	10.07 8.82 2.38 1.76 1.49 1.49 52.81 52.81 7.93 7.30 0.01 0.00 0.00 0.00 57.91
2006  Day Ahead Market  10 Min Spin East  10 Min Spin West  10 Min Non Synch East  10 Min Non Synch West  30 Min East  30 Min West  Regulation East  Regulation West  RTC Market  10 Min Spin East  10 Min Spin West  10 Min Spin West  10 Min Non Synch East  10 Min Non Synch East  10 Min Non Synch West  30 Min East  30 Min East	10.86 6.50 1.97 0.50 0.48 0.48 55.13 55.13 4.10 3.71 0.02 0.00 0.00	9.06 6.70 1.15 0.56 0.52 0.52 64.65 64.65	7.76 6.32 1.39 0.62 0.59 0.59 64.62 64.62 5.07 4.59 0.00 0.00	8.94 6.56 1.63 0.66 0.58 0.58 50.71 50.71 3.00 1.28 0.01 0.00 0.00	6.52 4.71 2.07 0.40 0.38 0.38 50.30 50.30 3.86 1.60 2.60 0.77 0.19 0.19	6.98 5.92 2.31 1.34 0.66 0.66 48.10 48.10 3.65 0.18 3.36 0.00 0.00	8.60 5.37 5.71 2.69 0.89 0.89 44.83 44.83 9.19 0.85 8.48 0.32 0.11 0.11	8.50 5.76 5.19 2.64 0.95 0.95 45.04 45.04 16.44 5.56 13.68 3.01 1.90 1.57	5.62 4.49 3.25 2.13 0.56 0.56 44.34 44.34 1.17 0.79 0.00 0.00 0.00	5.90 5.11 2.55 1.90 0.87 0.87 44.43 44.43 5.12 2.96 1.43 0.01 0.00 0.00	10.14 8.89 2.48 1.97 1.74 1.74 50.11 50.11 10.52 9.87 0.40 0.00 0.00	10.07 8.82 2.38 1.76 1.49 52.81 52.81 7.93 7.30 0.01 0.00 0.00
2006  Day Ahead Market  10 Min Spin East  10 Min Spin West  10 Min Non Synch East  10 Min Non Synch West  30 Min East  30 Min West  Regulation East  Regulation West  RTC Market  10 Min Spin East  10 Min Spin West  10 Min Non Synch East  10 Min Non Synch East  10 Min Non Synch West  30 Min East  30 Min West  Regulation East  Regulation East  Regulation East  Regulation West	10.86 6.50 1.97 0.50 0.48 0.48 55.13 55.13 4.10 3.71 0.02 0.00 0.00 0.00 60.46	9.06 6.70 1.15 0.56 0.52 0.52 64.65 64.65 3.44 2.93 0.01 0.00 0.00 70.79	7.76 6.32 1.39 0.62 0.59 0.59 64.62 64.62 5.07 4.59 0.00 0.00 0.00 72.76	8.94 6.56 1.63 0.66 0.58 0.58 50.71 50.71 3.00 1.28 0.01 0.00 0.00 0.00 53.37	6.52 4.71 2.07 0.40 0.38 0.38 50.30 50.30 3.86 1.60 2.60 0.77 0.19 0.19 54.76	6.98 5.92 2.31 1.34 0.66 0.66 48.10 48.10 3.65 0.18 3.36 0.00 0.00 0.00 49.60	8.60 5.37 5.71 2.69 0.89 0.89 44.83 44.83 9.19 0.85 8.48 0.32 0.11 0.11 48.08	8.50 5.76 5.19 2.64 0.95 0.95 45.04 45.04 16.44 5.56 13.68 3.01 1.90 1.57 51.68	5.62 4.49 3.25 2.13 0.56 0.56 44.34 44.34 1.17 0.79 0.00 0.00 0.00 0.00 46.42	5.90 5.11 2.55 1.90 0.87 0.87 44.43 44.43 5.12 2.96 1.43 0.01 0.00 0.00 48.49	10.14 8.89 2.48 1.97 1.74 1.74 50.11 50.11 10.52 9.87 0.40 0.00 0.00 0.00 60.52	10.07 8.82 2.38 1.76 1.49 1.49 52.81 52.81 7.93 7.30 0.01 0.00 0.00 0.00 57.91
2006  Day Ahead Market  10 Min Spin East  10 Min Spin West  10 Min Non Synch East  10 Min Non Synch West  30 Min East  30 Min West  Regulation East  Regulation West  RTC Market  10 Min Spin East  10 Min Spin West  10 Min Spin West  10 Min Non Synch East  10 Min Non Synch East  10 Min Non Synch West  30 Min East  30 Min East  Regulation East  Regulation East  Regulation West	10.86 6.50 1.97 0.50 0.48 0.48 55.13 55.13 4.10 3.71 0.02 0.00 0.00 0.00 60.46 60.46	9.06 6.70 1.15 0.56 0.52 0.52 64.65 64.65 3.44 2.93 0.01 0.00 0.00 70.79 70.79	7.76 6.32 1.39 0.62 0.59 0.59 64.62 64.62 5.07 4.59 0.00 0.00 0.00 72.76 72.76	8.94 6.56 1.63 0.66 0.58 0.58 50.71 50.71 3.00 1.28 0.01 0.00 0.00 0.00 53.37 53.37	6.52 4.71 2.07 0.40 0.38 0.38 50.30 50.30 3.86 1.60 2.60 0.77 0.19 0.19 54.76 54.76	6.98 5.92 2.31 1.34 0.66 0.66 48.10 48.10 3.65 0.18 3.36 0.00 0.00 0.00 49.60	8.60 5.37 5.71 2.69 0.89 0.89 44.83 44.83 9.19 0.85 8.48 0.32 0.11 0.11 48.08 48.08	8.50 5.76 5.19 2.64 0.95 0.95 45.04 45.04 16.44 5.56 13.68 3.01 1.90 1.57 51.68 51.68	5.62 4.49 3.25 2.13 0.56 0.56 44.34 44.34 1.17 0.79 0.00 0.00 0.00 0.00 46.42 46.42	5.90 5.11 2.55 1.90 0.87 0.87 44.43 44.43 5.12 2.96 1.43 0.01 0.00 0.00 48.49 48.49	10.14 8.89 2.48 1.97 1.74 1.74 50.11 50.11 10.52 9.87 0.40 0.00 0.00 0.00 60.52 60.52	10.07 8.82 2.38 1.76 1.49 1.49 52.81 52.81 7.93 7.30 0.01 0.00 0.00 0.00 57.91 57.91
2006  Day Ahead Market  10 Min Spin East  10 Min Spin West  10 Min Non Synch East  10 Min Non Synch West  30 Min East  30 Min East  Regulation East Regulation West  RTC Market  10 Min Spin East  10 Min Spin West  10 Min Spin West  10 Min Non Synch East  10 Min Non Synch East  10 Min Non Synch West  30 Min East  30 Min West  Regulation East  Regulation East  Regulation West  Regulation West  Real Time Market  10 Min Spin East	10.86 6.50 1.97 0.50 0.48 0.48 55.13 55.13 4.10 3.71 0.02 0.00 0.00 0.00 60.46 60.46	9.06 6.70 1.15 0.56 0.52 0.52 64.65 64.65 3.44 2.93 0.01 0.00 0.00 70.79 70.79	7.76 6.32 1.39 0.62 0.59 0.59 64.62 64.62 5.07 4.59 0.00 0.00 0.00 72.76 72.76	8.94 6.56 1.63 0.66 0.58 0.58 50.71 50.71 3.00 1.28 0.01 0.00 0.00 0.00 53.37 53.37	6.52 4.71 2.07 0.40 0.38 0.38 50.30 50.30 3.86 1.60 2.60 0.77 0.19 0.19 54.76 54.76	6.98 5.92 2.31 1.34 0.66 0.66 48.10 48.10 3.65 0.18 3.36 0.00 0.00 49.60 49.60	8.60 5.37 5.71 2.69 0.89 0.89 44.83 44.83 9.19 0.85 8.48 0.32 0.11 0.11 48.08 48.08	8.50 5.76 5.19 2.64 0.95 0.95 45.04 45.04 16.44 5.56 13.68 3.01 1.90 1.57 51.68 51.68	5.62 4.49 3.25 2.13 0.56 0.56 44.34 44.34 1.17 0.79 0.00 0.00 0.00 0.00 46.42 46.42	5.90 5.11 2.55 1.90 0.87 0.87 44.43 44.43 5.12 2.96 1.43 0.01 0.00 0.00 48.49 48.49	10.14 8.89 2.48 1.97 1.74 1.74 50.11 50.11 10.52 9.87 0.40 0.00 0.00 0.00 60.52 60.52	10.07 8.82 2.38 1.76 1.49 1.49 52.81 52.81 7.93 7.30 0.01 0.00 0.00 0.00 57.91 57.91
2006  Day Ahead Market  10 Min Spin East  10 Min Spin West  10 Min Non Synch East  10 Min Non Synch West  30 Min East  30 Min East  Regulation East Regulation West  RTC Market  10 Min Spin East  10 Min Spin West  10 Min Spin West  10 Min Non Synch East  10 Min Non Synch East  10 Min Non Synch West  30 Min East  30 Min East  30 Min West  Regulation East  Regulation West  Regulation West  Regulation Fast  Regulation West  Real Time Market  10 Min Spin East  10 Min Spin East	10.86 6.50 1.97 0.50 0.48 0.48 55.13 55.13 4.10 3.71 0.02 0.00 0.00 0.00 60.46 60.46	9.06 6.70 1.15 0.56 0.52 0.52 64.65 64.65 3.44 2.93 0.01 0.00 0.00 70.79 70.79	7.76 6.32 1.39 0.62 0.59 0.59 64.62 64.62 5.07 4.59 0.00 0.00 0.00 72.76 72.76 5.78 5.30	8.94 6.56 1.63 0.66 0.58 0.58 50.71 50.71 3.00 1.28 0.01 0.00 0.00 0.00 53.37 53.37	6.52 4.71 2.07 0.40 0.38 0.38 50.30 50.30 3.86 1.60 2.60 0.77 0.19 0.19 54.76 54.76	6.98 5.92 2.31 1.34 0.66 0.66 48.10 48.10 3.65 0.18 3.36 0.00 0.00 49.60 49.60	8.60 5.37 5.71 2.69 0.89 0.89 44.83 44.83 9.19 0.85 8.48 0.32 0.11 0.11 48.08 48.08	8.50 5.76 5.19 2.64 0.95 0.95 45.04 45.04 16.44 5.56 13.68 3.01 1.90 1.57 51.68 51.68	5.62 4.49 3.25 2.13 0.56 0.56 44.34 44.34 1.17 0.79 0.00 0.00 0.00 0.00 46.42 46.42	5.90 5.11 2.55 1.90 0.87 0.87 44.43 44.43 5.12 2.96 1.43 0.01 0.00 0.00 48.49 48.49	10.14 8.89 2.48 1.97 1.74 1.74 50.11 50.11 10.52 9.87 0.40 0.00 0.00 0.00 60.52 60.52	10.07 8.82 2.38 1.76 1.49 1.49 52.81 52.81 7.93 7.30 0.01 0.00 0.00 0.00 57.91 57.91
2006  Day Ahead Market  10 Min Spin East  10 Min Spin West  10 Min Non Synch East  10 Min Non Synch West  30 Min East  30 Min East  Regulation East Regulation West  RTC Market  10 Min Spin East  10 Min Spin West  10 Min Non Synch East  10 Min Non Synch East  10 Min Non Synch East  30 Min West  Regulation East  Regulation East  Regulation East  Regulation East  Regulation West  Regulation West  Real Time Market  10 Min Spin West  10 Min Spin West  10 Min Spin West	10.86 6.50 1.97 0.50 0.48 0.48 55.13 55.13 4.10 3.71 0.02 0.00 0.00 0.00 60.46 60.46	9.06 6.70 1.15 0.56 0.52 0.52 64.65 64.65 3.44 2.93 0.01 0.00 0.00 70.79 70.79	7.76 6.32 1.39 0.62 0.59 0.59 64.62 64.62 5.07 4.59 0.00 0.00 0.00 72.76 72.76 5.78 5.30 0.00	8.94 6.56 1.63 0.66 0.58 0.58 50.71 50.71 3.00 1.28 0.01 0.00 0.00 53.37 53.37	6.52 4.71 2.07 0.40 0.38 0.38 50.30 50.30 3.86 1.60 2.60 0.77 0.19 0.19 54.76 54.76	6.98 5.92 2.31 1.34 0.66 0.66 48.10 48.10 3.65 0.18 3.36 0.00 0.00 49.60 49.60 4.84 0.28 4.40	8.60 5.37 5.71 2.69 0.89 0.89 44.83 44.83 9.19 0.85 8.48 0.32 0.11 0.11 48.08 48.08	8.50 5.76 5.19 2.64 0.95 0.95 45.04 45.04 16.44 5.56 13.68 3.01 1.90 1.57 51.68 51.68	5.62 4.49 3.25 2.13 0.56 0.56 44.34 44.34 1.17 0.79 0.00 0.00 0.00 0.00 46.42 46.42	5.90 5.11 2.55 1.90 0.87 0.87 44.43 44.43 5.12 2.96 1.43 0.01 0.00 0.00 48.49 48.49 3.76 1.89 1.30	10.14 8.89 2.48 1.97 1.74 1.74 50.11 50.11 10.52 9.87 0.40 0.00 0.00 60.52 60.52 8.55 7.98 0.39	10.07 8.82 2.38 1.76 1.49 1.49 52.81 52.81 7.93 7.30 0.01 0.00 0.00 0.00 57.91 57.91
2006  Day Ahead Market  10 Min Spin East  10 Min Spin West  10 Min Non Synch East  10 Min Non Synch West  30 Min East  30 Min West  Regulation East Regulation West  To Min Spin East  10 Min Spin West  10 Min Spin West  10 Min Non Synch East  10 Min Non Synch East  10 Min Non Synch East  10 Min West  Regulation East  Regulation West  Regulation West  Regulation West  Regulation West  Regulation West  Regulation West  10 Min Spin East  10 Min Spin East  10 Min Spin East	10.86 6.50 1.97 0.50 0.48 0.48 55.13 55.13 4.10 3.71 0.02 0.00 0.00 60.46 60.46	9.06 6.70 1.15 0.56 0.52 0.52 64.65 64.65 3.44 2.93 0.01 0.00 0.00 70.79 70.79	7.76 6.32 1.39 0.62 0.59 0.59 64.62 64.62 5.07 4.59 0.00 0.00 0.00 72.76 72.76 5.78 5.30 0.00 0.00	8.94 6.56 1.63 0.66 0.58 0.58 50.71 50.71 3.00 1.28 0.01 0.00 0.00 0.00 53.37 53.37	6.52 4.71 2.07 0.40 0.38 0.38 50.30 50.30 3.86 1.60 2.60 0.77 0.19 0.19 54.76 54.76	6.98 5.92 2.31 1.34 0.66 0.66 48.10 48.10 3.65 0.18 3.36 0.00 0.00 49.60 49.60	8.60 5.37 5.71 2.69 0.89 0.89 44.83 44.83 9.19 0.85 8.48 0.32 0.11 0.11 48.08 48.08	8.50 5.76 5.19 2.64 0.95 0.95 45.04 45.04 16.44 5.56 13.68 3.01 1.90 1.57 51.68 51.68 16.81 4.37 13.94 2.86	5.62 4.49 3.25 2.13 0.56 0.56 44.34 44.34 1.17 0.79 0.00 0.00 0.00 0.00 46.42 46.42 0.98 0.63 0.00 0.00	5.90 5.11 2.55 1.90 0.87 0.87 44.43 44.43 5.12 2.96 1.43 0.01 0.00 0.00 48.49 48.49 3.76 1.89 1.30 0.01	10.14 8.89 2.48 1.97 1.74 1.74 50.11 50.11 10.52 9.87 0.40 0.00 0.00 60.52 60.52 8.55 7.98 0.39 0.00	10.07 8.82 2.38 1.76 1.49 1.49 52.81 52.81 7.93 7.30 0.01 0.00 0.00 57.91 57.91
2006  Day Ahead Market  10 Min Spin East  10 Min Spin West  10 Min Non Synch East  10 Min Non Synch West  30 Min East  30 Min West  Regulation East Regulation West  PTC Market  10 Min Spin West  10 Min Spin West  10 Min Non Synch East  10 Min Non Synch East  10 Min Non Synch West  30 Min East  30 Min West  Regulation East Regulation West  Regulation West  Regulation Synch West  10 Min Spin West  10 Min Spin West  10 Min Spin East  10 Min Spin Sest  10 Min Spin West	10.86 6.50 1.97 0.50 0.48 0.48 55.13 55.13 4.10 3.71 0.02 0.00 0.00 60.46 60.46	9.06 6.70 1.15 0.56 0.52 0.52 64.65 64.65 3.44 2.93 0.01 0.00 0.00 70.79 70.79 3.96 3.43 0.00 0.00	7.76 6.32 1.39 0.62 0.59 0.59 64.62 64.62 5.07 4.59 0.00 0.00 0.00 72.76 72.76 5.78 5.30 0.00 0.00 0.00	8.94 6.56 1.63 0.66 0.58 0.58 50.71 50.71 3.00 1.28 0.01 0.00 0.00 53.37 53.37	6.52 4.71 2.07 0.40 0.38 0.38 50.30 50.30 3.86 1.60 2.60 0.77 0.19 0.19 54.76 54.76	6.98 5.92 2.31 1.34 0.66 0.66 48.10 48.10 3.65 0.18 3.36 0.00 0.00 0.00 49.60 49.60 4.84 0.28 4.40 0.02 0.02	8.60 5.37 5.71 2.69 0.89 0.89 44.83 44.83 9.19 0.85 8.48 0.32 0.11 0.11 48.08 48.08	8.50 5.76 5.19 2.64 0.95 0.95 45.04 45.04 16.44 5.56 13.68 3.01 1.90 1.57 51.68 51.68	5.62 4.49 3.25 2.13 0.56 0.56 44.34 44.34 1.17 0.79 0.00 0.00 0.00 0.00 46.42 46.42 0.98 0.63 0.00 0.00	5.90 5.11 2.55 1.90 0.87 0.87 44.43 44.43 5.12 2.96 1.43 0.01 0.00 0.00 48.49 48.49 3.76 1.89 1.30 0.01 0.00	10.14 8.89 2.48 1.97 1.74 1.74 50.11 50.11 10.52 9.87 0.40 0.00 0.00 60.52 60.52 8.55 7.98 0.39 0.00 0.00	10.07 8.82 2.38 1.76 1.49 1.49 52.81 52.81 7.93 7.30 0.01 0.00 0.00 57.91 57.91 6.86 6.21 0.02 0.00
2006  Day Ahead Market  10 Min Spin East  10 Min Spin West  10 Min Non Synch East  10 Min Non Synch West  30 Min East  30 Min West  Regulation East  Regulation West  PTC Market  10 Min Spin West  10 Min Spin West  10 Min Non Synch East  10 Min Non Synch West  30 Min West  Regulation East  10 Min Spin West  10 Min Spin West  10 Min Non Synch West  30 Min East  30 Min West  Regulation East  Regulation West  Regulation West  Real Time Market  10 Min Spin East  10 Min Spin East  10 Min Spin West  10 Min Spin West  10 Min Spin West  10 Min Spin West  10 Min Non Synch East  10 Min Non Synch West  30 Min East  30 Min East  30 Min East  30 Min West	10.86 6.50 1.97 0.50 0.48 0.48 55.13 55.13 4.10 3.71 0.02 0.00 0.00 60.46 60.46 5.20 4.78 0.01 0.00 0.00 0.00	9.06 6.70 1.15 0.56 0.52 0.52 64.65 64.65 3.44 2.93 0.01 0.00 0.00 70.79 70.79 3.96 3.43 0.00 0.00 0.00 0.00	7.76 6.32 1.39 0.62 0.59 0.59 64.62 64.62 5.07 4.59 0.00 0.00 0.00 72.76 72.76 5.78 5.30 0.00 0.00 0.00 0.00 0.00	8.94 6.56 1.63 0.66 0.58 0.58 50.71 50.71 3.00 1.28 0.01 0.00 0.00 53.37 53.37 3.07 1.32 0.01 0.00 0.00	6.52 4.71 2.07 0.40 0.38 0.38 50.30 50.30 3.86 1.60 2.60 0.77 0.19 54.76 54.76 6.38 2.82 4.79 1.58 0.49 0.49	6.98 5.92 2.31 1.34 0.66 0.66 48.10 48.10 3.65 0.18 3.36 0.00 0.00 49.60 49.60 49.60 49.60	8.60 5.37 5.71 2.69 0.89 0.89 44.83 44.83 9.19 0.85 8.48 0.32 0.11 0.11 48.08 48.08 9.66 0.81 9.20 0.54 0.37 0.12	8.50 5.76 5.19 2.64 0.95 0.95 45.04 45.04 16.44 5.56 13.68 3.01 1.90 1.57 51.68 51.68 16.81 4.37 13.94 2.86 6.24 1.41	5.62 4.49 3.25 2.13 0.56 0.56 44.34 44.34 1.17 0.79 0.00 0.00 0.00 46.42 46.42 0.98 0.63 0.00 0.00 0.00	5.90 5.11 2.55 1.90 0.87 0.87 44.43 44.43 5.12 2.96 1.43 0.01 0.00 0.00 48.49 48.49 3.76 1.89 1.30 0.01 0.00 0.00 0.00	10.14 8.89 2.48 1.97 1.74 1.74 50.11 50.11 10.52 9.87 0.40 0.00 0.00 60.52 60.52 8.55 7.98 0.39 0.00 0.00	10.07 8.82 2.38 1.76 1.49 1.49 52.81 52.81 7.93 7.30 0.01 0.00 0.00 57.91 57.91 6.86 6.21 0.02 0.00 0.00
2006  Day Ahead Market  10 Min Spin East  10 Min Spin West  10 Min Non Synch East  10 Min Non Synch West  30 Min East  30 Min West  Regulation East  Regulation West  10 Min Spin East  10 Min Spin West  10 Min Spin West  10 Min Non Synch East  10 Min Non Synch West  30 Min East  30 Min West  Regulation East  Regulation East  Regulation West  Regulation West  Regulation West  Regulation West  10 Min Spin East  10 Min Spin East  10 Min Spin East  10 Min Spin West  10 Min Synch East  10 Min Synch West  30 Min East  30 Min East  30 Min West  Regulation East	10.86 6.50 1.97 0.50 0.48 0.48 55.13 55.13 4.10 3.71 0.02 0.00 0.00 60.46 60.46 5.20 4.78 0.01 0.00 0.00 0.00 0.00	9.06 6.70 1.15 0.56 0.52 0.52 64.65 64.65 3.44 2.93 0.01 0.00 0.00 70.79 70.79 3.96 3.43 0.00 0.00 0.00 0.00 0.00 0.00 0.00	7.76 6.32 1.39 0.62 0.59 0.59 64.62 64.62 5.07 4.59 0.00 0.00 0.00 72.76 72.76 5.78 5.30 0.00 0.00 0.00 0.00 0.00 0.00 0.00	8.94 6.56 1.63 0.66 0.58 0.58 50.71 50.71 3.00 1.28 0.01 0.00 0.00 53.37 53.37 3.07 1.32 0.01 0.00 0.00 0.00 0.00 0.00	6.52 4.71 2.07 0.40 0.38 0.38 50.30 50.30 50.30 3.86 1.60 2.60 0.77 0.19 0.19 54.76 54.76 6.38 2.82 4.79 1.58 0.49 0.49 55.93	6.98 5.92 2.31 1.34 0.66 0.66 48.10 48.10 3.65 0.18 3.36 0.00 0.00 49.60 49.60 49.60 49.60 49.60 49.60 49.60 50.28 4.40 0.02 0.02 0.01 50.95	8.60 5.37 5.71 2.69 0.89 0.89 44.83 44.83 9.19 0.85 8.48 0.32 0.11 0.11 48.08 48.08 9.66 0.81 9.20 0.54 0.37 0.12 48.17	8.50 5.76 5.19 2.64 0.95 0.95 45.04 45.04 16.44 5.56 13.68 3.01 1.90 1.57 51.68 51.68 16.81 4.37 13.94 2.86 6.24 1.41 52.42	5.62 4.49 3.25 2.13 0.56 0.56 44.34 44.34  1.17 0.79 0.00 0.00 0.00 0.00 46.42 46.42  0.98 0.63 0.00 0.00 0.00 0.00 0.00 0.00 0.00	5.90 5.11 2.55 1.90 0.87 0.87 44.43 44.43 5.12 2.96 1.43 0.01 0.00 0.00 48.49 48.49 3.76 1.89 1.30 0.01 0.00 0.	10.14 8.89 2.48 1.97 1.74 1.74 50.11 50.11 10.52 9.87 0.40 0.00 0.00 60.52 60.52 8.55 7.98 0.39 0.00 0.00 0.00 0.00 0.00	10.07 8.82 2.38 1.76 1.49 1.49 52.81 52.81 7.93 7.30 0.01 0.00 0.00 57.91 57.91 6.86 6.21 0.02 0.00 0.00 0.00 0.00 0.00
2006  Day Ahead Market  10 Min Spin East  10 Min Spin West  10 Min Non Synch East  10 Min Non Synch West  30 Min East  30 Min West  Regulation East  Regulation West  PTC Market  10 Min Spin West  10 Min Spin West  10 Min Non Synch East  10 Min Non Synch West  30 Min West  Regulation East  10 Min Spin West  10 Min Spin West  10 Min Non Synch West  30 Min East  30 Min West  Regulation East  Regulation West  Regulation West  Real Time Market  10 Min Spin East  10 Min Spin East  10 Min Spin West  10 Min Spin West  10 Min Spin West  10 Min Spin West  10 Min Non Synch East  10 Min Non Synch West  30 Min East  30 Min East  30 Min East  30 Min West	10.86 6.50 1.97 0.50 0.48 0.48 55.13 55.13 4.10 3.71 0.02 0.00 0.00 60.46 60.46 5.20 4.78 0.01 0.00 0.00 0.00	9.06 6.70 1.15 0.56 0.52 0.52 64.65 64.65 3.44 2.93 0.01 0.00 0.00 70.79 70.79 3.96 3.43 0.00 0.00 0.00 0.00	7.76 6.32 1.39 0.62 0.59 0.59 64.62 64.62 5.07 4.59 0.00 0.00 0.00 72.76 72.76 5.78 5.30 0.00 0.00 0.00 0.00 0.00	8.94 6.56 1.63 0.66 0.58 0.58 50.71 50.71 3.00 1.28 0.01 0.00 0.00 53.37 53.37 3.07 1.32 0.01 0.00 0.00	6.52 4.71 2.07 0.40 0.38 0.38 50.30 50.30 3.86 1.60 2.60 0.77 0.19 54.76 54.76 6.38 2.82 4.79 1.58 0.49 0.49	6.98 5.92 2.31 1.34 0.66 0.66 48.10 48.10 3.65 0.18 3.36 0.00 0.00 49.60 49.60 49.60 49.60	8.60 5.37 5.71 2.69 0.89 0.89 44.83 44.83 9.19 0.85 8.48 0.32 0.11 0.11 48.08 48.08 9.66 0.81 9.20 0.54 0.37 0.12	8.50 5.76 5.19 2.64 0.95 0.95 45.04 45.04 16.44 5.56 13.68 3.01 1.90 1.57 51.68 51.68 16.81 4.37 13.94 2.86 6.24 1.41	5.62 4.49 3.25 2.13 0.56 0.56 44.34 44.34 1.17 0.79 0.00 0.00 0.00 46.42 46.42 0.98 0.63 0.00 0.00 0.00	5.90 5.11 2.55 1.90 0.87 0.87 44.43 44.43 5.12 2.96 1.43 0.01 0.00 0.00 48.49 48.49 3.76 1.89 1.30 0.01 0.00 0.00 0.00	10.14 8.89 2.48 1.97 1.74 1.74 50.11 50.11 10.52 9.87 0.40 0.00 0.00 60.52 60.52 8.55 7.98 0.39 0.00 0.00	10.07 8.82 2.38 1.76 1.49 1.49 52.81 52.81 7.93 7.30 0.01 0.00 0.00 57.91 57.91 6.86 6.21 0.02 0.00 0.00

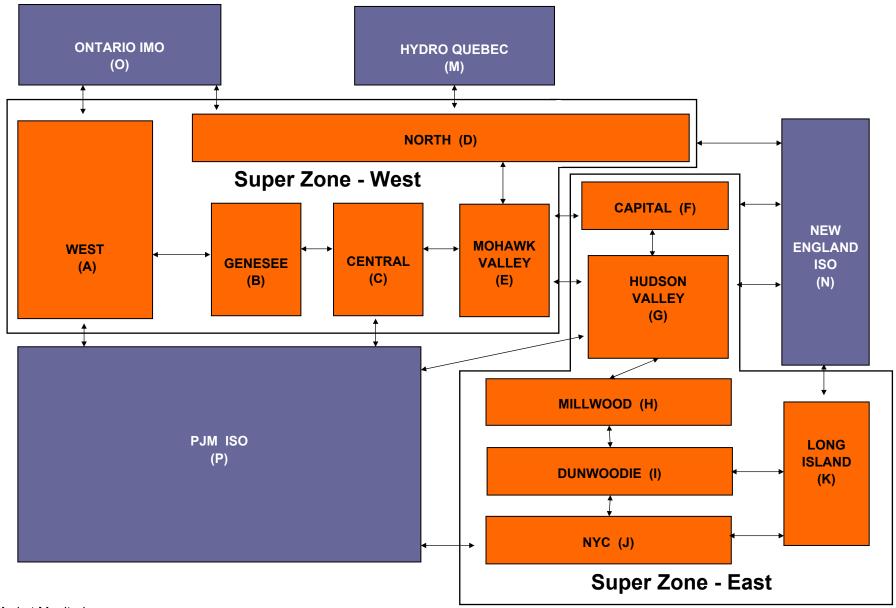
Market Monitoring Prepared 5/8/2007 11:45







# NYISO LBMP ZONES

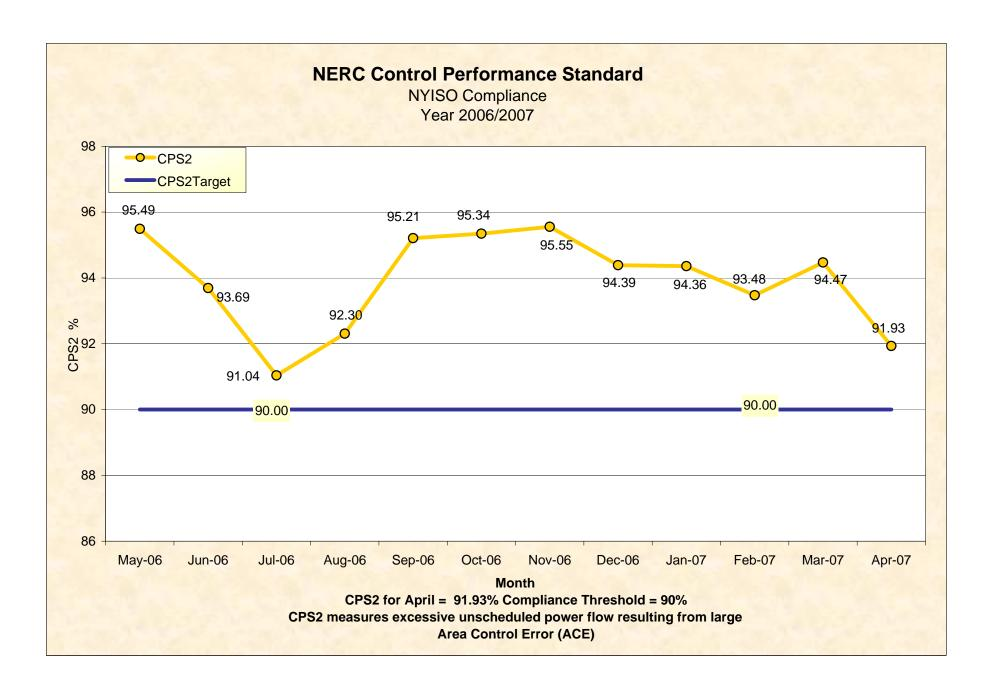


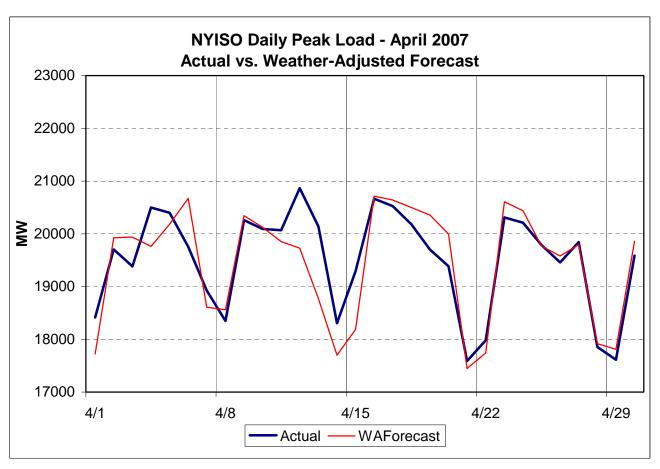
Market Monitoring
Prepared: 4/23/2007 14:30

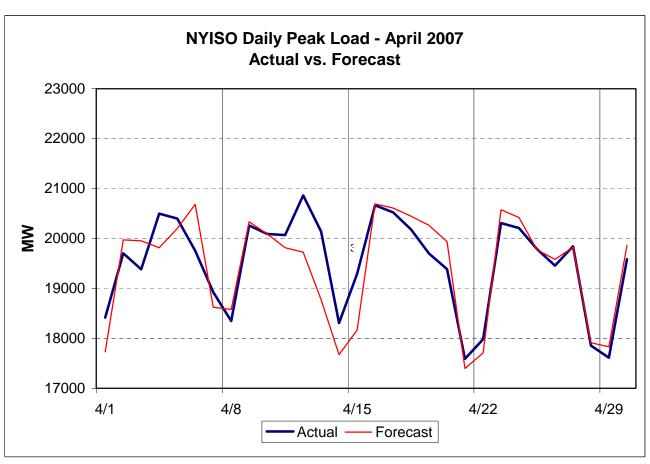
#### **Billing Codes for Chart 4-C**

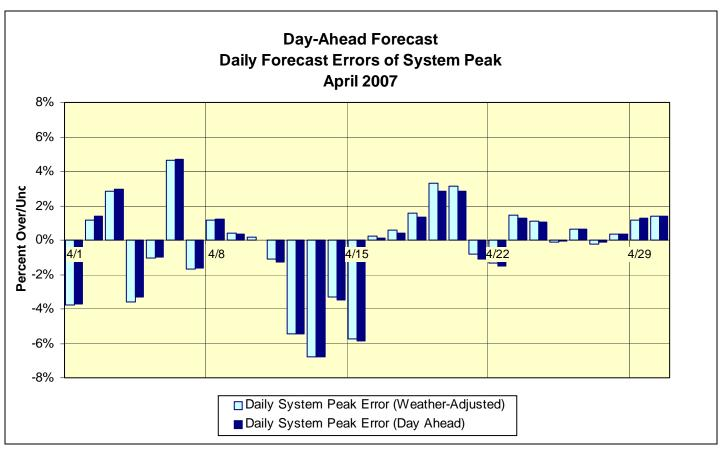
Chart 4-C Category Name	Billing Code	Billing Category Name
	0.4000	D 1 1 10///00 D11 D

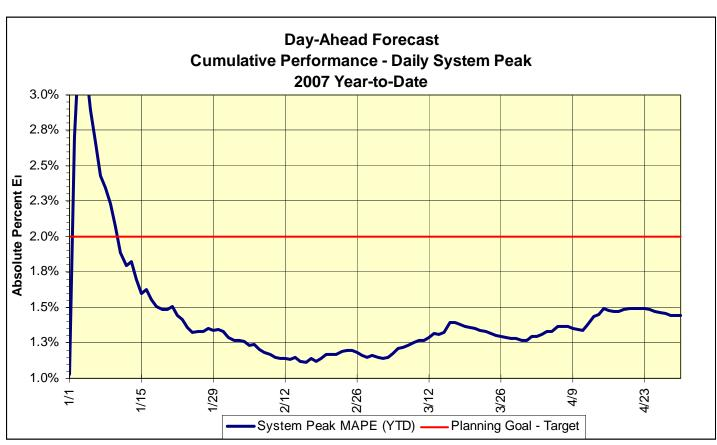
Chart 4-C Category Name	Billing Code	Billing Category Name
Bid Production Cost Guarantee Balancing	81203	Balancing NYISO Bid Production Cost Guarantee - Internal Units
Bid Production Cost Guarantee Balancing	81204	Balancing NYISO Bid Production Cost Guarantee - External Units
Bid Production Cost Guarantee Balancing	81205	Balancing NYISO Bid Production Cost Guarantee Expenditure due to Curtailed Imports
Bid Production Cost Guarantee Balancing	81208	Balancing NYISO Bid Production Cost Guarantee - Internal Units
Bid Production Cost Guarantee Balancing	81209	Balancing NYISO Bid Production Cost Guarantee - External Units
Bid Production Cost Guarantee Balancing	81213	Balancing NYISO Bid Production Cost Guarantee Expenditure due to Curtailed Imports
Bid Production Cost Guarantee DAM	81201	DAM NYISO Bid Production Cost Guarantee - Internal Units
Bid Production Cost Guarantee DAM	81202	DAM NYISO Bid Production Cost Guarantee - External Units
Bid Production Cost Guarantee DAM	81206	DAM NYISO Bid Production Cost Guarantee - Internal Units
Bid Production Cost Guarantee DAM	81207	DAM NYISO Bid Production Cost Guarantee - External Units
Bid Production Cost Guarantee DAM Virtual	81501	DAM Virtual Bid Production Cost Guarantee
DAM Contract Balancing	81315	DAM Contract Balancing
DAM Contract Balancing	81317	DAM Contract Balancing
Local Reliability Balancing	81002	Balancing Local Reliability Bid Production Cost Guarantee
Local Reliability DAM	81001	DAM Local Reliability Bid Production Cost Guarantee
NYISO Cost of Operations	80901	NYISO Cost Of Operations
NYISO Cost of Operations	80902	NYISO Cost Of Operations
NYISO Cost of Operations	83501	NYISO Cost Of Operations
NYISO Cost of Operations	83502	NYISO Cost Of Operations
Residuals Balancing	81302	Balancing Market Energy Residual
Residuals Balancing	81304	Balancing Market Loss Residual
Residuals Balancing	81305	Balancing Market Congestion Balancing
Residuals Balancing	81306	Emergency Energy Purchases
Residuals Balancing	81307	Emergency Energy Sales
Residuals Balancing	81309	Balancing Market Energy Residual
Residuals Balancing	81311	Balancing Market Loss Residual
Residuals Balancing	81312	Balancing Market Congestion Balancing
Residuals Balancing	81313	Emergency Energy Purchases
Residuals Balancing	81314	Emergency Energy Sales
Residuals DAM	81301	Day Ahead Market Energy Residual
Residuals DAM	81303	Day Ahead Market Loss Residual
Residuals DAM	81308	Day Ahead Market Energy Residual
Residuals DAM	81310	Day Ahead Market Loss Residual











# March 2007 Detailed Budget vs. Actual Results

	ANNUAL AMOUNTS						YTD AMOUNTS AS OF 03/31/07					
Cost Category		Original <u>Budget</u>		Year-End Projection		<u>Variance</u>		Original <u>Budget</u>		<u>Actuals</u>		riance
Capital	\$	4.4	\$	3.2	\$	(1.2)	\$	1.1	\$	1.4	\$	0.3
Salaries & Benefits	\$	50.6	\$	50.5	\$	(0.1)	\$	12.7	\$	12.1	\$	(0.6)
Professional Fees (including Legal)	\$	32.2	\$	35.3	\$	3.1	\$	8.0	\$	7.8	\$	(0.2)
Building Services	\$	4.0	\$	4.2	\$	0.2	\$	1.0	\$	1.0	\$	-
Computer Services	\$	13.0	\$	14.4	\$	1.4	\$	3.3	\$	3.3	\$	-
Insurance	\$	3.7	\$	3.3	\$	(0.4)	\$	0.9	\$	0.8	\$	(0.1)
Telecommunications	\$	5.0	\$	4.8	\$	(0.2)	\$	1.3	\$	1.0	\$	(0.3)
Other Expenses (BOD, Travel/Trng, NPCC Fees)	\$	5.0	\$	4.2	\$	(0.8)	\$	1.2	\$	0.8	\$	(0.4)
Current Year Needs (excluding FERC Fees)	\$	117.9	\$	119.9	\$	2.0	\$	29.5	\$	28.2	\$	(1.3)
Debt Service from Prior Year Financings	\$	35.4	\$	33.1	\$	(2.3)	\$	11. <u>5</u>	\$	11.5	\$	
Cash Budget (excluding FERC Fees)	\$	153.3	\$	153.0	\$	(0.3)	\$	41.0	\$	39.7	\$	(1.3)
Less: Miscellaneous Revenues	\$	(2.3)	\$	(3.9)	\$	(1.6)	\$	(0.6)	\$	(1.3)	\$	(0.7)
Less: Proceeds from 2007 Budget Debt	\$	(15.0)	\$	(15.0)	\$	-	\$	(9.5)	\$	(9.5)	\$	-
Less: Proceeds from 2006 budget underrun and load overcollections	\$	(5.0)	\$	(5.0)	\$	-	\$	(1.3)	\$	(1.3)	\$	-
Add: Interest on 2007 Budget Debt	\$	0.5	\$	0.6	<u>\$</u>	0.1	\$	0.1	\$		\$	(0.1)
Net Budget Needs (excluding FERC Fees)	\$	131.5	\$	129.7	\$	(1.8)	\$	29.7	\$	27.6	\$	(2.1)
FERC Fees	\$	8.2	\$	8.2	\$		\$	2.1	\$	2.1	\$	-
Rate Schedule #1 Revenue Requirement	\$	139.7	\$	137.9	\$	(1.8)	\$	31.8	\$	29.7	\$	(2.1)



Description		Status and Milestone Deliverables
	Energy Marketplace	Product Enhancements
A767	MIS Enhancements: Comprehensive Bid Management System	<b>Status:</b> The first phase of this multi-phase project was successfully deployed into production on January 16, 2007. The features that were deployed was the replacement of the new load and virtual bidding forms on the new architecture; performance assessment and post-production monitoring is ongoing to ensure desired results were achieved. The team is continuing on requirements and design for the next phase of the project, with a scope of replacing the transaction bidding interfaces as well as the Upload / Download mechanisms for both load and transactions. Deployment of the next phase is targeted for the 4 <sup>th</sup> quarter of 2007.
		<b>Deliverables:</b> This project will upgrade the web-based application structure to replace overlapping applications by allowing common components to support current application functionality and future application functional growth. One of the deliverables will be the implementation of a more flexible and reliable application infrastructure for the market applications. This project is part of a multi-year effort that will lead to a replacement of the Market Information System (MIS) and related bidding and scheduling applications. This project will continue into 2008.
	Enhanced Price	<b>Status:</b> The first phase of this multi-phase project was successfully deployed into production on March 1, 2007. The features deployed will enable the Price Validation team to more effectively track, report, and manage price corrections and reservations. The next phase of the project is in the detailed requirements phase and moving towards a 4 <sup>th</sup> quarter 2007 deployment.
A871	Validation	<b>Deliverables:</b> The NYISO has investigated all known causes of pricing errors, and has taken a systematic approach to determine features and functions that can significantly enhance the price validation process. Product enhancements are proposed to implement proactive price monitoring, improved price reservations, and enhanced price corrections. The project will entail a multi-phase, multi-year implementation of tools to enhance the price monitoring, reservation, and correction processes for the NYISO markets. This project will continue through 2007.
A922	PJM Proxy Bus Pricing	<b>Status:</b> This project has completed the requirements, design, and development phases, and is currently in testing. Approval has been achieved from Market Participants on the necessary rule changes. Software deployment is targeted for the 2 <sup>nd</sup> quarter of 2007 in order to take advantage of trading opportunities during the peak load periods.
	. s resty bus i helity	<b>Deliverables:</b> Design and implementation of changes to the price calculation methodology at the PJM proxy. The change is anticipated to make the pricing at the PJM interface more consistent with actual system operation and is design to increase trading at that proxy.
	Transmission	<b>Status:</b> This project has completed the requirements, design, and development phases, and is currently in testing. Approval has been achieved from Market Participants on the necessary rule changes. Software deployment is targeted for the 2 <sup>nd</sup> quarter of 2007 in order to take advantage of trading opportunities during the peak load periods.
A921	Constraint Pricing	<b>Deliverables:</b> Design and implementation of a Transmission Demand Curve methodology that would limit the impact on prices due to severe shadow costs as a result of transmission constraints. The change is anticipated to eliminate a certain form of price corrections.



	Description	Status and Milestone Deliverables
	Auxiliary Market Pro	
	ICAP Auction	<b>Status:</b> This project is in the requirements and design phases, and is proceeding according to the project schedule. Software deployment is targeted for the latter part of 2007.
A906	Automation – Phase II	<b>Deliverables:</b> Following the implementation of the first phase of the ICAP Auction Automation software project, a certain subset of enhancements are planned to complete the full suite of planned features. The scope of the next phase of the ICAP Auction Automation project will target the automation of the EDRP and SCR resource management.
A857	Demand Response for Ancillary Services	<b>Status:</b> This project is in the detailed requirements phase. Initial planning and requirements documentation is underway; development is expected to initiate in 2007, with implementation targeted for late 2007. A draft functional requirements document has been produced and is being circulated internally for review. Technical design for the end-state solution has proven more difficult that expected, and this point creates a substantial risk to meeting the commitment for a 4 <sup>th</sup> quarter 2007 delivery. Plans are being analyzed to mitigate those risks.
		<b>Deliverables:</b> As directed by the FERC, execution of software changes that will permit the integration of demand side resources ("DSRs") into the NYISO real-time ancillary services and energy markets.
	TCC Marketplace Pr	
	TCC Auction	<b>Status:</b> This project is in a detailed requirements and design phase. An inter-departmental team has been formed to document the detailed use cases necessary to automate the database management functions. The project is targeting to complete the design by the 3 <sup>rd</sup> quarter of 2007, but severe resource constraints on the part of the business owner (Aux. Market Operations) have caused progress on that deliverable to lag the schedule. Plans are being implemented to help mitigate that schedule risk.
A796	Automation – Phase 2	<b>Deliverables:</b> Following the implementation of the first phase of the TCC Auction Automation software project (Automation of the Awards Process), following phases will deliver the Database / Inventory Automation (Phase 2) and Bidding (Phase 3) functionality required to fully automate the TCC markets. An iterative development approach will utilized to provide incremental functional deliverables starting in the second half of 2007, but full development of this phase will not be complete until 2008. Phase 3 will follow in 2008.
	Operations and Relia	ability Product Enhancements
A916	HQ Netting	<b>Status:</b> This project has completed the requirements, design, and development phases, and is currently in testing. Approval has been achieved from Market Participants on the necessary rule changes. Software deployment is targeted for the 2 <sup>nd</sup> quarter of 2007 in order to take advantage of trading opportunities during the peak load periods.
7,710	The Hotting	<b>Deliverables:</b> Implementation of a second proxy bus definition at the Hydro Quebec interface. The software would establish a separate proxy bus for imports and wheel through transactions. This feature is expected to increase the volume of trades at the HQ interface.



_ 	Description	Status and Milestone Deliverables
A843	Integration of OOM and SRE Applications	<b>Status:</b> This project is in a preliminary planning phase; detailed requirements specification will be performed in 2007, with the target to finalize the Concept Design in 2 <sup>nd</sup> quarter and plan for development in 2008. <b>Deliverables:</b> Replacement of the Out of Merit (OOM) and Supplemental Resource Evaluation (SRE) applications used by the control room floor. These applications are currently built upon an unsupported platform (Oracle Forms) and can be design to be more efficient and error prone if they are consolidated into a single suite of application functions.
A862	Controllable Tie Line Additions: Dennison-Cedars Line	Status: This project is an application of the Generic Controllable Tie Line logic deployed for the Cross Sound Cable n 2005. ABB Ranger and MIS model maintenance tasks required for deployment were successfully deployed, on schedule, in October 2006. Approval has been achieved from Market Participants on the necessary rule changes. Operational protocols are being reviewed for implementation.  Deliverables: The Dennison-Cedars Line is a controllable tie line between Zone D in NY and HQT. The project, when implemented, will support both import and export transactions independent of the existing NY/HQT interconnection.
A862	Controllable Tie Line Additions: 1385 Line	Status: This project is an application of the Generic Controllable Tie Line logic deployed in 2005. ABB Ranger and MIS model maintenance tasks required for deployment were successfully deployed, on schedule, in October. Final implementation is dependent upon the availability ISO-NE resources.  Deliverables: The 1385 Line is a controllable tie line between Long Island and New England. The project, when implemented, will support both import and export transactions independent of the existing NY/NE interconnections.
A862	Controllable Tie Line Additions: Project Neptune Line	Status: This project is in the concept development stage. ABB Ranger and MIS model maintenance tasks required for deployment were successfully deployed, on schedule, in October. Approval has been achieved from Market Participants on the necessary rule changes. Full implementation is planned for Q2 2007 to support the commissioning schedule of the Neptune Line.  Deliverables: The Neptune Line is an HVDC line between Long Island and New Jersey. The project, when implemented, will provide an additional external proxy bus on Long Island that is scheduled and priced independent of other external proxies. As a merchant transmission facility, the Neptune Line may require special bidding protocols similar to those that apply to the Cross Sound Cable. Actual requirements beyond the Generic Controllable Tie lines logic are being defined through the concept development effort.



	Description	Status and Milestone Deliverables
	Financial Service Pro	oduct Enhancements
A845	Settlement System Replacement (SSR) /	<b>Status:</b> This project is in the development and testing phase. An iterative development approach has been employed where groups of the billing rules are being ported to the new engine in phases. The project schedule had slipped from the original schedule due to a longer than expected development cycle for the system framework and infrastructure build-out, as well as planned scope expansion resulting from settlements modifications driven by other business critical projects. The project schedule has also been impacted by project activities of the data center migration. Certification of the billing software (Project A885) is a necessary prerequisite for deployment of this project. Assuming successful completion of the dependency projects, the project team is targeting a late 2 <sup>nd</sup> quarter deliverable.
	Billing Engine	<b>Deliverables:</b> Implementation of a rules-based design as a replacement to the settlements engine in the Billing and Accounting System (BAS). Project will leverage technology investment made as part of the Billing Simulator and will lead to a higher performing calculation engine for billing, as well as a more flexible architecture for managing future changes to the settlements processes. This project is part of a multi-year effort to replace the entire billing system including, the invoicing components, web-based reconciliation, and integration of certain credit functions. This project is scheduled to continue into 2008.
A885	Settlements Rules Engine Certification	<b>Status:</b> The joint NYISO and PA Consulting project team is in the process of validating settlement tariff rule implementation. The process entails the development of a reduced model against which the settlement rules are being tested. A limited number of variances have been identified, but significant schedule / compliance risks have not been detected. A detailed internal review of all settlement use cases has identified the need to make certain tariff clarifications in order to remove any ambiguity between the language in the tariff and rules implemented in software. These clarifications have been approved by the Market Participants and the regulatory approval process to execute the necessary tariff modifications is progressing.
		<b>Deliverables:</b> Third party certification (PA Consulting) of the implementation of the rules in the new settlements engine is full compliant with all applicable tariffs. Project is a prerequisite for the Settlements System Replacement (SSR) project.
A893	Web Based Reconciliation Replacement	<b>Status:</b> This project is in the final development and testing phases for the first deliverable. A series of technical conferences and market trial exercise have been held with Market Participants to capture of the highest priority features needed in the new application, as well as understand the desired feature additions. The schedule for this project was accelerated from the original commitment in order to meet Market Participant expectations. A phased delivery schedule is being proposed that will enable delivery of critical performance functions in mid-2007, followed by lower priority features later.
		<b>Deliverables:</b> Following a successful replacement of the settlements engine of the Billing and Accounting System (BAS), the NYISO will continue to leverage the technology investment made as part of that project by replacing the Web Based Reconciliation (WBR) application used to facilitate meter data input to the settlements process. The capabilities of the WBR application are criticized due to their performant as well as query and reporting capabilities.

Enhancements to this capability will help support shorter settlement cycles.



	Description	Status and Milestone Deliverables
	Business Intelligence	e Product Enhancements
	•	<b>Status:</b> This software for delivery of the DSS Pricing Datamart was successfully deployed into product during the last week of March 2007. Market Participant utilization and performance metrics of the new system are being monitored.
A849	DSS Pricing and Operational Data Mart	<b>Deliverables:</b> During recent years, the NYISO has made a significant investment in data warehousing technology through the implementation of the Decision Support System (DSS) to support the NYISO settlements processes. This project will expand the DSS customer base by delivering pricing data that will support the price validation processes and provide greater transparency to the NYISO markets.
	Other NYISO Key Pro	ojects
A775	Consolidate NYISO Offices	<b>Status:</b> Personnel relocation activities have completed that enabled the NYISO to vacate the Washington Avenue and Wolf Road facilities and fully occupy the 2 <sup>nd</sup> , 3 <sup>rd</sup> and 4 <sup>th</sup> floors of the new Krey Corporate Center (KCC) facility. The migration of the data center to the KCC 2 <sup>nd</sup> floor has essentially completed, and the activation of the Alternate Control Center functions at the KCC was completed, on schedule.
		<b>Deliverables:</b> This project seeks to secure ~150,000 square feet of office space to include administrative offices, alternate control center and back-up IT/disaster recovery functionality. Once ready, this facility would enable the migration from former / existing NYISO facilities at Washington Avenue, Wolf Road, and Western Turnpike.

## NYISO REGULATORY FILINGS – April 2007

Apr. 5, 2007	NYISO filing of tariff revisions to incorporate the latest version of the North American Electric Reliability Council's Transmission Loading Relief procedure (ER06-1545-000)
Apr. 5, 2007	NYISO filing of proposed tariff revisions regarding transmission shortage costs to be reflected in the calculation of locational based marginal costs (ER07-720-000)
Apr. 10, 2007	IRC filing of an answer to Duke Energy's request for clarification of Order No. 890 regarding open access transmission tariff reforms (RM05-17-001, RM01-25-001)
Apr. 10, 2007	NYISO joint filing with ISO/RTO Council request for leave to answer Duke Energy's request for clarification and rehearing regarding FERC Order No. 890 (RM05-17-000, RM05-25-000)
Apr. 10-11, 2007	NRG, Dynegy and NYTOs filings of separate motions to intervene regarding NYISO's filing of accounting and billing revisions and black start issues (ER07-644-000)
Apr. 13, 2007	NYISO Section 205 tariff revision filing to establish margin restoration payments and recovery mechanisms for units complying with a specific local reliability rule and request for expedited action (ER07-748-000)
Apr. 13, 2007	Astoria Energy filing of a limited request for rehearing or alternatively to correct erroneous provisions of the 3/15/07 order regarding the dismissal of NYISO's complaint v. Astoria (EL07-18-001)
Apr. 16, 2007	NYISO filing of a request for clarification or rehearing of FERC's 3/15/07 order regarding NYISO's complaint v. Astoria concerning certification of capacity for May 2006 (EL07-18-001)
Apr. 16, 2007	Keyspan filing of a request for clarification or rehearing of FERC's 3/15/07 order regarding NYISO's complaint v. Astoria concerning certification of capacity for May 2006 (EL07-18-001)
Apr. 16, 2007	NYISO filing of the netting bilaterals project status report (ER03-552-015/ER03-984-009)
Apr. 17, 2007	Con Ed filing of a response to NYISO's 3/22/07 answer opposing Con Ed's requested condition on the grounds that it would be retroactive and discriminatory (ER07-543-000)
Apr. 18, 2007	NYISO filing of a notice regarding implementation of the Dennison Scheduled Line (ER07-570-000)

Apr. 19, 2007	NYISO filing of a response to Astoria's protest of NYISO's 2/23/07 request for limited tariff waiver (ER07-590-000)
Apr. 19, 2007	National Grid filing of comments regarding NYISO's 3/29/07 filing of a supplement to its request for privileged treatment of real-time guarantee payment mitigation details (ER06-185-008)
Apr. 25, 2007	NYISO filing of a notice regarding delayed implementation of the Dennison scheduled line (ER07-570-000)
Apr. 25, 2007	NYISO Section 205 filing to revise the method for allocating NYISO operating costs and FERC-assessed fees to customers conducting wheel through transactions (ER07-792-000)
Apr. 25-26, 2007	NRG, NYPA, Keyspan, NYTOs and NYSPSC filings of separate motions to intervene, comment and protest regarding NYISO's proposed tariff revisions concerning margin restoration payments (ER07-748-000)
Apr. 26, 2007	NRG and NYTOs filing of separate motions to intervene regarding NYISO's 4/5/07 tariff revision regarding transmission shortage costs (ER07-720-000)
Apr. 26, 2007	NYTOs filing of a motion to intervene regarding NYISO's tariff revisions concerning a revised transmission loading relief procedure (ER07-726-000)
Apr. 27, 2007	NYISO filing of proposed tariff revisions enabling implementation of the Northport-Norwalk Scheduled Line (ER07000)
Apr. 27, 2007	NYISO informational filing as proposed in its 3/24/07 filing regarding a new allocation methodology for the day ahead market shortfall settlements (ER06-783-000)
Apr. 30, 2007	NYISO filing of its first quarter 2007 EQR report (ER02-2001-000)
Apr. 30, 2007	NYISO filing of its annual Reporting Requirement No. 582 regarding the total MWH of transmission service in interstate commerce for calendar year 2006 (RM87-3-000)

This list is current as of 4:08 P.M. April 30, 2007.

#### FERC ORDERS – April 2007

FERC letter order accepting the NYISO's compliance report on adjustments to the costs Apr. 3, 2007 allocated among customers purchasing operating reserves for the period 3/1/05 -10/24/06 (ER07-99-001) Apr. 4, 2007 FERC letter order accepting NYISO's eighth and ninth quarterly reports regarding efficient utilization of combined cycle units in New York markets (ER04-230-026, ER04-230-028, ER01-3155-017, ER01-3155-018, ER01-1385-026, ER01-1385-027, EL01-45-025, EL01-45-026) Apr. 9, 2007 FERC letter order accepting NYISO's 3/2/07 proposed revisions regarding interconnection facilities study agreements and interconnection facilities study cost allocation (ER07-592-000) FERC letter order conditionally accepting tariff revisions to add two new Scheduled Apr. 17, 2007 Lines, the Neptune Scheduled Line and the Dennison Scheduled Line (ER07-570-000, ER07-570-001) FERC letter order accepting NYISO's 3/15/07 proposed revisions to (i) modify the Apr. 17, 2007 formula used to calculate the credit requirement for Virtual Transactions Market ("VTM") customers, (ii) modify the criteria to suspend a customer's authorization to participate in the VTM, and (iii) allow the NYISO, under limited circumstances, to cancel a customer's pending Day-Ahead Bids (ER07-633-000) Apr. 20, 2007 FERC order accepting three sets of informational reports on the performance of the operating protocol used by PJM and NYISO to fulfill wheeling agreements between PSE&G and ConEd and rejecting ConEd's request for further action (EL02-23-008/009/010/011/012) FERC order addressing ConEd and PSE&G issues regarding the Phase I and Phase II Apr. 20, 2007 decisions concerning a variety of issues related to the operating protocol used by PJM and NYISO to fulfill wheeling agreements between PSE&G and ConEd (EL02-23-003) Apr. 23, 2007 FERC letter order accepting NYISO's tenth quarterly combined cycle modeling progress report (EL01-45-027, ER01-1385-028, ER01-3155-019, ER04-230-029) FERC letter order accepting NYISO's 1/31/07 informational filing regarding the causes Apr. 24, 2007 of pricing errors and associated corrections used during the previous six months as well as other related issues (ER06-1014-002 Apr. 25, 2007 FERC order denying the Keyspan complaint v. NYISO regarding compensation for actions taken in response to the Minimum Oil Burn Rule

This list is current as of 9:14 A.M. April 25, 2007.

(EL07-35-000)