

Monthly Report

February 2007

Rana Mukerji

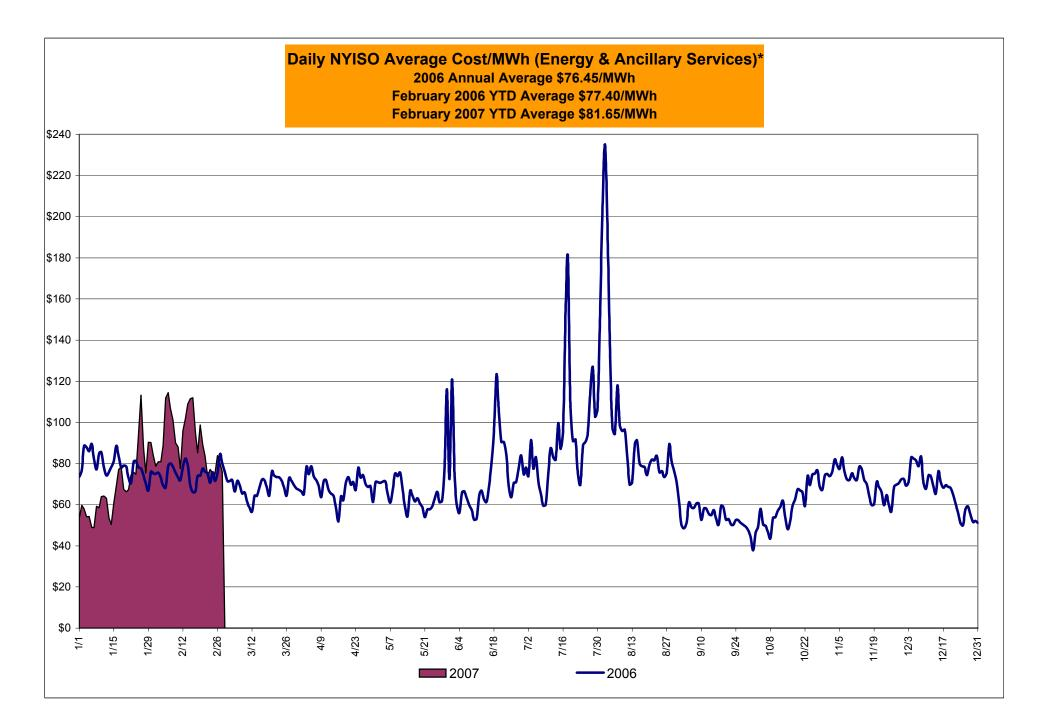
TABLE OF CONTENTS

1.	Market Operation's Report
2.	Daily Loads
3.	Budget Summary
4.	Project Status Report
5.	Regulatory Filings



Market Performance Highlights for February 2007

- LBMP for February is \$89.14/MWh, up from \$67.23/MWh in January 2007.
 - Average monthly cost is \$92.29/MWh, up from \$70.57/MWh in January 2007.
 - Day Ahead and Real Time LBMPs have increased from January 2007.
- Average daily sendout is 471GWh/day in February, up from 449GWh/day in January 2007 and up from 444GWh/day in February 2006.
- Fuel prices are up this month and Natural Gas is up 45% from last month.
 - Kerosene is \$13.31/mmBTU, up from \$12.56/mmBTU in January.
 - No. 2 Fuel Oil is \$12.09/mmBTU, up from \$10.81/mmBTU in January.
 - No. 6 Fuel Oil is \$8.16/mmBTU, up from \$6.76/mmBTU in January.
 - Natural Gas is \$12.72/mmBTU, up from \$8.81/mmBTU in January.
- Uplift is flat this month relative to January 2007.
 - Uplift (not including NYISO cost of operations) is \$0.88/MWh, down from \$1.00/MWh in January 2007.
 - Total uplift (Schedule 1 components including NYISO Cost of Operations) decreased from \$23.8 million in January 2007 to \$21.4 million in February 2007.



4-A

Market Monitoring

Prepared: 3/7/2007 8:30

^{*} Excludes ICAP payments.

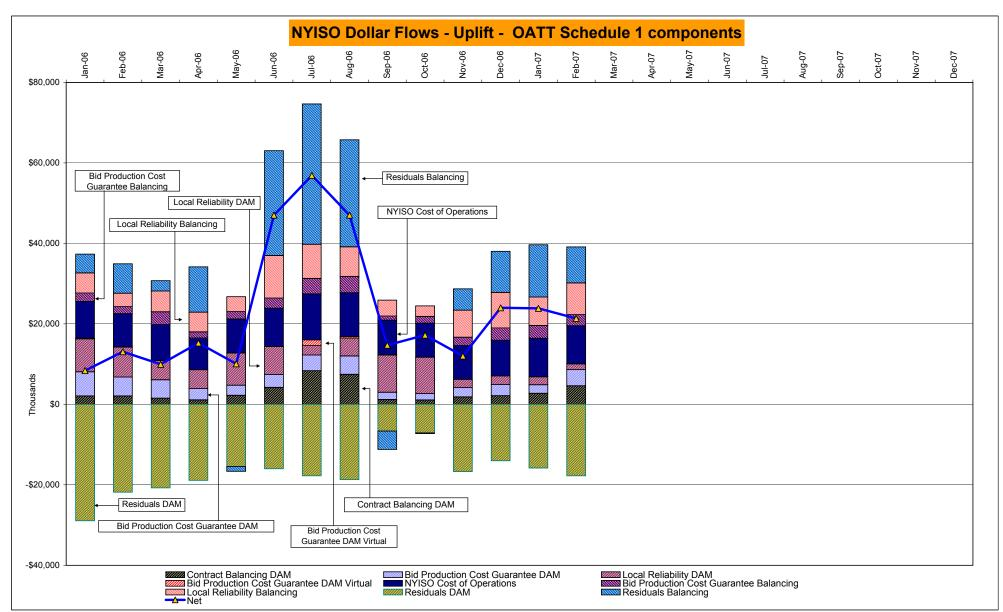
NYISO Average Cost/MWh (Energy and Ancillary Services)* from the LBMP Customer point of view

2007 LBMP NTAC Reserve Regulation NYISO Cost of Operations Uplift Voltage Support and Black Start Avg Monthly Cost Avg YTD Cost	January 67.23 0.46 0.43 0.46 0.66 1.00 0.34 70.57	February 89.14 0.56 0.23 0.47 0.66 0.88 0.34 92.29 81.65	<u>March</u>	<u>April</u>	<u>May</u>	<u>June</u>	<u>July</u>	<u>August</u>	September	October	November	December
2006 LBMP	<u>January</u> 77.13	February 71.86	<u>March</u> 66.52	<u>April</u> 66.24	<u>May</u> 65.54	<u>June</u> 71.94	<u>July</u> 93.41	<u>August</u> 101.33	September 51.89	October 57.60	November 68.44	December 63.97
NTAC	0.46	0.90	0.43	0.54	0.64	0.69	0.47	0.39	0.33	0.38	0.42	0.48
Reserve	0.35	0.30	0.29	0.35	0.16	0.22	0.30	0.13	0.29	0.29	0.46	0.43
Regulation	0.56	0.68	0.69	0.47	0.42	0.39	0.30	0.28	0.41	0.43	0.49	0.52
NYISO Cost of Operations	0.64	0.64	0.64	0.64	0.64	0.64	0.64	0.64	0.64	0.64	0.64	0.64
Uplift	(0.06)	0.37	0.09	0.63	0.12	2.63	2.42	2.28	0.46	0.68	0.29	1.12
Voltage Support and Black Start	0.36	0.36	0.36	0.36	0.36	0.36	0.36	0.36	0.36	0.36	0.36	0.36
Avg Monthly Cost	79.46	75.11	69.03	69.24	67.88	76.87	97.90	105.42	54.38	60.38	71.11	67.52
Avg YTD Cost	79.46	77.40	74.49	73.24	72.19	73.07	77.90	82.11	79.45	77.72	77.21	76.45

These numbers reflect the rebilling of prior periods.

Market Monitoring Prepared: 3/7/2007 8:30

^{*} Excludes ICAP payments.



DAM Contract Balancing amounts are for payments made to generating units to make them whole for being dispatched below their Day-Ahead schedule, as a result of out-of-merit dispatches.

DAM Bid Production Cost Guarantees for Virtual Transactions are included in the chart and are shown from the inception of Virtual Transactions. These values are small and cannot be identified on the chart.

DAM residuals are revenue charged or returned to customers due to the under or over collection of funds.

NYISO Markets Transactions

2007	January	February	March	<u>April</u>	May	June	July	August	September	October	November	December
Day Ahead Market MWh	14,164,585		<u> </u>	<u>- 45111</u>	<u></u>	<u> </u>	<u> </u>	<u> </u>	<u>coptomico.</u>	<u> </u>	11010111001	
DAM LSE Internal LBMP Energy Sales	45%	44%										
DAM External TC LBMP Energy Sales	4%	7%										
DAM Bilateral - Internal Bilaterals	47%	45%										
DAM Bilateral - Importl/Non-LBMP Market Bilaterals	2%	2%										
DAM Bilateral - Import/Non-LBMP Market Bilaterals	1%	1%										
DAM Bilateral - Wheel Through Bilaterals	1%	1%										
Balancing Energy Market MWh	436,345	630,212										
Balancing Energy LSE Internal LBMP Energy Sales	51%	49%										
Balancing Energy External TC LBMP Energy Sales	56%	59%										
Balancing Energy Bilateral - Internal Bilaterals	-1%	-4%										
Balancing Energy Bilateral - Importl/Non-LBMP Market Bilaterals	0%	0%										
Balancing Energy Bilateral - Export/Non-LBMP Market Bilaterals	0%	0%										
Balancing Energy Bilateral - Wheel Through Bilaterals	-7%	-4%										
Transactions Summary	1 70	470										
LBMP	51%	54%										
Internal Bilaterals	45%	42%										
Import Bilaterals	2%	2%										
Export Bilaterals	1%	1%										
Wheels Through	1%	1%										
Market Share of Total Load	1 70	170										-
Day Ahead Market	97.0%	95.6%										
Balancing Energy +	3.0%	4.4%										
Total MWH	14,600,930											
Average Daily Energy Sendout/Month GWh	449	471										
Average Daily Energy Sendodifivioritin GWII	443	4/1										
<u>2006</u>	<u>January</u>	<u>February</u>	<u>March</u>	<u>April</u>	<u>May</u>	<u>June</u>	<u>July</u>	<u>August</u>	<u>September</u>	<u>October</u>	November	<u>December</u>
2006 Day Ahead Market MWh	<u>January</u> 13,877,416	<u>February</u> 12,532,754	March 13,392,627		<u>May</u> 12,637,299	<u>June</u> 14,251,897	<u>July</u> 17,302,066	<u>August</u> 16,604,505	<u>September</u> 13,110,510		November 12,827,462	<u>December</u> 13,423,412
			· · · · · · · · · · · · · · · · · · ·			· · · · · · · · · · · · · · · · · · ·	-					
Day Ahead Market MWh	13,877,416	12,532,754	13,392,627	11,860,369	12,637,299	14,251,897	17,302,066	16,604,505	13,110,510	12,648,358	12,827,462	13,423,412
Day Ahead Market MWh DAM LSE Internal LBMP Energy Sales	13,877,416 46%	12,532,754 47%	13,392,627 48%	11,860,369 50%	12,637,299 46%	14,251,897 48%	17,302,066 51%	16,604,505 50%	13,110,510 46%	12,648,358 47%	12,827,462 44%	13,423,412 47%
Day Ahead Market MWh DAM LSE Internal LBMP Energy Sales DAM External TC LBMP Energy Sales	13,877,416 46% 4%	12,532,754 47% 3%	13,392,627 48% 2%	11,860,369 50% 2%	12,637,299 46% 3%	14,251,897 48% 3%	17,302,066 51% 5%	16,604,505 50% 5%	13,110,510 46% 3%	12,648,358 47% 3%	12,827,462 44% 4%	13,423,412 47% 2%
Day Ahead Market MWh DAM LSE Internal LBMP Energy Sales DAM External TC LBMP Energy Sales DAM Bilateral - Internal Bilaterals	13,877,416 46% 4% 47%	12,532,754 47% 3% 47%	13,392,627 48% 2% 45%	11,860,369 50% 2% 45%	12,637,299 46% 3% 47%	14,251,897 48% 3% 45%	17,302,066 51% 5% 41%	16,604,505 50% 5% 42%	13,110,510 46% 3% 48%	12,648,358 47% 3% 47%	12,827,462 44% 4% 49%	13,423,412 47% 2% 47%
Day Ahead Market MWh DAM LSE Internal LBMP Energy Sales DAM External TC LBMP Energy Sales DAM Bilateral - Internal Bilaterals DAM Bilateral - Importl/Non-LBMP Market Bilaterals	13,877,416 46% 4% 47% 2%	12,532,754 47% 3% 47% 2%	13,392,627 48% 2% 45% 2%	11,860,369 50% 2% 45% 2%	12,637,299 46% 3% 47% 2%	14,251,897 48% 3% 45% 2%	17,302,066 51% 5% 41% 1%	16,604,505 50% 5% 42% 2%	13,110,510 46% 3% 48% 2%	12,648,358 47% 3% 47% 2%	12,827,462 44% 4% 49% 2%	13,423,412 47% 2% 47% 27%
Day Ahead Market MWh DAM LSE Internal LBMP Energy Sales DAM External TC LBMP Energy Sales DAM Bilateral - Internal Bilaterals DAM Bilateral - Importl/Non-LBMP Market Bilaterals DAM Bilateral - Export/Non-LBMP Market Bilaterals	13,877,416 46% 4% 47% 2% 1%	12,532,754 47% 3% 47% 2% 1%	13,392,627 48% 2% 45% 2% 2%	11,860,369 50% 2% 45% 2% 1%	12,637,299 46% 3% 47% 2% 1%	14,251,897 48% 3% 45% 2% 1%	17,302,066 51% 5% 41% 1% 2%	16,604,505 50% 5% 42% 2% 1%	13,110,510 46% 3% 48% 2% 1%	12,648,358 47% 3% 47% 2% 1%	12,827,462 44% 4% 49% 2% 1%	13,423,412 47% 2% 47% 2% 1%
Day Ahead Market MWh DAM LSE Internal LBMP Energy Sales DAM External TC LBMP Energy Sales DAM Bilateral - Internal Bilaterals DAM Bilateral - Importl/Non-LBMP Market Bilaterals DAM Bilateral - Export/Non-LBMP Market Bilaterals DAM Bilateral - Wheel Through Bilaterals	13,877,416 46% 4% 47% 2% 1% 0%	12,532,754 47% 3% 47% 2% 1% 0%	13,392,627 48% 2% 45% 2% 2% 0%	11,860,369 50% 2% 45% 2% 1% 0%	12,637,299 46% 3% 47% 2% 1% 0%	14,251,897 48% 3% 45% 2% 1% 0%	17,302,066 51% 5% 41% 1% 2% 0%	16,604,505 50% 5% 42% 2% 1% 0%	13,110,510 46% 3% 48% 2% 1% 0%	12,648,358 47% 3% 47% 2% 1% 0%	12,827,462 44% 4% 49% 2% 1% 0%	13,423,412 47% 2% 47% 2% 1% 0%
Day Ahead Market MWh DAM LSE Internal LBMP Energy Sales DAM External TC LBMP Energy Sales DAM Bilateral - Internal Bilaterals DAM Bilateral - Importl/Non-LBMP Market Bilaterals DAM Bilateral - Export/Non-LBMP Market Bilaterals DAM Bilateral - Wheel Through Bilaterals Balancing Energy Market MWh	13,877,416 46% 47% 27% 17% 09%	12,532,754 47% 3% 47% 2% 1% 0% 312,712	13,392,627 48% 2% 45% 2% 2% 0% 555,364	11,860,369 50% 2% 45% 2% 1% 0%	12,637,299 46% 3% 47% 2% 1% 0% 486,039	14,251,897 48% 3% 45% 2% 1% 0% 559,821	17,302,066 51% 5% 41% 1% 2% 0%	16,604,505 50% 5% 42% 2% 1% 0% 339,367	13,110,510 46% 3% 48% 2% 1% 0% 233,201	12,648,358 47% 3% 47% 2% 1% 0% 512,098	12,827,462 44% 49% 29% 1% 0% 169,737	13,423,412 47% 2% 47% 2% 1% 0% 374,567
Day Ahead Market MWh DAM LSE Internal LBMP Energy Sales DAM External TC LBMP Energy Sales DAM Bilateral - Internal Bilaterals DAM Bilateral - Importl/Non-LBMP Market Bilaterals DAM Bilateral - Export/Non-LBMP Market Bilaterals DAM Bilateral - Wheel Through Bilaterals Balancing Energy Market MWh Balancing Energy LSE Internal LBMP Energy Sales	13,877,416 46% 47% 27% 17% 00% 299,347 2%	12,532,754 47% 3% 47% 2% 1% 0% 312,712 20%	13,392,627 48% 2% 45% 2% 2% 0% 555,364 31%	11,860,369 50% 2% 45% 2% 1% 0% 396,752 26%	12,637,299 46% 3% 47% 2% 1% 0% 486,039 45%	14,251,897 48% 3% 45% 2% 1% 0% 559,821 32%	17,302,066 51% 5% 41% 1% 2% 0% 471,866 49%	16,604,505 50% 5% 42% 2% 1% 0% 339,367 38%	13,110,510 46% 3% 48% 2% 1% 0% 233,201 -16%	12,648,358 47% 3% 47% 2% 1% 0% 512,098 51%	12,827,462 44% 49% 29% 19% 09% 169,737 -45%	13,423,412 47% 2% 47% 2% 1% 0% 374,567 35%
Day Ahead Market MWh DAM LSE Internal LBMP Energy Sales DAM External TC LBMP Energy Sales DAM Bilateral - Internal Bilaterals DAM Bilateral - Importl/Non-LBMP Market Bilaterals DAM Bilateral - Export/Non-LBMP Market Bilaterals DAM Bilateral - Wheel Through Bilaterals Balancing Energy Market MWh Balancing Energy LSE Internal LBMP Energy Sales Balancing Energy External TC LBMP Energy Sales	13,877,416 46% 47% 27% 17% 00% 299,347 28 87%	12,532,754 47% 3% 47% 2% 1% 0% 312,712 20% 76%	13,392,627 48% 2% 45% 2% 2% 0% 555,364 31% 66%	11,860,369 50% 2% 45% 2% 1% 0% 396,752 26% 68%	12,637,299 46% 3% 47% 2% 1% 0% 486,039 45% 48%	14,251,897 48% 3% 45% 2% 1% 0% 559,821 32% 60%	17,302,066 51% 5% 41% 1% 2% 0% 471,866 49% 62%	16,604,505 50% 5% 42% 2% 1% 0% 339,367 38% 63%	13,110,510 46% 3% 48% 2% 1% 0% 233,201 -16% 89%	12,648,358 47% 3% 47% 2% 1% 0% 512,098 51% 45%	12,827,462 44% 49% 29% 10% 169,737 -45% 132%	13,423,412 47% 2% 47% 2% 1% 0% 374,567 35% 61%
Day Ahead Market MWh DAM LSE Internal LBMP Energy Sales DAM External TC LBMP Energy Sales DAM Bilateral - Internal Bilaterals DAM Bilateral - Importl/Non-LBMP Market Bilaterals DAM Bilateral - Export/Non-LBMP Market Bilaterals DAM Bilateral - Wheel Through Bilaterals Balancing Energy Market MWh Balancing Energy LSE Internal LBMP Energy Sales Balancing Energy External TC LBMP Energy Sales Balancing Energy Bilateral - Internal Bilaterals	13,877,416 46% 47% 22% 11% 00% 299,347 2% 87% 5%	12,532,754 47% 3% 47% 2% 1% 0% 312,712 20% 76% 2%	13,392,627 48% 2% 45% 2% 2% 0% 555,364 31% 66% 2%	11,860,369 50% 2% 45% 2% 1% 0% 396,752 26% 68% 2%	12,637,299 46% 3% 47% 2% 1% 0% 486,039 45% 48% 2%	14,251,897 48% 3% 45% 2% 1% 0% 559,821 32% 60% 5%	17,302,066 51% 5% 41% 1% 2% 0% 471,866 49% 62% 1%	16,604,505 50% 5% 42% 2% 1% 0% 339,367 38% 63% 2%	13,110,510 46% 3% 48% 2% 1% 0% 233,201 -16% 89% -1%	12,648,358 47% 3% 47% 2% 1% 0% 512,098 51% 45% 1%	12,827,462 44% 49% 2% 1% 0% 169,737 -45% 132% 13%	13,423,412 47% 2% 47% 2% 1% 0% 374,567 35% 61% 4%
Day Ahead Market MWh DAM LSE Internal LBMP Energy Sales DAM External TC LBMP Energy Sales DAM Bilateral - Internal Bilaterals DAM Bilateral - Importl/Non-LBMP Market Bilaterals DAM Bilateral - Export/Non-LBMP Market Bilaterals DAM Bilateral - Wheel Through Bilaterals Balancing Energy Market MWh Balancing Energy LSE Internal LBMP Energy Sales Balancing Energy Bilateral - Internal Bilaterals Balancing Energy Bilateral - Internal Bilaterals Balancing Energy Bilateral - Importl/Non-LBMP Market Bilaterals	13,877,416 46% 47% 2% 1% 0% 299,347 2% 87% 5% 2%	12,532,754 47% 3% 47% 2% 1% 0% 312,712 20% 76% 2% 1%	13,392,627 48% 2% 45% 2% 0% 555,364 31% 66% 2% 0%	11,860,369 50% 2% 45% 2% 1% 0% 396,752 26% 68% 2% 0%	12,637,299 46% 3% 47% 2% 1% 0% 486,039 45% 48% 2% 3%	14,251,897 48% 3% 45% 2% 1% 0% 559,821 32% 60% 5% 0%	17,302,066 51% 5% 41% 1% 2% 0% 471,866 49% 62% 1% 0%	16,604,505 50% 5% 42% 2% 1% 0% 339,367 38% 63% 2% 0%	13,110,510 46% 3% 48% 2% 1% 0% 233,201 -16% 89% -1% 3%	12,648,358 47% 3% 47% 2% 1% 0% 512,098 51% 45% 1% 0%	12,827,462 44% 49% 29% 10% 169,737 -45% 132% 13% 0%	374,567 35% 61% 47% 20% 47% 20% 10% 374,567 35% 61% 40%
Day Ahead Market MWh DAM LSE Internal LBMP Energy Sales DAM External TC LBMP Energy Sales DAM Bilateral - Internal Bilaterals DAM Bilateral - Importl/Non-LBMP Market Bilaterals DAM Bilateral - Export/Non-LBMP Market Bilaterals DAM Bilateral - Wheel Through Bilaterals Balancing Energy Market MWh Balancing Energy LSE Internal LBMP Energy Sales Balancing Energy External TC LBMP Energy Sales Balancing Energy Bilateral - Internal Bilaterals Balancing Energy Bilateral - Importl/Non-LBMP Market Bilaterals Balancing Energy Bilateral - Export/Non-LBMP Market Bilaterals	13,877,416 46% 47% 27% 17% 299,347 299,347 2% 87% 57% 2% 1%	12,532,754 47% 3% 47% 2% 1% 0% 312,712 20% 76% 76% 1% 1%	13,392,627 48% 2% 45% 2% 2% 0% 555,364 31% 66% 2% 0% 1%	11,860,369 50% 2% 45% 2% 1% 0% 396,752 26% 68% 2% 0% 1%	12,637,299 46% 3% 47% 2% 1% 0% 486,039 45% 48% 2% 3% 0%	14,251,897 48% 3% 45% 2% 1% 0% 559,821 32% 60% 5% 0%	17,302,066 51% 5% 41% 1% 2% 0% 471,866 49% 62% 1% 0% -12%	16,604,505 50% 5% 42% 2% 1% 0% 339,367 38% 63% 63% 0% 1%	13,110,510 46% 3% 48% 2% 1% 0% 233,201 -16% 89% -1% 3% 1%	12,648,358 47% 3% 47% 2% 1% 0% 512,098 51% 45% 45% 0% 1%	12,827,462 44% 49% 2% 1% 0% 169,737 -45% 132% 13% 0% 1%	374,567 35% 47% 2% 47% 2% 1% 0% 374,567 35% 61% 4% 0% 1%
Day Ahead Market MWh DAM LSE Internal LBMP Energy Sales DAM External TC LBMP Energy Sales DAM Bilateral - Internal Bilaterals DAM Bilateral - Importl/Non-LBMP Market Bilaterals DAM Bilateral - Export/Non-LBMP Market Bilaterals DAM Bilateral - Wheel Through Bilaterals Balancing Energy Market MWh Balancing Energy LSE Internal LBMP Energy Sales Balancing Energy External TC LBMP Energy Sales Balancing Energy Bilateral - Internal Bilaterals Balancing Energy Bilateral - Importl/Non-LBMP Market Bilaterals Balancing Energy Bilateral - Export/Non-LBMP Market Bilaterals Balancing Energy Bilateral - Wheel Through Bilaterals	13,877,416 46% 47% 27% 17% 299,347 299,347 2% 87% 57% 2% 1%	12,532,754 47% 3% 47% 2% 1% 0% 312,712 20% 76% 76% 1% 1%	13,392,627 48% 2% 45% 2% 2% 0% 555,364 31% 66% 2% 0% 1%	11,860,369 50% 2% 45% 2% 1% 0% 396,752 26% 68% 2% 0% 1%	12,637,299 46% 3% 47% 2% 1% 0% 486,039 45% 48% 2% 3% 0%	14,251,897 48% 3% 45% 2% 1% 0% 559,821 32% 60% 5% 0%	17,302,066 51% 5% 41% 1% 2% 0% 471,866 49% 62% 1% 0% -12%	16,604,505 50% 5% 42% 2% 1% 0% 339,367 38% 63% 63% 0% 1%	13,110,510 46% 3% 48% 2% 1% 0% 233,201 -16% 89% -1% 3% 1%	12,648,358 47% 3% 47% 2% 1% 0% 512,098 51% 45% 45% 0% 1%	12,827,462 44% 49% 2% 1% 0% 169,737 -45% 132% 13% 0% 1%	374,567 35% 47% 2% 47% 2% 1% 0% 374,567 35% 61% 4% 0% 1%
Day Ahead Market MWh DAM LSE Internal LBMP Energy Sales DAM External TC LBMP Energy Sales DAM Bilateral - Internal Bilaterals DAM Bilateral - Importl/Non-LBMP Market Bilaterals DAM Bilateral - Export/Non-LBMP Market Bilaterals DAM Bilateral - Wheel Through Bilaterals Balancing Energy Market MWh Balancing Energy LSE Internal LBMP Energy Sales Balancing Energy External TC LBMP Energy Sales Balancing Energy Bilateral - Internal Bilaterals Balancing Energy Bilateral - Importl/Non-LBMP Market Bilaterals Balancing Energy Bilateral - Export/Non-LBMP Market Bilaterals Balancing Energy Bilateral - Wheel Through Bilaterals Transactions Summary	13,877,416 46% 47% 2% 1% 0% 299,347 2% 87% 5% 2% 1% 4%	12,532,754 47% 3% 47% 2% 1% 0% 312,712 20% 76% 2% 1% 1% 1%	13,392,627 48% 2% 45% 2% 2% 0% 555,364 31% 66% 2% 0% 1% 0%	11,860,369 50% 2% 45% 2% 1% 0% 396,752 26% 68% 2% 0% 1% 3%	12,637,299 46% 3% 47% 2% 1% 0% 486,039 45% 48% 2% 3% 0% 2%	14,251,897 48% 3% 45% 2% 1% 0% 559,821 32% 60% 60% 0% 0%	17,302,066 51% 5% 41% 1% 2% 0% 471,866 49% 62% 1% 0% -12% 0%	16,604,505 50% 5% 42% 2% 1% 0% 339,367 38% 63% 63% 0% 1% -3%	13,110,510 46% 3% 48% 2% 1% 0% 233,201 -16% 89% -1% 3% 1% 24%	12,648,358 47% 3% 47% 2% 1% 0% 512,098 51% 45% 1% 0% 1% 2%	12,827,462 44% 49% 2% 1% 0% 169,737 -45% 132% 13% 0% 1% -1%	374,567 35% 61% 47% 2% 47% 2% 1% 0% 374,567 35% 61% 4% 0% 1% -1%
Day Ahead Market MWh DAM LSE Internal LBMP Energy Sales DAM External TC LBMP Energy Sales DAM Bilateral - Internal Bilaterals DAM Bilateral - Importl/Non-LBMP Market Bilaterals DAM Bilateral - Export/Non-LBMP Market Bilaterals DAM Bilateral - Wheel Through Bilaterals Balancing Energy Market MWh Balancing Energy LSE Internal LBMP Energy Sales Balancing Energy External TC LBMP Energy Sales Balancing Energy Bilateral - Internal Bilaterals Balancing Energy Bilateral - Importl/Non-LBMP Market Bilaterals Balancing Energy Bilateral - Export/Non-LBMP Market Bilaterals Balancing Energy Bilateral - Wheel Through Bilaterals Transactions Summary LBMP	13,877,416 46% 47% 2% 1% 0% 299,347 2% 87% 5% 2% 1% 4%	12,532,754 47% 3% 47% 2% 1% 0% 312,712 20% 76% 2% 1% 1% 1%	13,392,627 48% 2% 45% 2% 0% 555,364 31% 66% 0% 1% 0%	11,860,369 50% 2% 45% 2% 1% 0% 396,752 26% 68% 2% 0% 1% 3%	12,637,299 46% 3% 47% 2% 1% 0% 486,039 45% 48% 2% 3% 0% 2%	14,251,897 48% 3% 45% 2% 1% 0% 559,821 32% 60% 60% 0% 0% 33%	17,302,066 51% 5% 41% 1% 2% 0% 471,866 49% 62% 1% 0% -12% 0%	16,604,505 50% 5% 42% 2% 1% 0% 339,367 38% 63% 63% 0% 1% -3%	13,110,510 46% 3% 48% 2% 1% 0% 233,201 -16% 89% -1% 3% 1% 24%	12,648,358 47% 3% 47% 2% 1% 0% 512,098 51% 45% 1% 0% 1% 2%	12,827,462 44% 49% 2% 1% 0% 169,737 -45% 132% 13% 0% -1% 48%	374,567 35% 61% 0% 1% 0% 374,567 35% 61% 4% 0% 1% -1%
Day Ahead Market MWh DAM LSE Internal LBMP Energy Sales DAM External TC LBMP Energy Sales DAM Bilateral - Internal Bilaterals DAM Bilateral - Importl/Non-LBMP Market Bilaterals DAM Bilateral - Export/Non-LBMP Market Bilaterals DAM Bilateral - Wheel Through Bilaterals BAM Bilateral - Wheel Through Bilaterals Balancing Energy Market MWh Balancing Energy LSE Internal LBMP Energy Sales Balancing Energy External TC LBMP Energy Sales Balancing Energy Bilateral - Internal Bilaterals Balancing Energy Bilateral - Importl/Non-LBMP Market Bilaterals Balancing Energy Bilateral - Export/Non-LBMP Market Bilaterals Balancing Energy Bilateral - Wheel Through Bilaterals Transactions Summary LBMP Internal Bilaterals	13,877,416 46% 47% 2% 1% 0% 299,347 2% 87% 5% 2% 1% 4% 51% 46%	12,532,754 47% 3% 47% 2% 1% 0% 312,712 20% 76% 2% 1% 1% 1% 1%	13,392,627 48% 2% 45% 2% 0% 555,364 31% 66% 2% 0% 1% 0% 52% 43%	11,860,369 50% 2% 45% 2% 1% 0% 396,752 26% 68% 2% 0% 1% 3% 53% 43%	12,637,299 46% 3% 47% 2% 1% 0% 486,039 45% 48% 2% 3% 0% 2% 51% 45%	14,251,897 48% 3% 45% 2% 1% 0% 559,821 32% 60% 5% 0% 0% 3%	17,302,066 51% 5% 41% 1% 2% 0% 471,866 49% 62% 1% 0% -12% 0% 57% 40%	16,604,505 50% 5% 42% 2% 1% 0% 339,367 38% 63% 0% 1% -3% 56% 42%	13,110,510 46% 3% 48% 2% 1% 0% 233,201 -16% 89% -1% 3% 24% 49% 47%	12,648,358 47% 3% 47% 2% 1% 0% 512,098 51% 45% 0% 1% 2% 52% 45%	12,827,462 44% 49% 2% 1% 0% 169,737 -45% 132% 0% 13% 0% -1% 48% 48%	374,567 35% 61% 0% 374,567 35% 61% 4% 0% -1%
Day Ahead Market MWh DAM LSE Internal LBMP Energy Sales DAM External TC LBMP Energy Sales DAM Bilateral - Internal Bilaterals DAM Bilateral - Importl/Non-LBMP Market Bilaterals DAM Bilateral - Export/Non-LBMP Market Bilaterals DAM Bilateral - Wheel Through Bilaterals Balancing Energy Market MWh Balancing Energy LSE Internal LBMP Energy Sales Balancing Energy External TC LBMP Energy Sales Balancing Energy Bilateral - Internal Bilaterals Balancing Energy Bilateral - Importl/Non-LBMP Market Bilaterals Balancing Energy Bilateral - Export/Non-LBMP Market Bilaterals Balancing Energy Bilateral - Wheel Through Bilaterals Transactions Summary LBMP Internal Bilaterals Import Bilaterals	13,877,416 46% 47% 2% 1% 0% 299,347 2% 87% 5% 2% 4% 51% 46% 2%	12,532,754 47% 3% 47% 2% 1% 0% 312,712 20% 76% 2% 1% 1% 1% 1% 2%	13,392,627 48% 2% 45% 2% 0% 555,364 31% 66% 2% 0% 1% 0% 52% 43% 2%	11,860,369 50% 2% 45% 2% 1% 0% 396,752 26% 68% 2% 0% 1% 3% 53% 43% 2%	12,637,299 46% 3% 47% 2% 1% 0% 486,039 45% 48% 2% 0% 2% 51% 45% 2%	14,251,897 48% 3% 45% 2% 1% 0% 559,821 32% 60% 5% 0% 3% 44% 2%	17,302,066 51% 5% 41% 1% 2% 0% 471,866 49% 62% 1% 0% -12% 0% 57% 40% 1%	16,604,505 50% 5% 42% 2% 1% 0% 339,367 38% 63% 2% 0% 1% -3% 56% 42% 1%	13,110,510 46% 3% 48% 2% 1% 0% 233,201 -16% 89% -1% 3% 24% 49% 47% 2%	12,648,358 47% 3% 47% 2% 1% 0% 512,098 51% 45% 0% 1% 2% 52% 45% 2%	12,827,462 44% 49% 2% 1% 0% 169,737 -45% 132% 13% 0% -1% 48% 48% 48% 2%	374,567 35% 61% 0% 374,567 35% 61% 4% 0% -1%
Day Ahead Market MWh DAM LSE Internal LBMP Energy Sales DAM External TC LBMP Energy Sales DAM Bilateral - Internal Bilaterals DAM Bilateral - Importl/Non-LBMP Market Bilaterals DAM Bilateral - Export/Non-LBMP Market Bilaterals DAM Bilateral - Wheel Through Bilaterals Balancing Energy Market MWh Balancing Energy LSE Internal LBMP Energy Sales Balancing Energy External TC LBMP Energy Sales Balancing Energy Bilateral - Internal Bilaterals Balancing Energy Bilateral - Internal Bilaterals Balancing Energy Bilateral - Export/Non-LBMP Market Bilaterals Balancing Energy Bilateral - Wheel Through Bilaterals Transactions Summary LBMP Internal Bilaterals Import Bilaterals Export Bilaterals	13,877,416 46% 47% 2% 1% 0% 299,347 2% 87% 5% 2% 1% 46% 2% 1%	12,532,754 47% 3% 47% 2% 1% 0% 312,712 20% 76% 2% 1% 1% 1% 1%	13,392,627 48% 2% 45% 2% 0% 555,364 31% 66% 2% 0% 1% 0% 52% 43% 2% 2% 2%	11,860,369 50% 2% 45% 2% 1% 0% 396,752 26% 68% 2% 0% 1% 3% 53% 43% 2% 1%	12,637,299 46% 3% 47% 2% 1% 0% 486,039 45% 48% 2% 0% 2% 51% 45% 2% 1%	14,251,897 48% 3% 45% 2% 1% 0% 559,821 32% 60% 5% 0% 3% 44% 2% 1%	17,302,066 51% 5% 41% 1% 2% 0% 471,866 49% 62% 1% 0% -12% 0% 12% 40% 12% 12% 12% 12% 12% 12% 12% 12	16,604,505 50% 5% 42% 2% 1% 0% 339,367 38% 63% 2% 0% 1% -3% 56% 42% 1% 1%	13,110,510 46% 3% 48% 2% 1% 0% 233,201 -16% 89% -1% 3% 24% 49% 47% 2% 1%	12,648,358 47% 3% 47% 2% 1% 0% 512,098 51% 45% 1% 0% 2% 45% 2% 45% 2% 1%	12,827,462 44% 49% 2% 1% 0% 169,737 -45% 132% 13% 0% -1% 48% 48% 48% 2% 1%	13,423,412 47% 2% 47% 2% 1% 0% 374,567 35% 61% 4% 0% -1% 50% 46% 2% 1%
Day Ahead Market MWh DAM LSE Internal LBMP Energy Sales DAM External TC LBMP Energy Sales DAM Bilateral - Internal Bilaterals DAM Bilateral - Importl/Non-LBMP Market Bilaterals DAM Bilateral - Export/Non-LBMP Market Bilaterals DAM Bilateral - Wheel Through Bilaterals Balancing Energy Market MWh Balancing Energy LSE Internal LBMP Energy Sales Balancing Energy External TC LBMP Energy Sales Balancing Energy Bilateral - Internal Bilaterals Balancing Energy Bilateral - Importl/Non-LBMP Market Bilaterals Balancing Energy Bilateral - Export/Non-LBMP Market Bilaterals Balancing Energy Bilateral - Wheel Through Bilaterals Transactions Summary LBMP Internal Bilaterals Import Bilaterals Export Bilaterals Export Bilaterals Wheels Through	13,877,416 46% 47% 2% 1% 0% 299,347 2% 87% 5% 2% 1% 46% 2% 1%	12,532,754 47% 3% 47% 2% 1% 0% 312,712 20% 76% 2% 1% 1% 1% 1%	13,392,627 48% 2% 45% 2% 0% 555,364 31% 66% 2% 0% 1% 0% 52% 43% 2% 2% 2%	11,860,369 50% 2% 45% 2% 1% 0% 396,752 26% 68% 2% 0% 1% 3% 53% 43% 2% 1%	12,637,299 46% 3% 47% 2% 1% 0% 486,039 45% 48% 2% 51% 45% 2% 1%	14,251,897 48% 3% 45% 2% 1% 0% 559,821 32% 60% 5% 0% 3% 44% 2% 1%	17,302,066 51% 5% 411% 1% 2% 0% 471,866 49% 62% 1% 0% -12% 0% 1% 40% 1% 1% 0% 97.3%	16,604,505 50% 50% 42% 2% 1% 0% 339,367 38% 63% 2% 0% 1% -3% 56% 42% 1% 0% 1% 98.0%	13,110,510 46% 3% 48% 2% 1% 0% 233,201 -16% 89% -1% 3% 24% 49% 47% 2% 1%	12,648,358 47% 3% 47% 2% 1% 0% 512,098 51% 45% 1% 0% 2% 45% 2% 45% 2% 1%	12,827,462 44% 49% 2% 1% 0% 169,737 -45% 132% 13% 0% -1% 48% 48% 48% 2% 1%	13,423,412 47% 2% 47% 2% 1% 0% 374,567 35% 61% 4% 0% -1% 50% 46% 2% 1%
Day Ahead Market MWh DAM LSE Internal LBMP Energy Sales DAM External TC LBMP Energy Sales DAM Bilateral - Internal Bilaterals DAM Bilateral - Importl/Non-LBMP Market Bilaterals DAM Bilateral - Export/Non-LBMP Market Bilaterals DAM Bilateral - Wheel Through Bilaterals Balancing Energy Market MWh Balancing Energy LSE Internal LBMP Energy Sales Balancing Energy External TC LBMP Energy Sales Balancing Energy Bilateral - Internal Bilaterals Balancing Energy Bilateral - Internal Bilaterals Balancing Energy Bilateral - Export/Non-LBMP Market Bilaterals Balancing Energy Bilateral - Wheel Through Bilaterals Balancing Energy Bilateral - Wheel Through Bilaterals Transactions Summary LBMP Internal Bilaterals Import Bilaterals Export Bilaterals Export Bilaterals Wheels Through Market Share of Total Load	13,877,416 46% 47% 2% 1% 0% 299,347 2% 87% 5% 2% 4% 4%	12,532,754 47% 3% 47% 2% 1% 0% 312,712 20% 76% 2% 1% 1% 50% 46% 2% 14% 0%	13,392,627 48% 2% 45% 2% 0% 555,364 31% 66% 2% 0% 1% 0% 52% 43% 2% 2% 0%	11,860,369 50% 2% 45% 2% 1% 0% 396,752 26% 68% 2% 0% 1% 3% 43% 2% 1% 0%	12,637,299 46% 3% 47% 2% 1% 0% 486,039 45% 48% 2% 3% 0% 2% 51% 45% 2% 1% 0%	14,251,897 48% 3% 45% 2% 1% 0% 559,821 32% 60% 0% 0% 3% 44% 2% 1% 0% 96.2%	17,302,066 51% 5% 411% 1% 2% 0% 471,866 49% 62% 1% 0% -12% 0% 57% 40% 1% 0% 97.3% 2.7%	16,604,505 50% 5% 42% 2% 1% 0% 339,367 38% 63% 2% 0% 1% -3% 56% 42% 1% 1% 0%	13,110,510 46% 3% 48% 2% 1% 0% 233,201 -16% 89% -1% 3% 24% 49% 47% 2% 1% 0%	12,648,358 47% 3% 47% 2% 1% 0% 512,098 51% 45% 1% 0% 2% 52% 45% 2% 1% 0%	12,827,462 44% 49% 2% 1% 0% 169,737 -45% 132% 13% 0% -1% 48% 48% 48% 2% 1% 0%	13,423,412 47% 2% 47% 2% 1% 0% 374,567 35% 61% 4% 0% -1% 50% 46% 2% 1% 0%
Day Ahead Market MWh DAM LSE Internal LBMP Energy Sales DAM External TC LBMP Energy Sales DAM Bilateral - Internal Bilaterals DAM Bilateral - Importl/Non-LBMP Market Bilaterals DAM Bilateral - Export/Non-LBMP Market Bilaterals DAM Bilateral - Wheel Through Bilaterals Balancing Energy Market MWh Balancing Energy LSE Internal LBMP Energy Sales Balancing Energy External TC LBMP Energy Sales Balancing Energy Bilateral - Internal Bilaterals Balancing Energy Bilateral - Importl/Non-LBMP Market Bilaterals Balancing Energy Bilateral - Export/Non-LBMP Market Bilaterals Balancing Energy Bilateral - Wheel Through Bilaterals Transactions Summary LBMP Internal Bilaterals Import Bilaterals Export Bilaterals Export Bilaterals Wheels Through Market Share of Total Load Day Ahead Market	13,877,416 46% 47% 2% 1% 0% 299,347 2% 5% 2% 1% 46% 2% 1% 46% 2% 1% 0%	12,532,754 47% 3% 47% 2% 1% 0% 312,712 20% 76% 2% 1% 1% 46% 2% 46% 2% 46% 2% 46% 2% 46% 2% 46% 24% 24%	13,392,627 48% 2% 45% 2% 2% 0% 555,364 31% 66% 2% 0% 1% 0% 52% 43% 2% 2% 0% 96.0%	11,860,369 50% 2% 45% 2% 1% 0% 396,752 26% 68% 2% 0% 1% 3% 53% 43% 2% 0% 1% 96.8%	12,637,299 46% 3% 47% 2% 1% 0% 486,039 45% 48% 2% 3% 0% 2% 51% 45% 45% 0% 0% 37% 96.3% 3.7%	14,251,897 48% 3% 45% 2% 1% 0% 559,821 32% 60% 0% 0% 3% 44% 2% 1% 0% 96.2%	17,302,066 51% 5% 411% 1% 2% 0% 471,866 49% 62% 1% 0% -12% 0% 1% 40% 1% 1% 0% 97.3%	16,604,505 50% 5% 42% 2% 1% 0% 339,367 38% 63% 2% 0% 1% -3% 56% 42% 1% 0% 1% 0%	13,110,510 46% 3% 48% 2% 1% 0% 233,201 -16% 89% -1% 3% 1% 24% 49% 47% 2% 1% 0%	12,648,358 47% 3% 47% 2% 1% 0% 512,098 51% 45% 1% 0% 2% 45% 45% 45% 45% 45% 45% 45% 45	12,827,462 44% 49% 2% 1% 0% 169,737 -45% 132% 13% 0% -1% 48% 48% 2% 0% 0% 19,737 13% 10% 10% 10% 10% 10% 10% 10% 10	13,423,412 47% 2% 47% 2% 1% 0% 374,567 35% 61% 4% 0% 1% -1% 50% 46% 2% 1% 0% 11% 20% 20% 20% 20% 20% 20% 20% 20
Day Ahead Market MWh DAM LSE Internal LBMP Energy Sales DAM External TC LBMP Energy Sales DAM Bilateral - Internal Bilaterals DAM Bilateral - ImportI/Non-LBMP Market Bilaterals DAM Bilateral - Export/Non-LBMP Market Bilaterals DAM Bilateral - Wheel Through Bilaterals Balancing Energy Market MWh Balancing Energy LSE Internal LBMP Energy Sales Balancing Energy External TC LBMP Energy Sales Balancing Energy Bilateral - Internal Bilaterals Balancing Energy Bilateral - ImportI/Non-LBMP Market Bilaterals Balancing Energy Bilateral - Export/Non-LBMP Market Bilaterals Balancing Energy Bilateral - Wheel Through Bilaterals Transactions Summary LBMP Internal Bilaterals Import Bilaterals Import Bilaterals Export Bilaterals Wheels Through Market Share of Total Load Day Ahead Market Balancing Energy +	13,877,416 46% 47% 2% 1% 0% 299,347 2% 5% 2% 1% 46% 2% 1% 46% 2% 1% 0%	12,532,754 47% 3% 47% 2% 1% 0% 312,712 20% 76% 2% 1% 1% 46% 2% 46% 2% 46% 2% 46% 2% 46% 2% 46% 24% 24%	13,392,627 48% 2% 45% 2% 2% 0% 555,364 31% 66% 2% 0% 1% 0% 52% 43% 2% 2% 0% 43% 2% 43% 43% 43% 43% 45% 43% 43% 43% 43% 43% 43% 43% 43	11,860,369 50% 2% 45% 2% 1% 0% 396,752 26% 68% 2% 0% 1% 3% 53% 43% 2% 1% 0% 96.8% 3.2%	12,637,299 46% 3% 47% 2% 1% 0% 486,039 45% 48% 2% 3% 0% 2% 51% 45% 45% 0% 0% 37% 96.3% 3.7%	14,251,897 48% 3% 45% 2% 1% 0% 559,821 32% 60% 60% 3% 53% 44% 2% 1% 0% 0% 388	17,302,066 51% 5% 411% 1% 2% 0% 471,866 49% 62% 1% 0% -12% 0% 57% 40% 1% 0% 97.3% 2.7%	16,604,505 50% 5% 42% 2% 1% 0% 339,367 38% 63% 2% 0% 1% -3% 56% 42% 1% 0% 1% 0%	13,110,510 46% 3% 48% 2% 1% 0% 233,201 -16% 89% -1% 3% 1% 24% 49% 47% 2% 1% 0%	12,648,358 47% 3% 47% 2% 1% 0% 512,098 51% 45% 45% 45% 45% 45% 0% 96.1% 3.9%	12,827,462 44% 49% 2% 1% 0% 169,737 -45% 132% 13% 0% -1% 48% 48% 2% 0% 0% 19,737 13% 10% 10% 10% 10% 10% 10% 10% 10	13,423,412 47% 2% 47% 2% 1% 0% 374,567 35% 61% 4% 0% 1% -1% 50% 46% 2% 1% 0% 11% 20% 20% 20% 20% 20% 20% 20% 20

⁺ Balancing Energy: Load(MW) purchased at Real Time LBMP.

Notes: Percent totals may not equal 100% due to rounding.

Virtual Transactions are not reflected in this chart.

^{*} The signs for the detail section intuitively reflect the direction of power flow eliminating the use of double negatives when Balancing Energy is negative.

NYISO Markets 2007 Energy Statistics

	<u>January</u>	<u>February</u>	<u>March</u>	<u>April</u>	<u>May</u>	<u>June</u>	<u>July</u>	August September	October November De
DAY AHEAD LBMP		-			-		-		
Price *	\$62.20	\$84.73							
Standard Deviation	\$21.16	\$21.02							
Load Weighted Price **	\$64.61	\$86.87							
RTC LBMP									
Price *	\$61.44	\$84.30							
Standard Deviation	\$28.08	\$40.04							
Load Weighted Price **	\$63.64	\$86.66							
REAL TIME LBMP									
Price *	\$62.38	\$84.03							
Standard Deviation	\$32.76	\$42.22							
Load Weighted Price **	\$65.19	\$86.80							
Average Daily Energy Sendout/Month GWh	449	471							

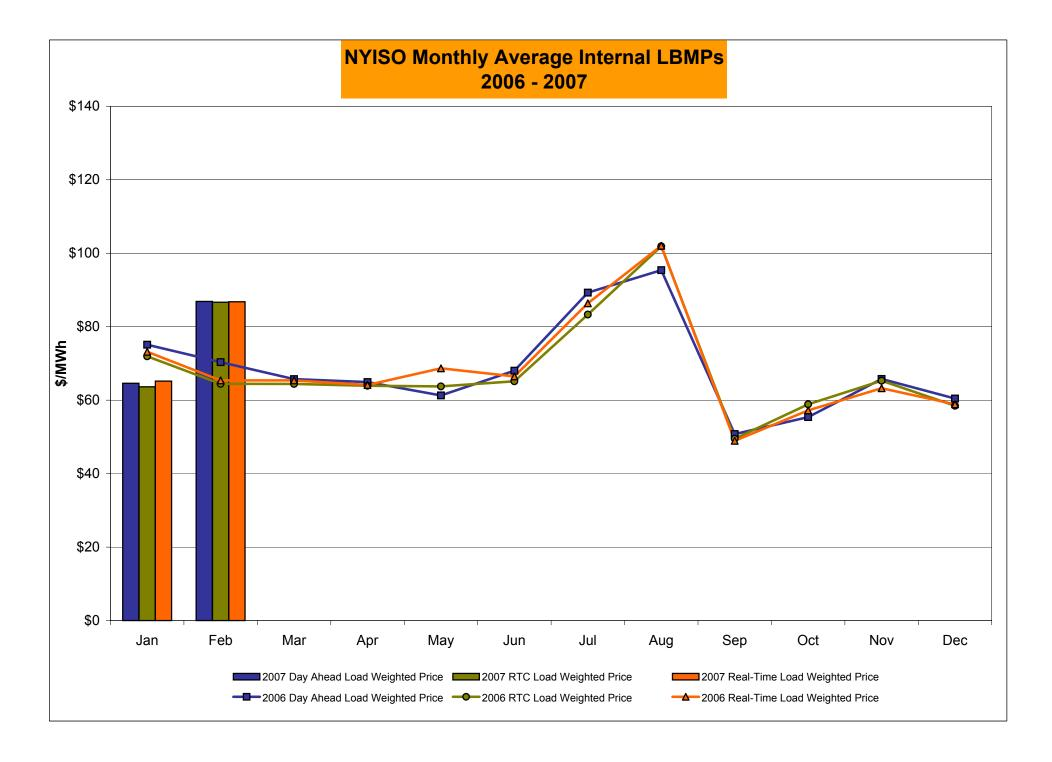
NYISO Markets 2006 Energy Statistics

	January	February	<u>March</u>	<u>April</u>	May	<u>June</u>	<u>July</u>	<u>August</u>	<u>September</u>	October	November [December
DAY AHEAD LBMP	-		<u> </u>			<u> </u>			-			
Price *	\$73.28	\$68.90	\$64.31	\$63.21	\$59.31	\$64.40	\$83.27	\$88.13	\$48.97	\$53.46	\$63.47	\$58.14
Standard Deviation	\$15.03	\$12.95	\$11.95	\$13.28	\$13.70	\$22.66	\$40.24	\$50.58	\$12.19	\$16.54	\$18.80	\$19.65
Load Weighted Price **	\$75.09	\$70.34	\$65.74	\$64.93	\$61.29	\$68.02	\$89.27	\$95.39	\$50.76	\$55.39	\$65.78	\$60.45
RTC LBMP												
Price *	\$70.25	\$63.41	\$63.04	\$62.39	\$60.81	\$61.60	\$77.27	\$91.21	\$47.92	\$56.36	\$62.79	\$56.22
Standard Deviation	\$26.63	\$15.86	\$20.50	\$18.82	\$37.26	\$39.82	\$56.30	\$107.73	\$16.64	\$33.37	\$32.34	\$29.15
Load Weighted Price **	\$71.94	\$64.44	\$64.43	\$63.93	\$63.75	\$65.15	\$83.30	\$101.89	\$49.51	\$58.87	\$65.30	\$58.49
REAL TIME LBMP												
Price *	\$70.91	\$63.96	\$63.66	\$62.35	\$63.29	\$61.23	\$78.58	\$89.95	\$47.09	\$54.66	\$60.65	\$55.94
Standard Deviation	\$31.34	\$20.06	\$23.01	\$20.98	\$62.40	\$52.63	\$66.83	\$97.29	\$17.93	\$27.32	\$28.71	\$29.79
Load Weighted Price **	\$73.18	\$65.38	\$65.38	\$64.13	\$68.66	\$66.47	\$86.37	\$102.03	\$48.95	\$57.21	\$63.26	\$58.87
Average Daily Energy Sendout/Month GWh	439	444	428	395	407	471	528	518	430	409	416	435

Market Monitoring Prepared: 3/6/2007 10:00

4-E

^{*} Average zonal load weighted prices.
** Average zonal load weighted prices, load weighted in each hour.



February 2007 Zonal LBMP Statistics for NYISO (\$/MWh)

DAY AUSAD L DMD	WEST Zone A	GENESEE Zone B	NORTH Zone D	CENTRAL Zone C	MOHAWK VALLEY Zone E	CAPITAL Zone F	HUDSON VALLEY Zone G	MILLWOOD Zone H	DUNWOODIE Zone I	NEW YORK CITY Zone J	LONG ISLAND <u>Zone K</u>
DAY AHEAD LBMP	62.02	65.70	60.74	60.40	74.00	05.00	02.04	04.00	04.70	00.44	444.47
Unweighted Price *	63.03	65.70	69.74	69.49	71.92	85.09	83.81	84.86	84.72	92.41	114.17
Standard Deviation	16.56	16.92	17.18	16.76	17.45	18.73	18.25	18.68	18.58	22.57	40.80
RTC LBMP											
Unweighted Price *	62.32	65.00	65.76	67.74	69.40	87.84	84.88	85.53	85.36	90.59	117.20
Standard Deviation	33.58	35.83	39.51	37.72	39.98	41.27	38.85	39.15	39.03	43.80	75.03
REAL TIME LBMP											
Unweighted Price *	62.11	64.75	65.77	67.59	69.29	86.53	83.97	84.61	84.45	89.72	119.83
Standard Deviation	32.11	34.27	40.94	39.32	41.63	43.15	41.43	41.73	41.62	46.97	89.92
					CROSS						
	ONTARIO	HYDRO		NEW	SOUND						
	IESO	QUEBEC	PJM	ENGLAND	CABLE						
					Controllable						
	Zone O	Zone M	Zone P	Zone N	<u>Line</u>						
DAY AHEAD LBMP											
Unweighted Price *	61.33	69.44	67.14	84.08	113.48						
Standard Deviation	16.19	17.58	18.12	18.25	40.65						
RTC LBMP											
Unweighted Price *	57.14	69.60	63.65	79.36	111.43						

19.80

60.22

29.75

90.03

65.12

39.76

48.16

65.93

52.21

19.09

83.18

38.13

Market Monitoring Prepared 3/6/2007 10:15

Standard Deviation

REAL TIME LBMP
Unweighted Price *

Standard Deviation

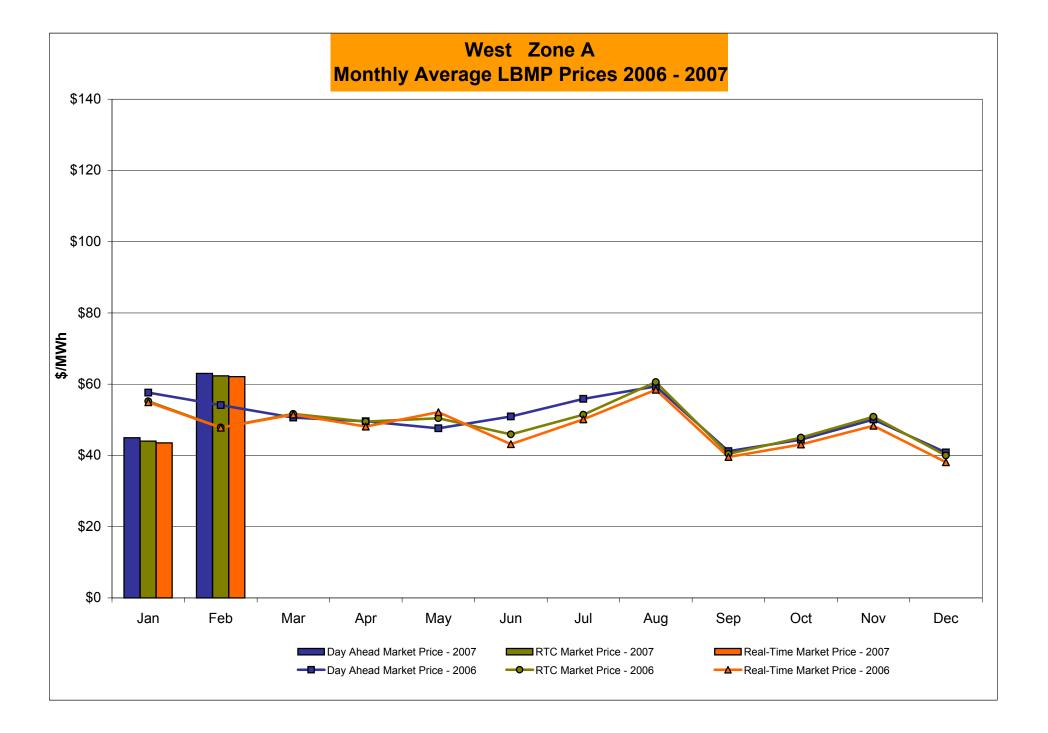
4-G

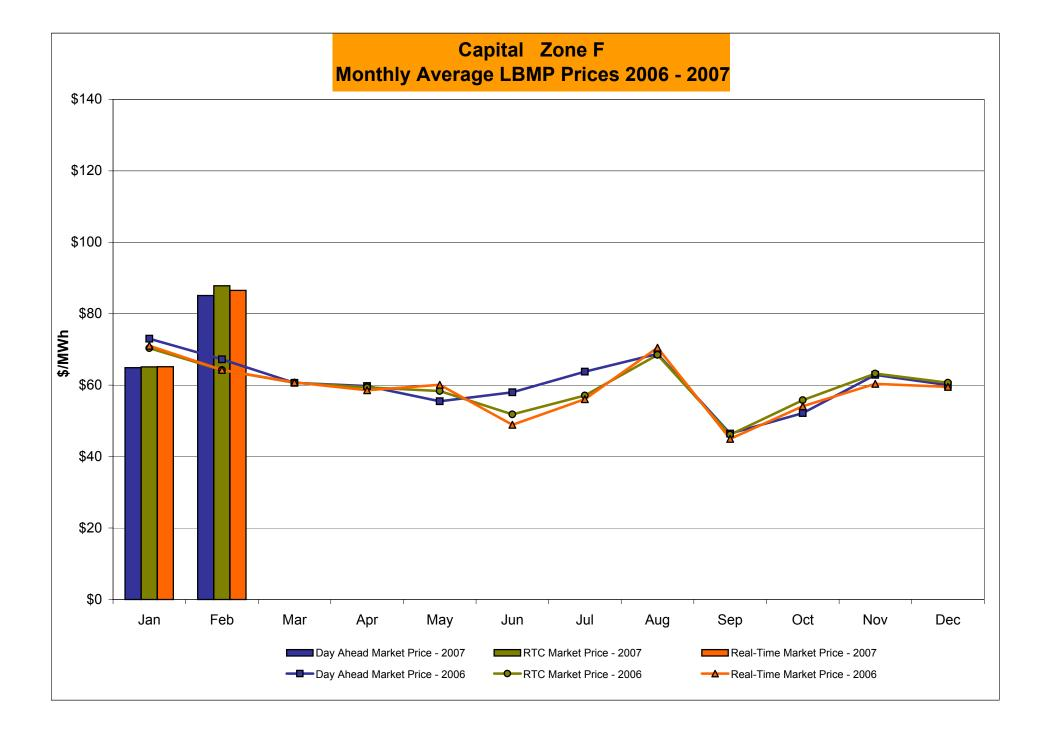
63.94

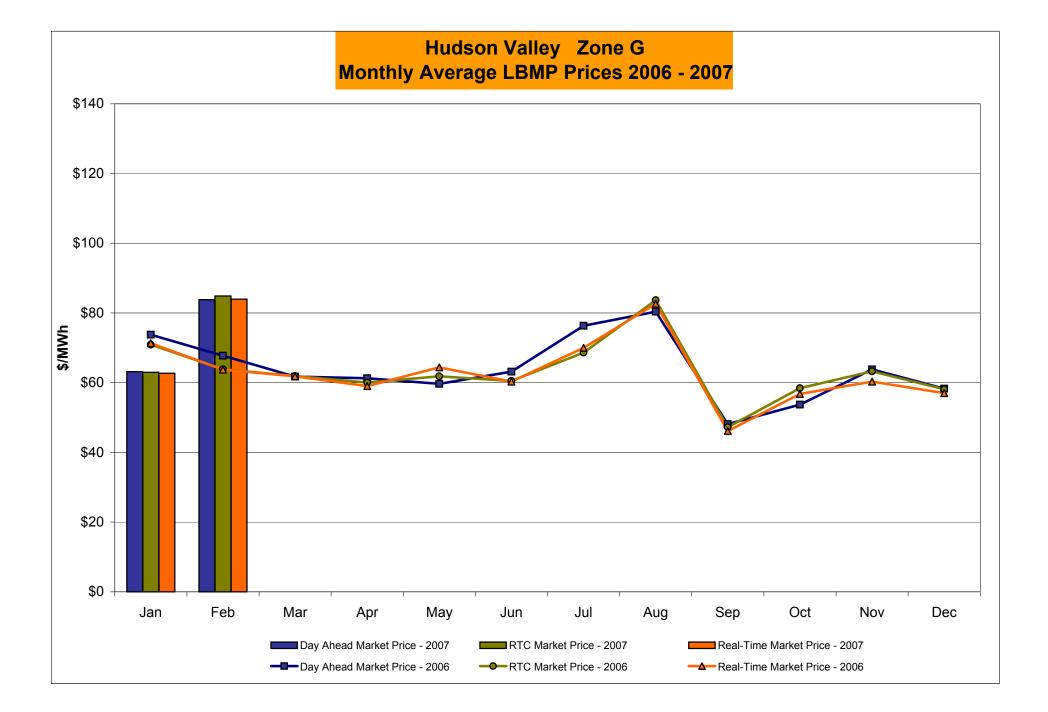
118.76

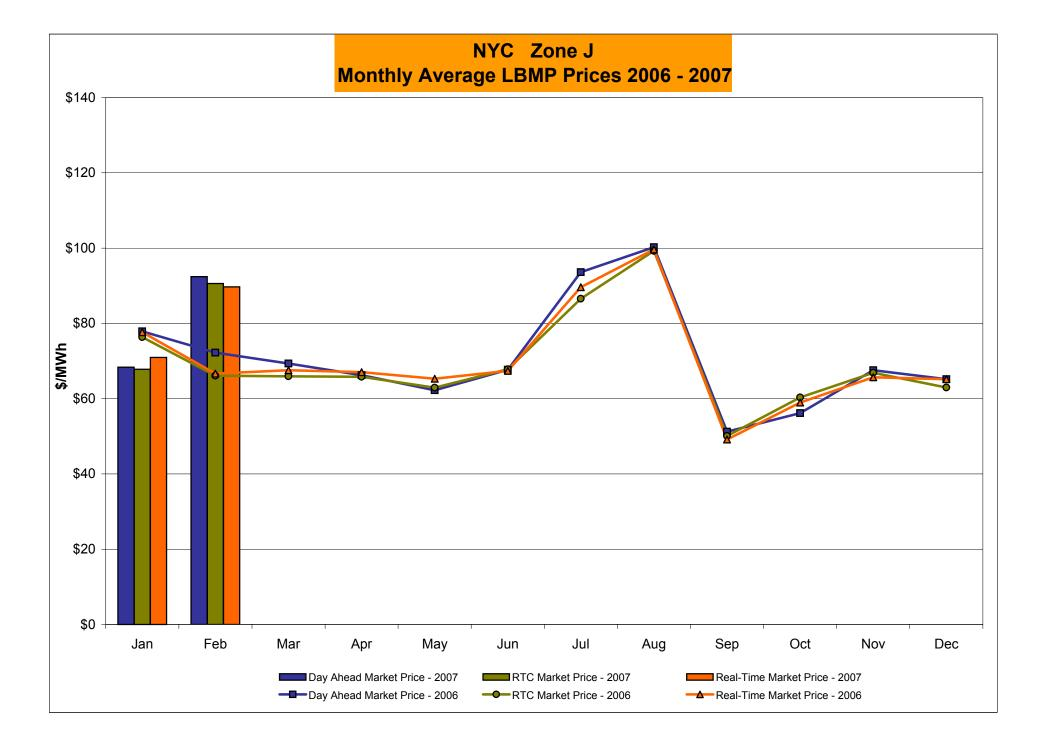
87.48

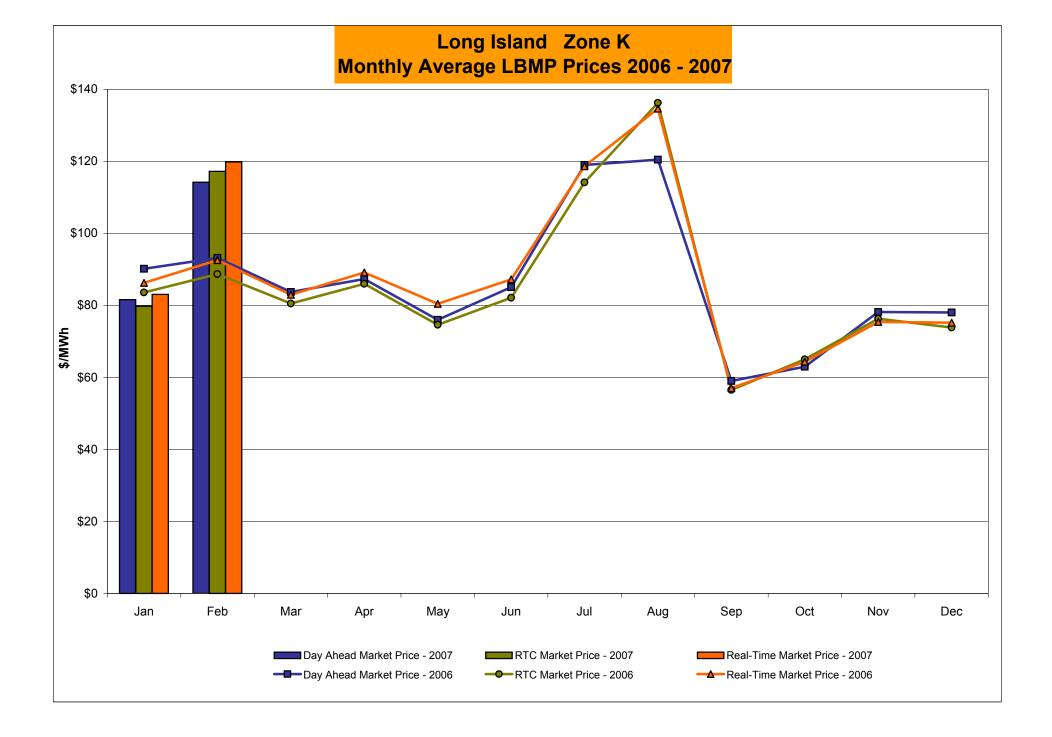
^{*} Straight zonal LBMP averages

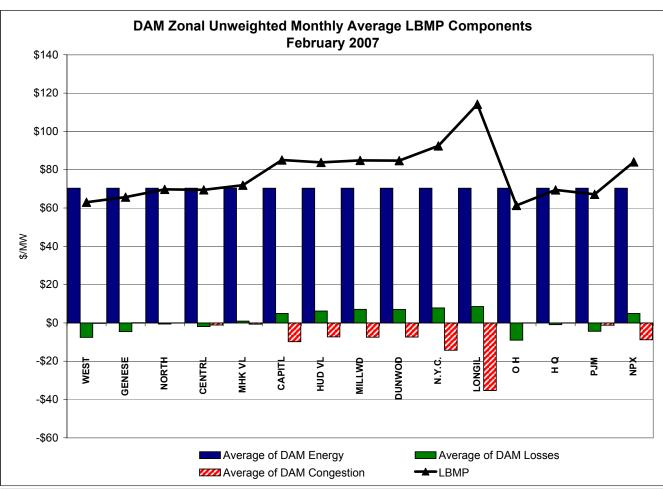


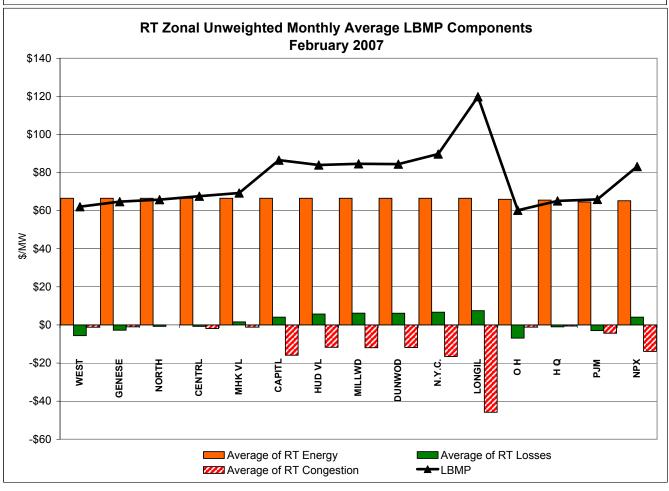




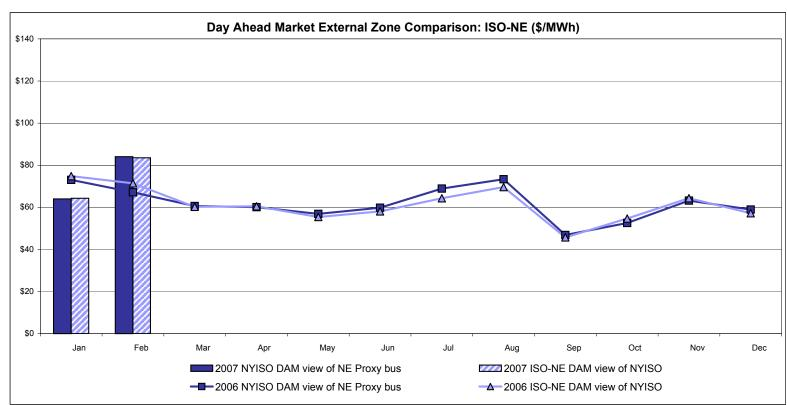


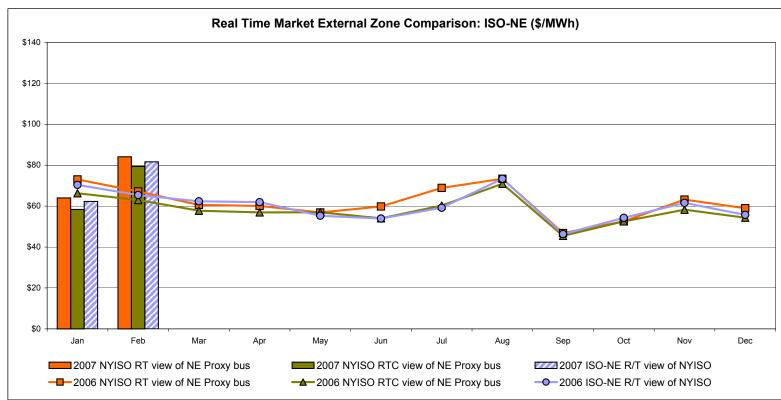






External Comparison ISO-New England





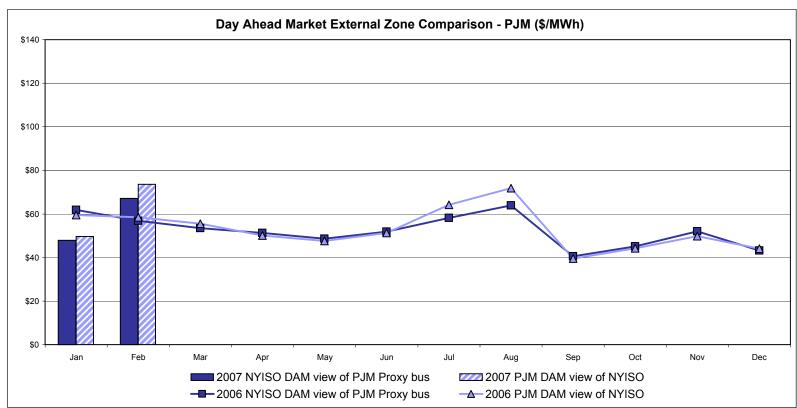
Note:

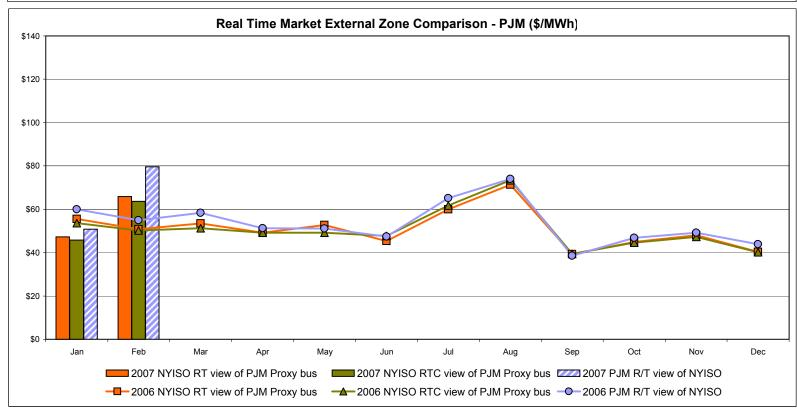
ISO-NE Forecast is an advisory posting @ 18:00 day before.

The DAM and R/T prices at the Roseton interface are used for ISO-NE.

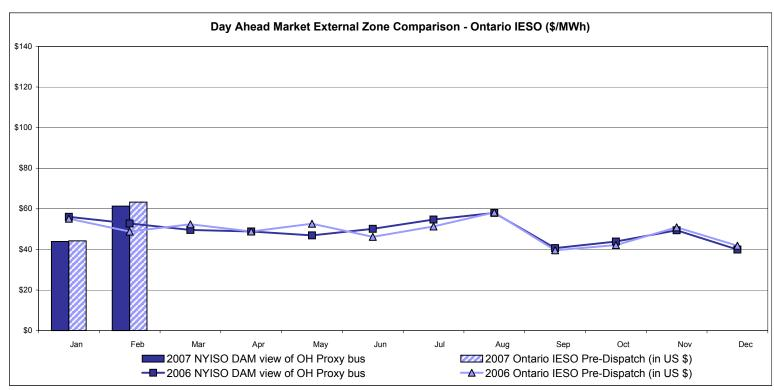
The DAM and R/T prices at the SandyPond interface are used for NYISO.

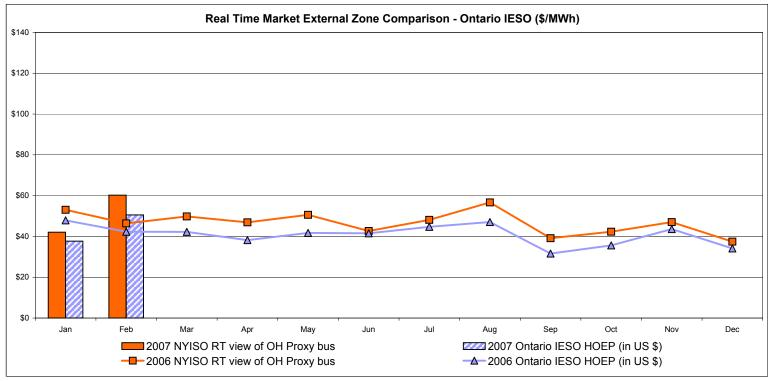
External Comparison PJM





External Comparison Ontario IESO

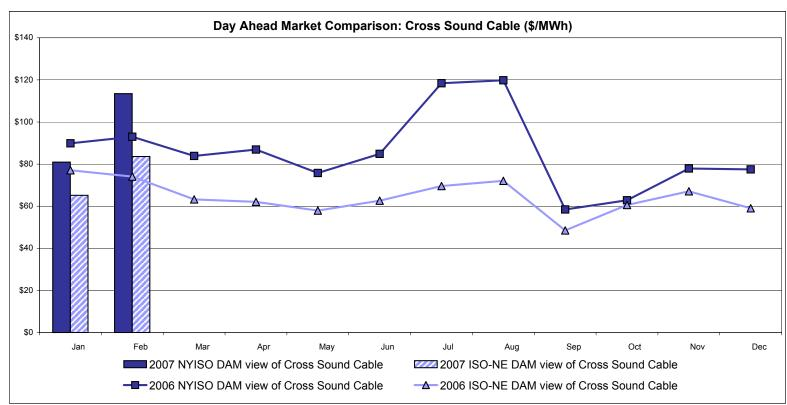


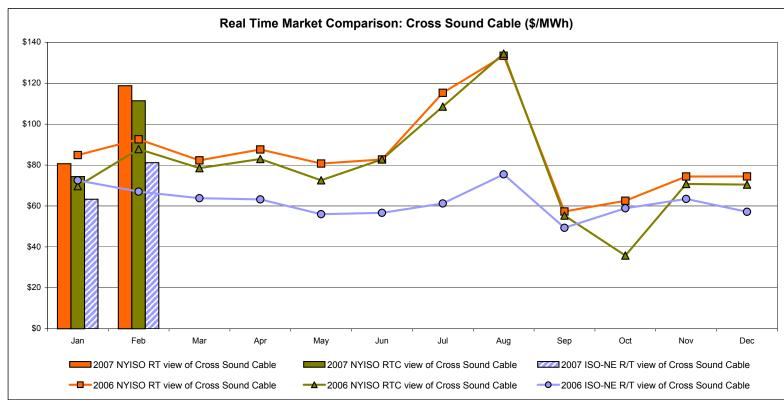


Notes: Exchange factor used for February 2007 was .85 to US \$

HOEP: Hourly Ontario Energy Price Pre-Dispatch: Projected Energy Price

External Controllable Line: Cross Sound Cable (New England)





Note:

ISO-NE Forecast is an advisory posting @ 18:00 day before.

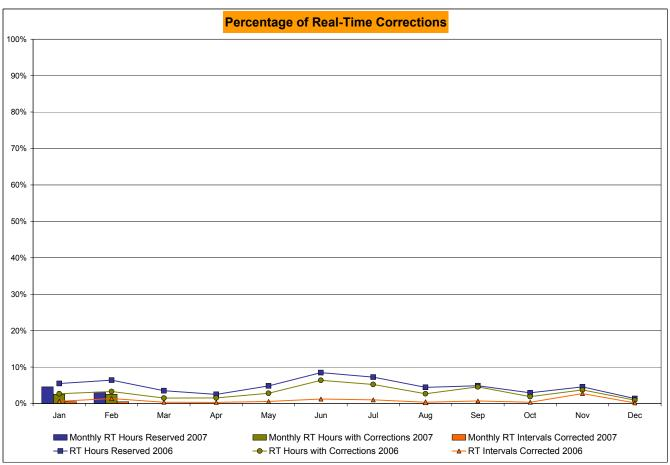
The DAM and R/T prices at the Shorham138 99 interface are used for ISO-NE.

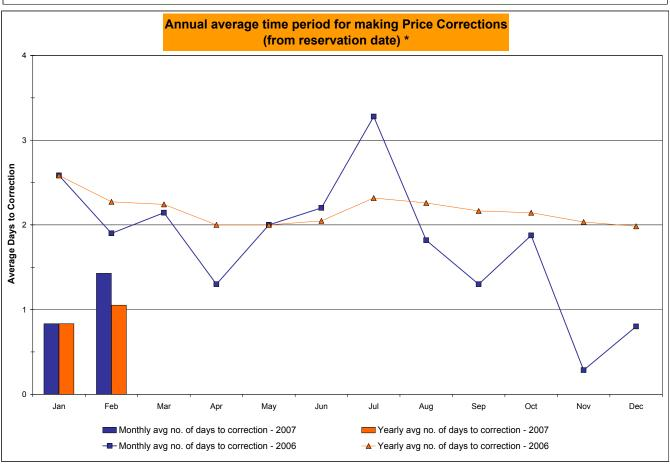
The DAM and R/T prices at the CSC interface are used for NYISO.

NYISO Real Time Price Correction Statistics

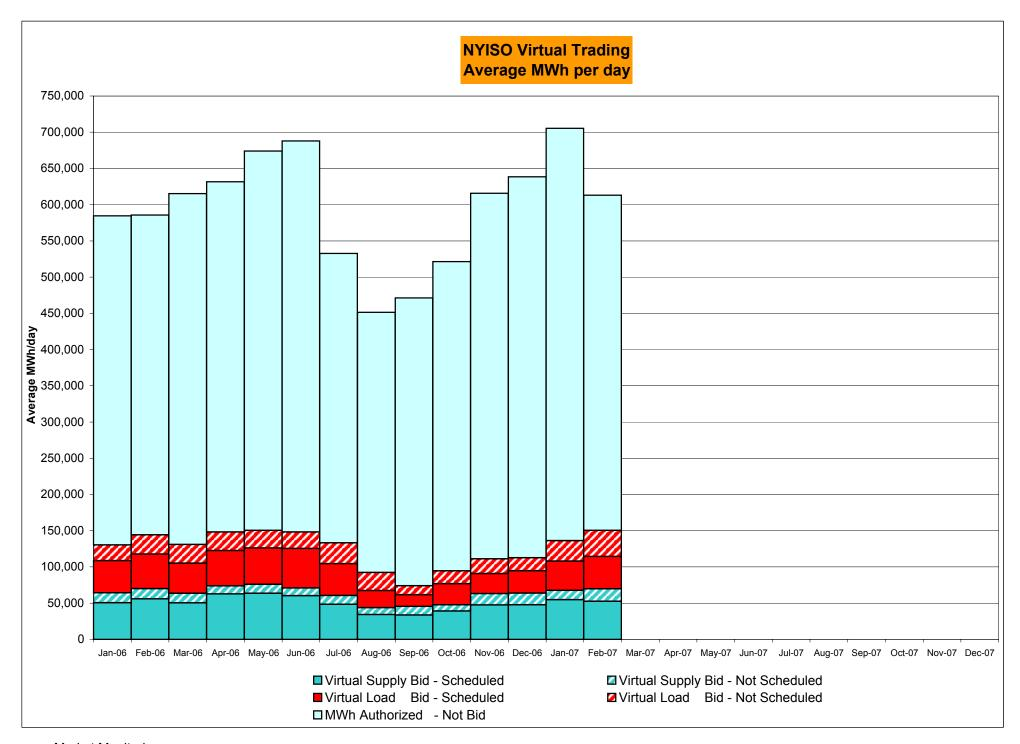
2007		<u>January</u>	February	<u>March</u>	<u>April</u>	May	<u>June</u>	<u>July</u>	<u>August</u>	September	<u>October</u>	November	<u>December</u>
Hour Corrections		40											
Number of hours with corrections	in the month	19	17										
Number of hours	in the month	744	672										
% of hours with corrections	in the month	2.55%	2.53%										
% of hours with corrections	year-to-date	2.55%	2.54%										
Interval Corrections													
Number of intervals corrected	in the month	44	39										
Number of intervals	in the month	8,954	8,115										
% of intervals corrected	in the month	0.49%	0.48%										
% of intervals corrected	year-to-date	0.49%	0.49%										
Hours Reserved													
Number of hours reserved	in the month	34	21										
Number of hours	in the month	744	672										
% of hours reserved	in the month	4.57%	3.13%										
% of hours reserved	year-to-date	4.57%	3.88%										
Days to Correction *													
Avg. number of days to correction	in the month	0.83	1.43										
Avg. number of days to correction	year-to-date	0.83	1.05										
Days Without Corrections													
Days without corrections	in the month	19	21										
Days without corrections	year-to-date	19	40										
2006		January	February	March	April	May	June	July	August	September	October	November	December
2006 Hour Corrections		<u>January</u>	<u>February</u>	<u>March</u>	<u>April</u>	<u>May</u>	<u>June</u>	<u>July</u>	<u>August</u>	September	<u>October</u>	November	<u>December</u>
	in the month	<u>January</u> 20	February 22	March 11	<u>April</u> 11	<u>May</u> 21	<u>June</u> 46	<u>July</u> 39	August 20	September 33	October 14	November 27	<u>December</u> 7
Hour Corrections Number of hours with corrections		20	22	11	11		46	39	20		14	27	7
Hour Corrections	in the month in the month in the month					21	· <u></u>			33			
Hour Corrections Number of hours with corrections Number of hours % of hours with corrections	in the month in the month	20 744 2.69%	22 672 3.27%	11 744 1.48%	11 720 1.53%	21 744 2.82%	46 720 6.39%	39 744 5.24%	20 744 2.69%	33 720 4.58%	14 744 1.88%	27 720 3.75%	7 744 0.94%
Hour Corrections Number of hours with corrections Number of hours % of hours with corrections % of hours with corrections	in the month	20 744	22 672	11 744	11 720	21 744	46 720	39 744	20 744	33 720	14 744	27 720	7 744
Hour Corrections Number of hours with corrections Number of hours % of hours with corrections % of hours with corrections Interval Corrections	in the month in the month year-to-date	20 744 2.69% 2.69%	22 672 3.27% 2.97%	11 744 1.48% 2.45%	11 720 1.53% 2.22%	21 744 2.82% 2.35%	46 720 6.39% 3.02%	39 744 5.24% 3.34%	20 744 2.69% 3.26%	33 720 4.58% 3.40%	14 744 1.88% 3.25%	27 720 3.75% 3.29%	7 744 0.94%
Hour Corrections Number of hours with corrections Number of hours % of hours with corrections % of hours with corrections	in the month in the month	20 744 2.69% 2.69%	22 672 3.27% 2.97%	11 744 1.48% 2.45%	11 720 1.53% 2.22%	21 744 2.82% 2.35%	46 720 6.39% 3.02%	39 744 5.24% 3.34%	20 744 2.69% 3.26%	33 720 4.58% 3.40%	14 744 1.88% 3.25%	27 720 3.75% 3.29%	7 744 0.94% 3.09%
Hour Corrections Number of hours with corrections Number of hours % of hours with corrections % of hours with corrections Interval Corrections Number of intervals corrected	in the month in the month year-to-date in the month	20 744 2.69% 2.69%	22 672 3.27% 2.97%	11 744 1.48% 2.45%	11 720 1.53% 2.22%	21 744 2.82% 2.35%	46 720 6.39% 3.02%	39 744 5.24% 3.34%	20 744 2.69% 3.26%	33 720 4.58% 3.40%	14 744 1.88% 3.25%	27 720 3.75% 3.29%	7 744 0.94% 3.09%
Hour Corrections Number of hours with corrections Number of hours % of hours with corrections % of hours with corrections Interval Corrections Number of intervals corrected Number of intervals % of intervals corrected	in the month in the month year-to-date in the month in the month in the month	20 744 2.69% 2.69% 54 9,004 0.60%	22 672 3.27% 2.97% 112 8,129 1.38%	11 744 1.48% 2.45% 33 9,035 0.37%	11 720 1.53% 2.22% 27 8,779 0.31%	21 744 2.82% 2.35% 51 9,037 0.56%	46 720 6.39% 3.02% 107 8,742 1.22%	39 744 5.24% 3.34% 92 9,083 1.01%	20 744 2.69% 3.26% 31 9,088 0.34%	33 720 4.58% 3.40% 63 8,776 0.72%	14 744 1.88% 3.25% 30 9,021 0.33%	27 720 3.75% 3.29% 235 8,700 2.70%	7 744 0.94% 3.09% 14 8,916 0.16%
Hour Corrections Number of hours with corrections Number of hours % of hours with corrections % of hours with corrections Interval Corrections Number of intervals corrected Number of intervals % of intervals corrected % of intervals corrected	in the month in the month year-to-date in the month in the month	20 744 2.69% 2.69% 54 9,004	22 672 3.27% 2.97% 112 8,129	11 744 1.48% 2.45% 33 9,035	11 720 1.53% 2.22% 27 8,779	21 744 2.82% 2.35% 51 9,037	46 720 6.39% 3.02%	39 744 5.24% 3.34% 92 9,083	20 744 2.69% 3.26% 31 9,088	33 720 4.58% 3.40% 63 8,776	14 744 1.88% 3.25% 30 9,021	27 720 3.75% 3.29% 235 8,700	7 744 0.94% 3.09% 14 8,916
Hour Corrections Number of hours with corrections Number of hours % of hours with corrections % of hours with corrections Interval Corrections Number of intervals corrected Number of intervals % of intervals corrected % of intervals corrected Hours Reserved	in the month in the month year-to-date in the month in the month in the month year-to-date	20 744 2.69% 2.69% 54 9,004 0.60%	22 672 3.27% 2.97% 112 8,129 1.38% 0.97%	11 744 1.48% 2.45% 33 9,035 0.37% 0.76%	11 720 1.53% 2.22% 27 8,779 0.31% 0.65%	21 744 2.82% 2.35% 51 9,037 0.56% 0.63%	46 720 6.39% 3.02% 107 8,742 1.22% 0.73%	39 744 5.24% 3.34% 92 9,083 1.01% 0.77%	20 744 2.69% 3.26% 31 9,088 0.34% 0.72%	33 720 4.58% 3.40% 63 8,776 0.72% 0.72%	14 744 1.88% 3.25% 30 9,021 0.33% 0.68%	27 720 3.75% 3.29% 235 8,700 2.70% 0.86%	7 744 0.94% 3.09% 14 8,916 0.16% 0.80%
Hour Corrections Number of hours with corrections Number of hours % of hours with corrections % of hours with corrections Interval Corrections Number of intervals corrected Number of intervals % of intervals corrected % of intervals corrected Hours Reserved Number of hours reserved	in the month in the month year-to-date in the month in the month in the month year-to-date in the month year-to-date	20 744 2.69% 2.69% 54 9,004 0.60% 0.60%	22 672 3.27% 2.97% 112 8,129 1.38% 0.97%	11 744 1.48% 2.45% 33 9,035 0.37% 0.76%	11 720 1.53% 2.22% 27 8,779 0.31% 0.65%	21 744 2.82% 2.35% 51 9,037 0.56% 0.63%	46 720 6.39% 3.02% 107 8,742 1.22% 0.73%	39 744 5.24% 3.34% 92 9,083 1.01% 0.77%	20 744 2.69% 3.26% 31 9,088 0.34% 0.72%	33 720 4.58% 3.40% 63 8,776 0.72% 0.72%	14 744 1.88% 3.25% 30 9,021 0.33% 0.68%	27 720 3.75% 3.29% 235 8,700 2.70% 0.86%	7 744 0.94% 3.09% 14 8,916 0.16% 0.80%
Hour Corrections Number of hours with corrections Number of hours % of hours with corrections % of hours with corrections Interval Corrections Number of intervals corrected Number of intervals % of intervals corrected % of intervals corrected Hours Reserved Number of hours reserved Number of hours	in the month in the month year-to-date in the month in the month in the month year-to-date in the month year-to-date	20 744 2.69% 2.69% 54 9,004 0.60% 0.60%	22 672 3.27% 2.97% 112 8,129 1.38% 0.97%	11 744 1.48% 2.45% 33 9,035 0.37% 0.76%	11 720 1.53% 2.22% 27 8,779 0.31% 0.65%	21 744 2.82% 2.35% 51 9,037 0.56% 0.63%	46 720 6.39% 3.02% 107 8,742 1.22% 0.73%	39 744 5.24% 3.34% 92 9,083 1.01% 0.77%	20 744 2.69% 3.26% 31 9,088 0.34% 0.72%	33 720 4.58% 3.40% 63 8,776 0.72% 0.72%	14 744 1.88% 3.25% 30 9,021 0.33% 0.68%	27 720 3.75% 3.29% 235 8,700 2.70% 0.86%	7 744 0.94% 3.09% 14 8,916 0.16% 0.80%
Hour Corrections Number of hours with corrections Number of hours % of hours with corrections % of hours with corrections Interval Corrections Number of intervals corrected Number of intervals % of intervals corrected % of intervals corrected Hours Reserved Number of hours reserved	in the month in the month year-to-date in the month in the month in the month year-to-date in the month year-to-date	20 744 2.69% 2.69% 54 9,004 0.60% 0.60%	22 672 3.27% 2.97% 112 8,129 1.38% 0.97%	11 744 1.48% 2.45% 33 9,035 0.37% 0.76%	11 720 1.53% 2.22% 27 8,779 0.31% 0.65%	21 744 2.82% 2.35% 51 9,037 0.56% 0.63%	46 720 6.39% 3.02% 107 8,742 1.22% 0.73%	39 744 5.24% 3.34% 92 9,083 1.01% 0.77%	20 744 2.69% 3.26% 31 9,088 0.34% 0.72%	33 720 4.58% 3.40% 63 8,776 0.72% 0.72% 35 720 4.86%	14 744 1.88% 3.25% 30 9,021 0.33% 0.68%	27 720 3.75% 3.29% 235 8,700 2.70% 0.86%	7 744 0.94% 3.09% 14 8,916 0.16% 0.80%
Hour Corrections Number of hours with corrections Number of hours % of hours with corrections % of hours with corrections Interval Corrections Number of intervals corrected Number of intervals % of intervals corrected % of intervals corrected Hours Reserved Number of hours reserved Number of hours % of hours reserved	in the month in the month year-to-date in the month in the month in the month year-to-date in the month year-to-date	20 744 2.69% 2.69% 54 9,004 0.60% 0.60%	22 672 3.27% 2.97% 112 8,129 1.38% 0.97%	11 744 1.48% 2.45% 33 9,035 0.37% 0.76%	11 720 1.53% 2.22% 27 8,779 0.31% 0.65%	21 744 2.82% 2.35% 51 9,037 0.56% 0.63%	46 720 6.39% 3.02% 107 8,742 1.22% 0.73%	39 744 5.24% 3.34% 92 9,083 1.01% 0.77%	20 744 2.69% 3.26% 31 9,088 0.34% 0.72%	33 720 4.58% 3.40% 63 8,776 0.72% 0.72%	14 744 1.88% 3.25% 30 9,021 0.33% 0.68%	27 720 3.75% 3.29% 235 8,700 2.70% 0.86%	7 744 0.94% 3.09% 14 8,916 0.16% 0.80%
Hour Corrections Number of hours with corrections Number of hours % of hours with corrections % of hours with corrections Interval Corrections Number of intervals corrected Number of intervals % of intervals corrected % of intervals corrected Hours Reserved Number of hours reserved Number of hours % of hours reserved % of hours reserved Days to Correction *	in the month in the month year-to-date in the month in the month in the month year-to-date in the month in the month in the month in the month year-to-date	20 744 2.69% 2.69% 54 9,004 0.60% 0.60% 41 744 5.51%	22 672 3.27% 2.97% 112 8,129 1.38% 0.97% 43 672 6.40% 5.93%	11 744 1.48% 2.45% 33 9,035 0.37% 0.76% 26 744 3.49% 5.09%	11 720 1.53% 2.22% 27 8,779 0.31% 0.65% 18 720 2.50% 4.44%	21 744 2.82% 2.35% 51 9,037 0.56% 0.63% 36 744 4.84% 4.53%	46 720 6.39% 3.02% 107 8,742 1.22% 0.73% 61 720 8.47% 5.18%	39 744 5.24% 3.34% 92 9,083 1.01% 0.77% 54 744 7.26% 5.48%	20 744 2.69% 3.26% 31 9,088 0.34% 0.72% 33 744 4.44% 5.35%	33 720 4.58% 3.40% 63 8,776 0.72% 0.72% 35 720 4.86% 5.30%	14 744 1.88% 3.25% 30 9,021 0.33% 0.68% 22 744 2.96% 5.06%	27 720 3.75% 3.29% 235 8,700 2.70% 0.86% 33 720 4.58% 5.01%	7 744 0.94% 3.09% 14 8,916 0.16% 0.80% 10 744 1.34% 4.70%
Hour Corrections Number of hours with corrections Number of hours % of hours with corrections % of hours with corrections Interval Corrections Number of intervals corrected Number of intervals % of intervals corrected % of intervals corrected Hours Reserved Number of hours reserved Number of hours % of hours reserved % of hours reserved Days to Correction * Avg. number of days to corrections	in the month in the month year-to-date in the month in the month in the month year-to-date in the month year-to-date in the month	20 744 2.69% 2.69% 54 9,004 0.60% 0.60% 41 744 5.51% 5.51%	22 672 3.27% 2.97% 112 8,129 1.38% 0.97% 43 672 6.40% 5.93%	11 744 1.48% 2.45% 33 9,035 0.37% 0.76% 26 744 3.49% 5.09%	11 720 1.53% 2.22% 27 8,779 0.31% 0.65% 18 720 2.50% 4.44%	21 744 2.82% 2.35% 51 9,037 0.56% 0.63% 36 744 4.84% 4.53%	46 720 6.39% 3.02% 107 8,742 1.22% 0.73% 61 720 8.47% 5.18%	39 744 5.24% 3.34% 92 9,083 1.01% 0.77% 54 744 7.26% 5.48%	20 744 2.69% 3.26% 31 9,088 0.34% 0.72% 33 744 4.44% 5.35%	33 720 4.58% 3.40% 63 8,776 0.72% 0.72% 2.72% 4.86% 5.30%	14 744 1.88% 3.25% 30 9,021 0.33% 0.68% 22 744 2.96% 5.06%	27 720 3.75% 3.29% 235 8,700 2.70% 0.86% 33 720 4.58% 5.01%	7 744 0.94% 3.09% 14 8,916 0.16% 0.80% 10 744 1.34% 4.70% 0.80
Hour Corrections Number of hours with corrections Number of hours % of hours with corrections % of hours with corrections Interval Corrections Number of intervals corrected Number of intervals % of intervals corrected % of intervals corrected Hours Reserved Number of hours reserved Number of hours % of hours reserved % of hours reserved Days to Correction Avg. number of days to correction	in the month in the month year-to-date in the month in the month in the month year-to-date in the month in the month in the month in the month year-to-date	20 744 2.69% 2.69% 54 9,004 0.60% 0.60% 41 744 5.51%	22 672 3.27% 2.97% 112 8,129 1.38% 0.97% 43 672 6.40% 5.93%	11 744 1.48% 2.45% 33 9,035 0.37% 0.76% 26 744 3.49% 5.09%	11 720 1.53% 2.22% 27 8,779 0.31% 0.65% 18 720 2.50% 4.44%	21 744 2.82% 2.35% 51 9,037 0.56% 0.63% 36 744 4.84% 4.53%	46 720 6.39% 3.02% 107 8,742 1.22% 0.73% 61 720 8.47% 5.18%	39 744 5.24% 3.34% 92 9,083 1.01% 0.77% 54 744 7.26% 5.48%	20 744 2.69% 3.26% 31 9,088 0.34% 0.72% 33 744 4.44% 5.35%	33 720 4.58% 3.40% 63 8,776 0.72% 0.72% 35 720 4.86% 5.30%	14 744 1.88% 3.25% 30 9,021 0.33% 0.68% 22 744 2.96% 5.06%	27 720 3.75% 3.29% 235 8,700 2.70% 0.86% 33 720 4.58% 5.01%	7 744 0.94% 3.09% 14 8,916 0.16% 0.80% 10 744 1.34% 4.70%
Hour Corrections Number of hours with corrections Number of hours % of hours with corrections % of hours with corrections Interval Corrections Number of intervals corrected Number of intervals % of intervals corrected % of intervals corrected Hours Reserved Number of hours reserved Number of hours % of hours reserved % of hours reserved Yof hours reserved Days to Correction Avg. number of days to correction Days Without Corrections	in the month in the month year-to-date in the month in the month in the month year-to-date in the month year-to-date in the month year-to-date	20 744 2.69% 2.69% 54 9,004 0.60% 0.60% 41 744 5.51% 5.51%	22 672 3.27% 2.97% 112 8,129 1.38% 0.97% 43 672 6.40% 5.93%	11 744 1.48% 2.45% 33 9,035 0.37% 0.76% 26 744 3.49% 5.09% 2.14 2.24	11 720 1.53% 2.22% 27 8,779 0.31% 0.65% 18 720 2.50% 4.44%	21 744 2.82% 2.35% 51 9,037 0.56% 0.63% 36 744 4.84% 4.53% 2.00 2.00	46 720 6.39% 3.02% 107 8,742 1.22% 0.73% 61 720 8.47% 5.18% 2.20 2.05	39 744 5.24% 3.34% 92 9,083 1.01% 0.77% 54 744 7.26% 5.48% 3.28 2.32	20 744 2.69% 3.26% 31 9,088 0.34% 0.72% 33 744 4.44% 5.35% 1.82 2.26	33 720 4.58% 3.40% 63 8,776 0.72% 0.72% 35 720 4.86% 5.30%	14 744 1.88% 3.25% 30 9,021 0.33% 0.68% 22 744 2.96% 5.06% 1.88 2.14	27 720 3.75% 3.29% 235 8,700 2.70% 0.86% 33 720 4.58% 5.01% 0.29 2.03	7 744 0.94% 3.09% 14 8,916 0.16% 0.80% 10 744 1.34% 4.70% 0.80 1.98
Hour Corrections Number of hours with corrections Number of hours % of hours with corrections % of hours with corrections Interval Corrections Number of intervals corrected Number of intervals % of intervals corrected % of intervals corrected Hours Reserved Number of hours reserved Number of hours % of hours reserved % of hours reserved Days to Correction Avg. number of days to correction	in the month in the month year-to-date in the month in the month in the month year-to-date in the month year-to-date in the month	20 744 2.69% 2.69% 54 9,004 0.60% 0.60% 41 744 5.51% 5.51%	22 672 3.27% 2.97% 112 8,129 1.38% 0.97% 43 672 6.40% 5.93%	11 744 1.48% 2.45% 33 9,035 0.37% 0.76% 26 744 3.49% 5.09%	11 720 1.53% 2.22% 27 8,779 0.31% 0.65% 18 720 2.50% 4.44%	21 744 2.82% 2.35% 51 9,037 0.56% 0.63% 36 744 4.84% 4.53%	46 720 6.39% 3.02% 107 8,742 1.22% 0.73% 61 720 8.47% 5.18%	39 744 5.24% 3.34% 92 9,083 1.01% 0.77% 54 744 7.26% 5.48%	20 744 2.69% 3.26% 31 9,088 0.34% 0.72% 33 744 4.44% 5.35%	33 720 4.58% 3.40% 63 8,776 0.72% 0.72% 2.72% 4.86% 5.30%	14 744 1.88% 3.25% 30 9,021 0.33% 0.68% 22 744 2.96% 5.06%	27 720 3.75% 3.29% 235 8,700 2.70% 0.86% 33 720 4.58% 5.01%	7 744 0.94% 3.09% 14 8,916 0.16% 0.80% 10 744 1.34% 4.70% 0.80

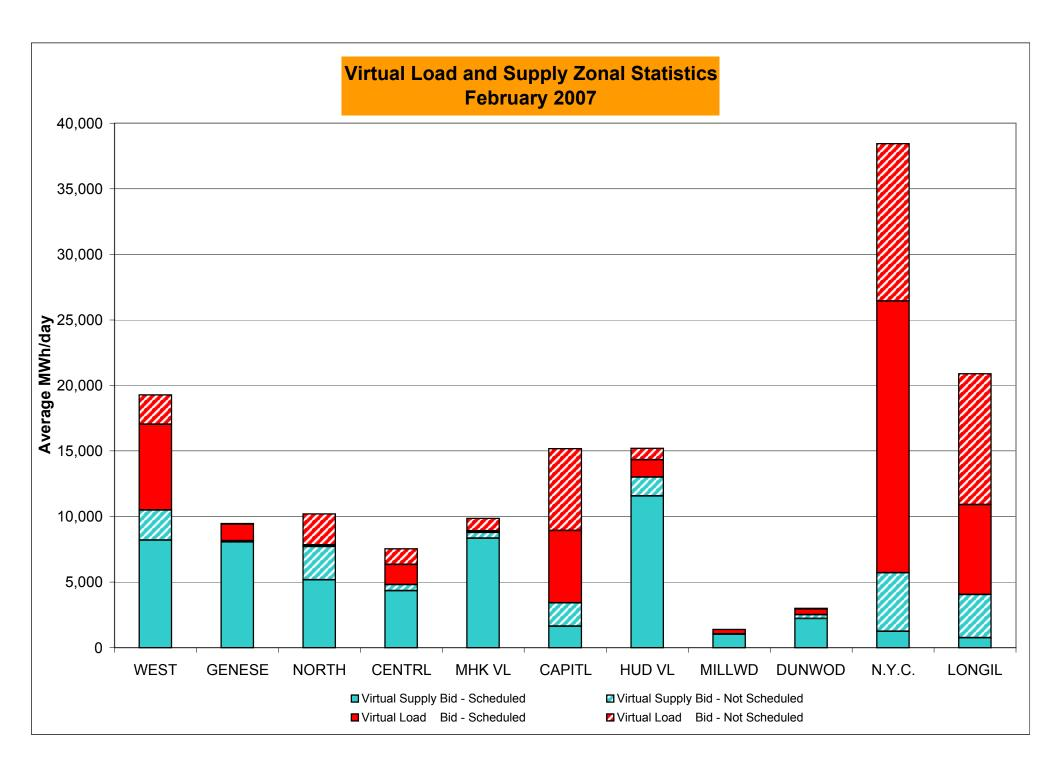
^{*} Calendar days from reservation date.





^{*} Calendar days from reservation date.



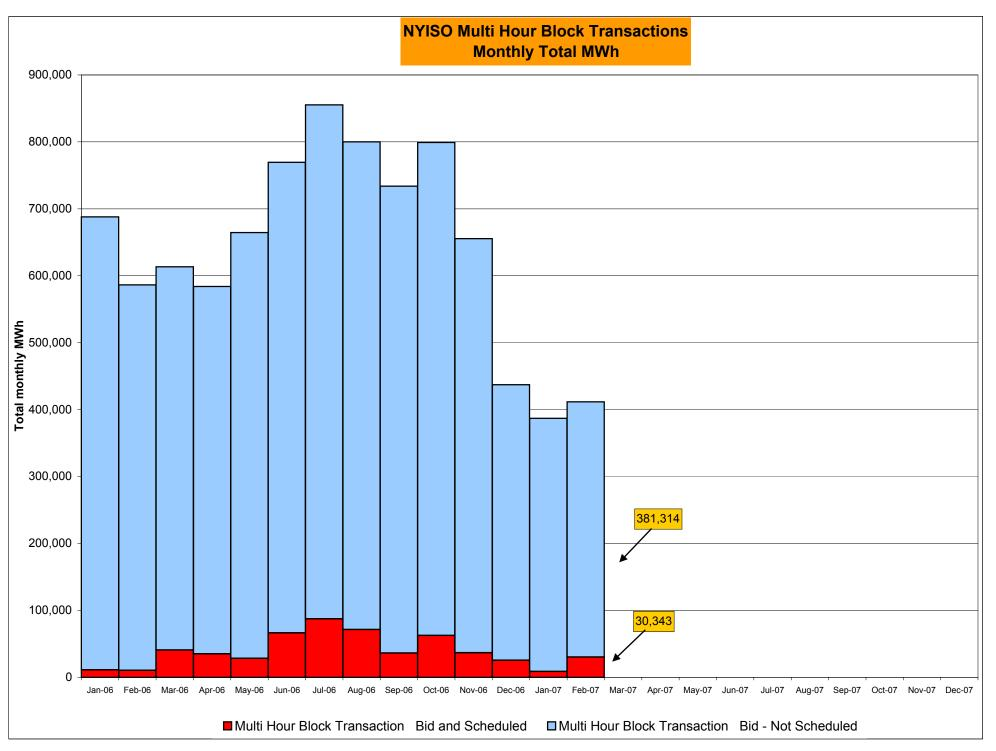


4-U

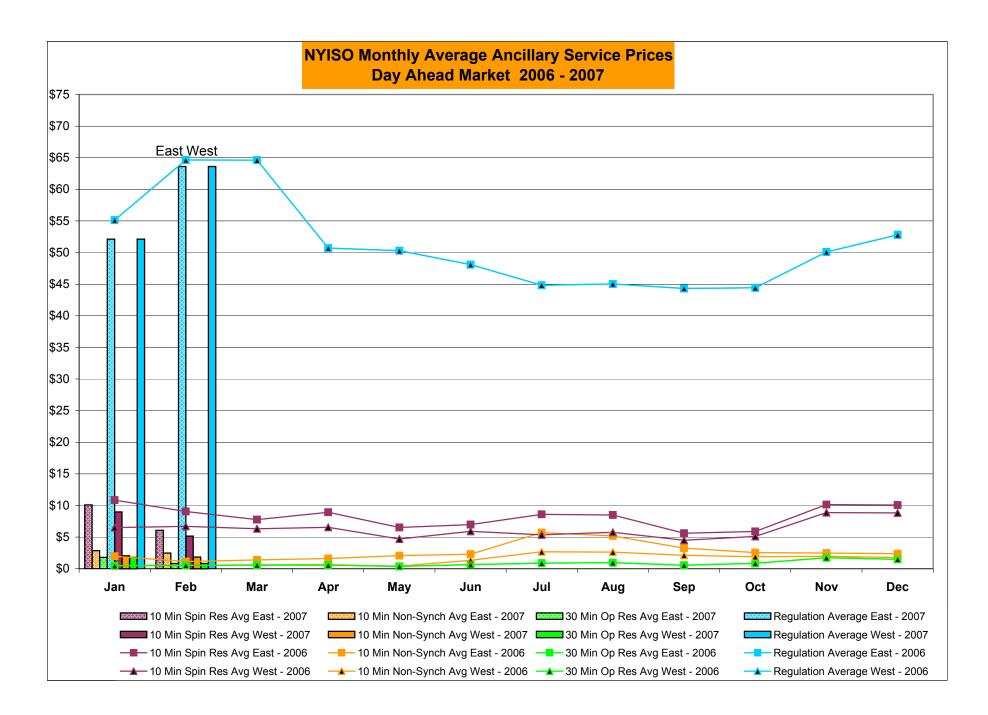
Market Monitoring

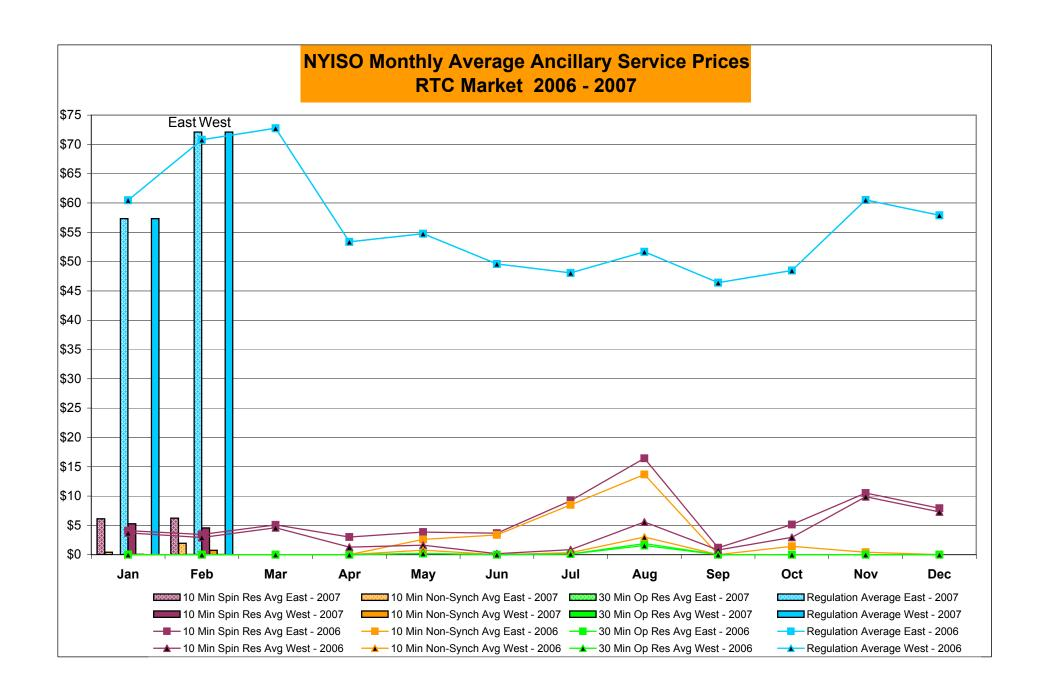
Prepared: 3/6/2007 14:15

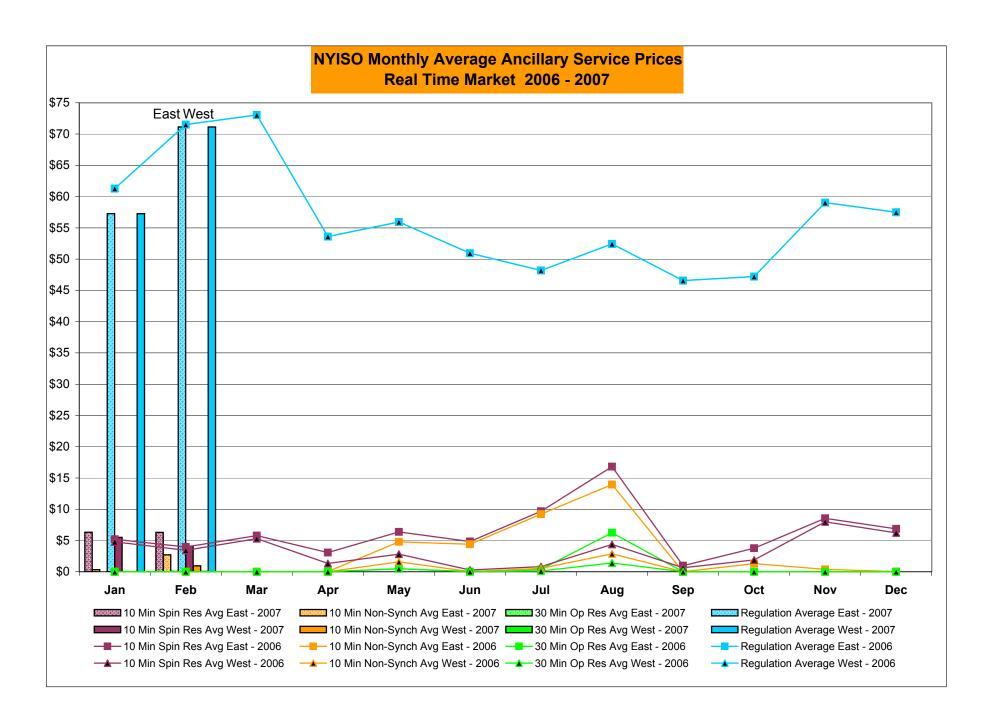
	1	Virtual L	oad Rid	Virtual Su	innly Rid			Vietual I	oad Bid	Virtual Co	upply Bid			Virtual I	oad Bid	Virtual Su	innly Rid
		VIIIuai L	Not	VII tuai St	Not			VIIIuai L	Not	virtuai St	Not			viituai L	Not	virtuai St	Not
Zone	Date	Scheduled	Scheduled	Scheduled	Scheduled	Zone	Date	Scheduled		Scheduled		Zone	Date	Scheduled	Scheduled	Scheduled	Scheduled
WEST	Jan-07	5,737	974	9,006	1,063	MHK VL	Jan-07	125	952	7,872	450	DUNWOD				2,560	131
WEST	Feb-07	6,545	2,261	8,207	2,278	WITH VL	Feb-07	120	952	8,339	452	DONWOD	Feb-07	431		2,300	292
	Mar-07	0,545	2,201	0,207	2,210		Mar-07	120	931	0,339	432		Mar-07	431	39	2,222	232
	Apr-07						Apr-07						Apr-07				
	May-07						May-07						May-07				
	Jun-07						Jun-07						Jun-07				
	Jul-07						Jul-07						Jul-07				
	Aug-07						Aug-07						Aug-07				
	Sep-07						Sep-07						Sep-07				
	Oct-07						Oct-07						Oct-07				
	Nov-07						Nov-07						Nov-07				
	Dec-07						Dec-07						Dec-07				
	III								ı								
GENESE		1,034	109	8,201	68	CAPITL	Jan-07	4,704	5,082	2,189	2,757	N.Y.C.	Jan-07			2,811	3,033
	Feb-07	1,264	45	8,050	113		Feb-07	5,507	6,247	1,636	1,785		Feb-07	20,717	12,000	1,243	4,469
	Mar-07						Mar-07						Mar-07				
	Apr-07						Apr-07						Apr-07				
	May-07						May-07						May-07				
	Jun-07						Jun-07						Jun-07				
	Jul-07						Jul-07						Jul-07				
	Aug-07						Aug-07						Aug-07				
	Sep-07						Sep-07						Sep-07				
	Oct-07						Oct-07						Oct-07				
	Nov-07						Nov-07						Nov-07				
	Dec-07						Dec-07						Dec-07				
		1				T					1	T					
NORTH	Jan-07	176	2,309	5,826	1,619	HUD VL	Jan-07	1,714		9,364		LONGIL	Jan-07	5,703		2,063	2,518
	Feb-07	103	2,381	5,185	2,539		Feb-07	1,302	889	11,559	1,461		Feb-07		9,983	757	3,293
	Mar-07						Mar-07						Mar-07				
	Apr-07						Apr-07						Apr-07				
	May-07 Jun-07						May-07 Jun-07						May-07 Jun-07				
	Jul-07						Jul-07						Jul-07				
	Aug-07						Aug-07						Aug-07				
	Sep-07						Sep-07						Sep-07				
	Oct-07						Oct-07						Oct-07				
	Nov-07						Nov-07						Nov-07				
	Dec-07						Dec-07						Dec-07				
	200 01			I	-		200 01						200 07	I			
CENTRL	Jan-07	1,085	1,116	3,185	568	MILLWD	Jan-07	313	17	1,787	2	NYISO	Jan-07	40,385	28,353	54,863	12,649
	Feb-07	1,539	1,214	4,350	450		Feb-07	344	4	1,032	7		Feb-07			52,580	17,137
	Mar-07	.,500	.,	.,500			Mar-07	3		.,502	· ·		Mar-07	,,, = .	22,300	12,300	,
	Apr-07						Apr-07						Apr-07				
	May-07						May-07						May-07				
	Jun-07						Jun-07						Jun-07				
	Jul-07						Jul-07						Jul-07				
	Aug-07						Aug-07						Aug-07				
	Sep-07						Sep-07						Sep-07				
	Oct-07						Oct-07						Oct-07				
	Nov-07						Nov-07						Nov-07				
	Dec-07						Dec-07						Dec-07				



Market Monitoring Prepared: 3/6/2007 14:00



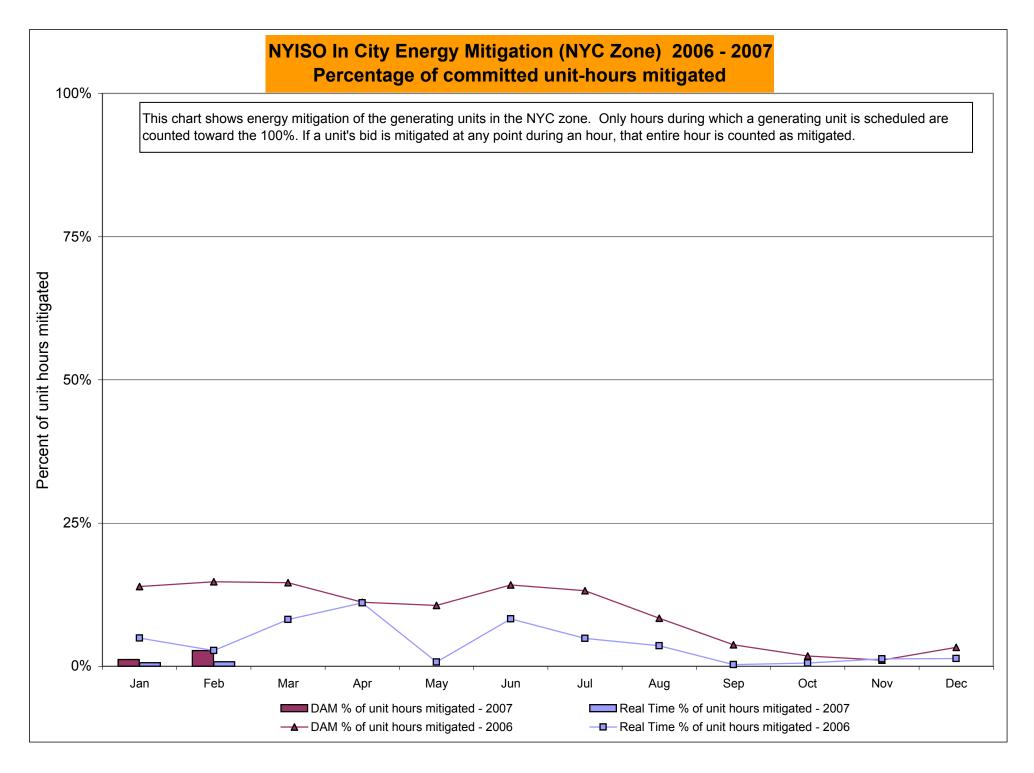


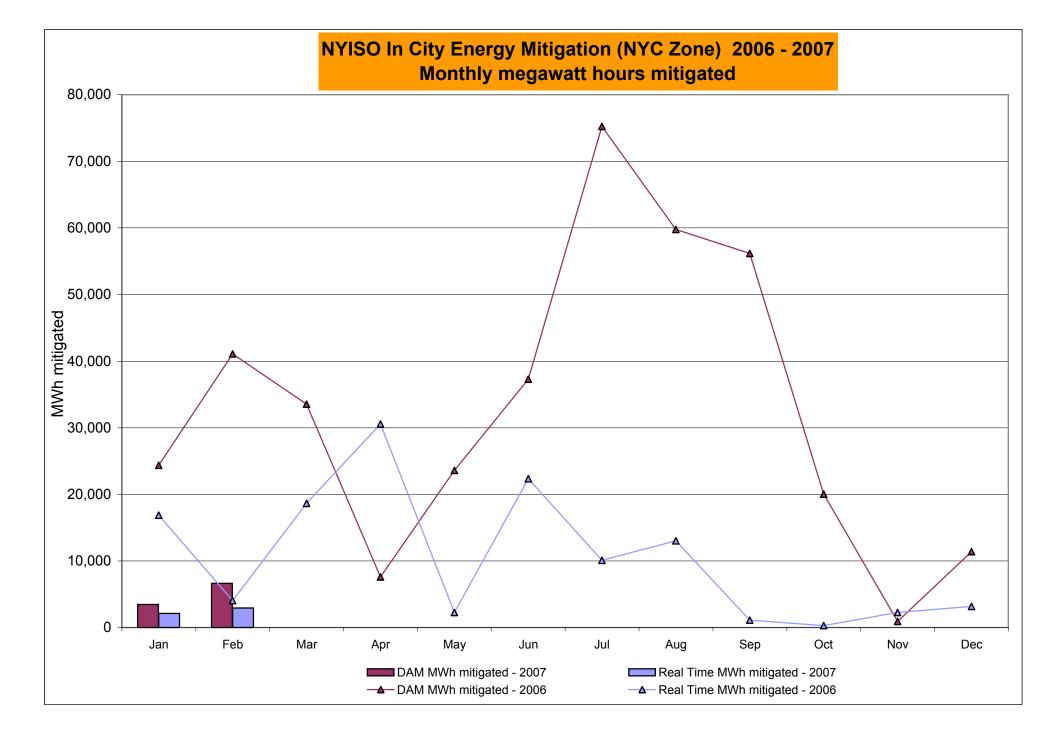


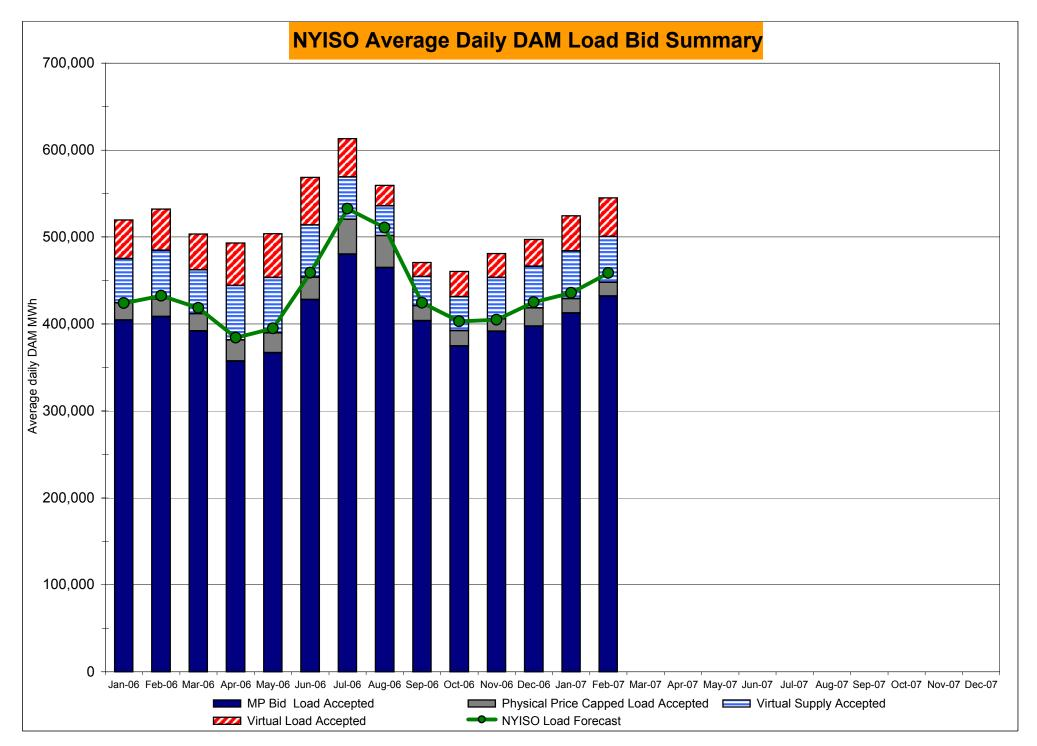
NYISO Markets Ancillary Services Statistics - Unweighted Price (\$/MWH)

		141100	Mai kets Ai	icilial y Gel	vices otati	Sucs - Ullw	eignieu i	I ICC (W/ IVI V	<u>*11/</u>			
2007	January	February	March	<u>April</u>	May	<u>June</u>	<u>July</u>	August	September	October	November	<u>December</u>
Day Ahead Market	<u>-</u>	<u> </u>					<u></u>					
10 Min Spin East	10.10	6.08										
10 Min Spin West	8.97	5.17										
10 Min Non Synch East	2.87	2.49										
10 Min Non Synch West	2.06	1.85										
30 Min East	1.79	0.85										
30 Min West	1.79	0.85										
Regulation East	52.12	63.61										
<u> </u>	52.12	63.61										
Regulation West	52.12	03.01										
RTC Market												
10 Min Spin East	6.12	6.23										
10 Min Spin West	5.26	4.57										
10 Min Non Synch East	0.41	1.94										
10 Min Non Synch West	0.05	0.75										
30 Min East	0.00	0.04										
30 Min West	0.00	0.04										
Regulation East	57.33	72.11										
Regulation West	57.33	72.11										
· ·												
Real Time Market												
10 Min Spin East	6.32	6.30										
10 Min Spin West	5.51	4.10										
10 Min Non Synch East	0.34	2.72										
10 Min Non Synch West	0.01	0.95										
30 Min East	0.00	0.05										
30 Min West	0.00	0.05										
Regulation East	57.26	71.13										
Regulation West	57.26	71.13										
2006	January	February	March	Anril	May	.lune	.lulv	August	Sentember	October	November	December
2006 Day Ahead Market	<u>January</u>	<u>February</u>	March	<u>April</u>	<u>May</u>	<u>June</u>	<u>July</u>	<u>August</u>	September	October	November	<u>December</u>
Day Ahead Market	•	-									<u> </u>	
Day Ahead Market 10 Min Spin East	10.86	9.06	7.76	8.94	6.52	6.98	8.60	8.50	5.62	5.90	10.14	10.07
Day Ahead Market 10 Min Spin East 10 Min Spin West	10.86 6.50	9.06 6.70	7.76 6.32	8.94 6.56	6.52 4.71	6.98 5.92	8.60 5.37	8.50 5.76	5.62 4.49	5.90 5.11	10.14 8.89	10.07 8.82
Day Ahead Market 10 Min Spin East 10 Min Spin West 10 Min Non Synch East	10.86 6.50 1.97	9.06 6.70 1.15	7.76 6.32 1.39	8.94 6.56 1.63	6.52 4.71 2.07	6.98 5.92 2.31	8.60 5.37 5.71	8.50 5.76 5.19	5.62 4.49 3.25	5.90 5.11 2.55	10.14 8.89 2.48	10.07 8.82 2.38
Day Ahead Market 10 Min Spin East 10 Min Spin West 10 Min Non Synch East 10 Min Non Synch West	10.86 6.50 1.97 0.50	9.06 6.70 1.15 0.56	7.76 6.32 1.39 0.62	8.94 6.56 1.63 0.66	6.52 4.71 2.07 0.40	6.98 5.92 2.31 1.34	8.60 5.37 5.71 2.69	8.50 5.76 5.19 2.64	5.62 4.49 3.25 2.13	5.90 5.11 2.55 1.90	10.14 8.89 2.48 1.97	10.07 8.82 2.38 1.76
Day Ahead Market 10 Min Spin East 10 Min Spin West 10 Min Non Synch East 10 Min Non Synch West 30 Min East	10.86 6.50 1.97 0.50 0.48	9.06 6.70 1.15 0.56 0.52	7.76 6.32 1.39 0.62 0.59	8.94 6.56 1.63 0.66 0.58	6.52 4.71 2.07 0.40 0.38	6.98 5.92 2.31 1.34 0.66	8.60 5.37 5.71 2.69 0.89	8.50 5.76 5.19 2.64 0.95	5.62 4.49 3.25 2.13 0.56	5.90 5.11 2.55 1.90 0.87	10.14 8.89 2.48 1.97 1.74	10.07 8.82 2.38 1.76 1.49
Day Ahead Market 10 Min Spin East 10 Min Spin West 10 Min Non Synch East 10 Min Non Synch West 30 Min East 30 Min West	10.86 6.50 1.97 0.50 0.48	9.06 6.70 1.15 0.56 0.52 0.52	7.76 6.32 1.39 0.62 0.59 0.59	8.94 6.56 1.63 0.66 0.58 0.58	6.52 4.71 2.07 0.40 0.38 0.38	6.98 5.92 2.31 1.34 0.66 0.66	8.60 5.37 5.71 2.69 0.89 0.89	8.50 5.76 5.19 2.64 0.95 0.95	5.62 4.49 3.25 2.13 0.56 0.56	5.90 5.11 2.55 1.90 0.87 0.87	10.14 8.89 2.48 1.97 1.74	10.07 8.82 2.38 1.76 1.49
Day Ahead Market 10 Min Spin East 10 Min Spin West 10 Min Non Synch East 10 Min Non Synch West 30 Min East 30 Min West Regulation East	10.86 6.50 1.97 0.50 0.48 0.48 55.13	9.06 6.70 1.15 0.56 0.52 0.52 64.65	7.76 6.32 1.39 0.62 0.59 0.59 64.62	8.94 6.56 1.63 0.66 0.58 0.58 50.71	6.52 4.71 2.07 0.40 0.38 0.38 50.30	6.98 5.92 2.31 1.34 0.66 0.66 48.10	8.60 5.37 5.71 2.69 0.89 0.89 44.83	8.50 5.76 5.19 2.64 0.95 0.95 45.04	5.62 4.49 3.25 2.13 0.56 0.56 44.34	5.90 5.11 2.55 1.90 0.87 0.87 44.43	10.14 8.89 2.48 1.97 1.74 1.74 50.11	10.07 8.82 2.38 1.76 1.49 1.49 52.81
Day Ahead Market 10 Min Spin East 10 Min Spin West 10 Min Non Synch East 10 Min Non Synch West 30 Min East 30 Min West	10.86 6.50 1.97 0.50 0.48	9.06 6.70 1.15 0.56 0.52 0.52	7.76 6.32 1.39 0.62 0.59 0.59	8.94 6.56 1.63 0.66 0.58 0.58	6.52 4.71 2.07 0.40 0.38 0.38	6.98 5.92 2.31 1.34 0.66 0.66	8.60 5.37 5.71 2.69 0.89 0.89	8.50 5.76 5.19 2.64 0.95 0.95	5.62 4.49 3.25 2.13 0.56 0.56	5.90 5.11 2.55 1.90 0.87 0.87	10.14 8.89 2.48 1.97 1.74	10.07 8.82 2.38 1.76 1.49
Day Ahead Market 10 Min Spin East 10 Min Spin West 10 Min Non Synch East 10 Min Non Synch West 30 Min East 30 Min West Regulation East	10.86 6.50 1.97 0.50 0.48 0.48 55.13	9.06 6.70 1.15 0.56 0.52 0.52 64.65	7.76 6.32 1.39 0.62 0.59 0.59 64.62	8.94 6.56 1.63 0.66 0.58 0.58 50.71	6.52 4.71 2.07 0.40 0.38 0.38 50.30	6.98 5.92 2.31 1.34 0.66 0.66 48.10	8.60 5.37 5.71 2.69 0.89 0.89 44.83	8.50 5.76 5.19 2.64 0.95 0.95 45.04	5.62 4.49 3.25 2.13 0.56 0.56 44.34	5.90 5.11 2.55 1.90 0.87 0.87 44.43	10.14 8.89 2.48 1.97 1.74 1.74 50.11	10.07 8.82 2.38 1.76 1.49 1.49 52.81
Day Ahead Market 10 Min Spin East 10 Min Spin West 10 Min Non Synch East 10 Min Non Synch West 30 Min East 30 Min West Regulation East Regulation West	10.86 6.50 1.97 0.50 0.48 0.48 55.13	9.06 6.70 1.15 0.56 0.52 0.52 64.65	7.76 6.32 1.39 0.62 0.59 0.59 64.62	8.94 6.56 1.63 0.66 0.58 0.58 50.71	6.52 4.71 2.07 0.40 0.38 0.38 50.30	6.98 5.92 2.31 1.34 0.66 0.66 48.10	8.60 5.37 5.71 2.69 0.89 0.89 44.83	8.50 5.76 5.19 2.64 0.95 0.95 45.04	5.62 4.49 3.25 2.13 0.56 0.56 44.34	5.90 5.11 2.55 1.90 0.87 0.87 44.43	10.14 8.89 2.48 1.97 1.74 1.74 50.11	10.07 8.82 2.38 1.76 1.49 1.49 52.81
Day Ahead Market 10 Min Spin East 10 Min Spin West 10 Min Non Synch East 10 Min Non Synch West 30 Min East 30 Min West Regulation East Regulation West	10.86 6.50 1.97 0.50 0.48 0.48 55.13	9.06 6.70 1.15 0.56 0.52 0.52 64.65 64.65	7.76 6.32 1.39 0.62 0.59 0.59 64.62 64.62	8.94 6.56 1.63 0.66 0.58 0.58 50.71 50.71	6.52 4.71 2.07 0.40 0.38 0.38 50.30 50.30	6.98 5.92 2.31 1.34 0.66 0.66 48.10 48.10	8.60 5.37 5.71 2.69 0.89 0.89 44.83 44.83	8.50 5.76 5.19 2.64 0.95 0.95 45.04	5.62 4.49 3.25 2.13 0.56 0.56 44.34 44.34	5.90 5.11 2.55 1.90 0.87 0.87 44.43 44.43	10.14 8.89 2.48 1.97 1.74 1.74 50.11	10.07 8.82 2.38 1.76 1.49 1.49 52.81
Day Ahead Market 10 Min Spin East 10 Min Spin West 10 Min Non Synch East 10 Min Non Synch West 30 Min East 30 Min West Regulation East Regulation West RTC Market 10 Min Spin East	10.86 6.50 1.97 0.50 0.48 0.48 55.13 55.13	9.06 6.70 1.15 0.56 0.52 0.52 64.65 64.65	7.76 6.32 1.39 0.62 0.59 0.59 64.62 64.62	8.94 6.56 1.63 0.66 0.58 0.58 50.71 50.71	6.52 4.71 2.07 0.40 0.38 0.38 50.30 50.30	6.98 5.92 2.31 1.34 0.66 0.66 48.10 48.10	8.60 5.37 5.71 2.69 0.89 0.89 44.83 44.83	8.50 5.76 5.19 2.64 0.95 0.95 45.04 45.04	5.62 4.49 3.25 2.13 0.56 0.56 44.34 44.34	5.90 5.11 2.55 1.90 0.87 0.87 44.43 44.43	10.14 8.89 2.48 1.97 1.74 1.74 50.11 50.11	10.07 8.82 2.38 1.76 1.49 1.49 52.81 52.81
Day Ahead Market 10 Min Spin East 10 Min Spin West 10 Min Non Synch East 10 Min Non Synch West 30 Min East 30 Min West Regulation East Regulation West RTC Market 10 Min Spin East 10 Min Spin West	10.86 6.50 1.97 0.50 0.48 0.48 55.13 55.13	9.06 6.70 1.15 0.56 0.52 0.52 64.65 64.65	7.76 6.32 1.39 0.62 0.59 0.59 64.62 64.62	8.94 6.56 1.63 0.66 0.58 0.58 50.71 50.71	6.52 4.71 2.07 0.40 0.38 0.38 50.30 50.30	6.98 5.92 2.31 1.34 0.66 0.66 48.10 48.10	8.60 5.37 5.71 2.69 0.89 0.89 44.83 44.83	8.50 5.76 5.19 2.64 0.95 0.95 45.04 45.04	5.62 4.49 3.25 2.13 0.56 0.56 44.34 44.34	5.90 5.11 2.55 1.90 0.87 0.87 44.43 44.43	10.14 8.89 2.48 1.97 1.74 1.74 50.11 50.11	10.07 8.82 2.38 1.76 1.49 1.49 52.81 52.81
Day Ahead Market 10 Min Spin East 10 Min Spin West 10 Min Non Synch East 10 Min Non Synch West 30 Min East 30 Min East Regulation East Regulation West RTC Market 10 Min Spin East 10 Min Spin West 10 Min Spin West	10.86 6.50 1.97 0.50 0.48 0.48 55.13 55.13	9.06 6.70 1.15 0.56 0.52 0.52 64.65 64.65	7.76 6.32 1.39 0.62 0.59 0.59 64.62 64.62 5.07 4.59 0.00	8.94 6.56 1.63 0.66 0.58 0.58 50.71 50.71 3.00 1.28 0.01	6.52 4.71 2.07 0.40 0.38 0.38 50.30 50.30 3.86 1.60 2.60	6.98 5.92 2.31 1.34 0.66 0.66 48.10 48.10	8.60 5.37 5.71 2.69 0.89 44.83 44.83 9.19 0.85 8.48	8.50 5.76 5.19 2.64 0.95 0.95 45.04 45.04	5.62 4.49 3.25 2.13 0.56 0.56 44.34 44.34	5.90 5.11 2.55 1.90 0.87 0.87 44.43 44.43	10.14 8.89 2.48 1.97 1.74 1.74 50.11 50.11	10.07 8.82 2.38 1.76 1.49 1.49 52.81 52.81
Day Ahead Market 10 Min Spin East 10 Min Spin West 10 Min Non Synch East 10 Min Non Synch West 30 Min East 30 Min East Regulation East Regulation West RTC Market 10 Min Spin East 10 Min Spin West 10 Min Non Synch East 10 Min Non Synch West	10.86 6.50 1.97 0.50 0.48 0.48 55.13 55.13	9.06 6.70 1.15 0.56 0.52 0.52 64.65 64.65	7.76 6.32 1.39 0.62 0.59 0.59 64.62 64.62 5.07 4.59 0.00	8.94 6.56 1.63 0.66 0.58 0.58 50.71 50.71 3.00 1.28 0.01 0.00	6.52 4.71 2.07 0.40 0.38 0.38 50.30 50.30 3.86 1.60 2.60 0.77	6.98 5.92 2.31 1.34 0.66 0.66 48.10 48.10 3.65 0.18 3.36	8.60 5.37 5.71 2.69 0.89 0.89 44.83 44.83 9.19 0.85 8.48 0.32	8.50 5.76 5.19 2.64 0.95 0.95 45.04 45.04 16.44 5.56 13.68 3.01	5.62 4.49 3.25 2.13 0.56 0.56 44.34 44.34 1.17 0.79 0.00 0.00	5.90 5.11 2.55 1.90 0.87 0.87 44.43 44.43 5.12 2.96 1.43 0.01	10.14 8.89 2.48 1.97 1.74 1.74 50.11 50.11 10.52 9.87 0.40 0.00	10.07 8.82 2.38 1.76 1.49 1.49 52.81 52.81 7.93 7.30 0.01 0.00
Day Ahead Market 10 Min Spin East 10 Min Spin West 10 Min Non Synch East 10 Min Non Synch West 30 Min East 30 Min West Regulation East Regulation West RTC Market 10 Min Spin East 10 Min Spin West 10 Min Non Synch East 10 Min Non Synch West 30 Min East 30 Min East	10.86 6.50 1.97 0.50 0.48 0.48 55.13 55.13 4.10 3.71 0.02 0.00	9.06 6.70 1.15 0.56 0.52 0.52 64.65 64.65	7.76 6.32 1.39 0.62 0.59 0.59 64.62 64.62 5.07 4.59 0.00 0.00 0.00 0.00	8.94 6.56 1.63 0.66 0.58 0.58 50.71 50.71 3.00 1.28 0.01 0.00 0.00	6.52 4.71 2.07 0.40 0.38 0.38 50.30 50.30 3.86 1.60 2.60 0.77 0.19 0.19	6.98 5.92 2.31 1.34 0.66 0.66 48.10 48.10 3.65 0.18 3.36 0.00 0.00	8.60 5.37 5.71 2.69 0.89 0.89 44.83 44.83 9.19 0.85 8.48 0.32 0.11 0.11	8.50 5.76 5.19 2.64 0.95 0.95 45.04 45.04 16.44 5.56 13.68 3.01 1.90 1.57	5.62 4.49 3.25 2.13 0.56 0.56 44.34 44.34 1.17 0.79 0.00 0.00 0.00	5.90 5.11 2.55 1.90 0.87 0.87 44.43 44.43 5.12 2.96 1.43 0.01 0.00	10.14 8.89 2.48 1.97 1.74 1.74 50.11 50.11 10.52 9.87 0.40 0.00 0.00	10.07 8.82 2.38 1.76 1.49 52.81 52.81 7.93 7.30 0.01 0.00 0.00
Day Ahead Market 10 Min Spin East 10 Min Spin West 10 Min Non Synch East 10 Min Non Synch West 30 Min East 30 Min East Regulation East Regulation West RTC Market 10 Min Spin East 10 Min Spin West 10 Min Non Synch East 10 Min Non Synch West 30 Min East	10.86 6.50 1.97 0.50 0.48 0.48 55.13 55.13 4.10 3.71 0.02 0.00 0.00	9.06 6.70 1.15 0.56 0.52 0.52 64.65 64.65	7.76 6.32 1.39 0.62 0.59 0.59 64.62 64.62 5.07 4.59 0.00 0.00	8.94 6.56 1.63 0.66 0.58 0.58 50.71 50.71 3.00 1.28 0.01 0.00	6.52 4.71 2.07 0.40 0.38 0.38 50.30 50.30 3.86 1.60 2.60 0.77 0.19	6.98 5.92 2.31 1.34 0.66 0.66 48.10 48.10 3.65 0.18 3.36 0.00 0.00	8.60 5.37 5.71 2.69 0.89 0.89 44.83 44.83 9.19 0.85 8.48 0.32 0.11	8.50 5.76 5.19 2.64 0.95 0.95 45.04 45.04 16.44 5.56 13.68 3.01 1.90	5.62 4.49 3.25 2.13 0.56 0.56 44.34 44.34 1.17 0.79 0.00 0.00 0.00 0.00 46.42	5.90 5.11 2.55 1.90 0.87 0.87 44.43 44.43 5.12 2.96 1.43 0.01 0.00 0.00	10.14 8.89 2.48 1.97 1.74 1.74 50.11 50.11 10.52 9.87 0.40 0.00	10.07 8.82 2.38 1.76 1.49 1.49 52.81 52.81 7.93 7.30 0.01 0.00 0.00
Day Ahead Market 10 Min Spin East 10 Min Spin West 10 Min Non Synch East 10 Min Non Synch West 30 Min East 30 Min East Regulation East Regulation West TC Market 10 Min Spin East 10 Min Spin West 10 Min Non Synch East 10 Min Non Synch West 30 Min East 30 Min East 30 Min West Regulation East Regulation East	10.86 6.50 1.97 0.50 0.48 0.48 55.13 55.13 4.10 3.71 0.02 0.00 0.00 0.00 60.46	9.06 6.70 1.15 0.56 0.52 0.52 64.65 64.65	7.76 6.32 1.39 0.62 0.59 0.59 64.62 64.62 5.07 4.59 0.00 0.00 0.00 72.76	8.94 6.56 1.63 0.66 0.58 0.58 50.71 50.71 3.00 1.28 0.01 0.00 0.00 0.00 53.37	6.52 4.71 2.07 0.40 0.38 0.38 50.30 50.30 3.86 1.60 2.60 0.77 0.19 0.19 54.76	6.98 5.92 2.31 1.34 0.66 0.66 48.10 48.10 3.65 0.18 3.36 0.00 0.00 0.00 49.60	8.60 5.37 5.71 2.69 0.89 0.89 44.83 44.83 9.19 0.85 8.48 0.32 0.11 0.11 48.08	8.50 5.76 5.19 2.64 0.95 0.95 45.04 45.04 16.44 5.56 13.68 3.01 1.90 1.57 51.68	5.62 4.49 3.25 2.13 0.56 0.56 44.34 44.34 1.17 0.79 0.00 0.00 0.00	5.90 5.11 2.55 1.90 0.87 0.87 44.43 44.43 5.12 2.96 1.43 0.01 0.00 0.00 48.49	10.14 8.89 2.48 1.97 1.74 1.74 50.11 50.11 10.52 9.87 0.40 0.00 0.00 0.00 60.52	10.07 8.82 2.38 1.76 1.49 1.49 52.81 52.81 7.93 7.30 0.01 0.00 0.00 0.00 57.91
Day Ahead Market 10 Min Spin East 10 Min Spin West 10 Min Non Synch East 10 Min Non Synch West 30 Min East 30 Min West Regulation East Regulation West RTC Market 10 Min Spin East 10 Min Spin West 10 Min Non Synch East 10 Min Non Synch West 30 Min East 30 Min West Regulation East Regulation East Regulation East Regulation West	10.86 6.50 1.97 0.50 0.48 0.48 55.13 55.13 4.10 3.71 0.02 0.00 0.00 0.00 60.46 60.46	9.06 6.70 1.15 0.56 0.52 0.52 64.65 64.65 3.44 2.93 0.01 0.00 0.00 70.79 70.79	7.76 6.32 1.39 0.62 0.59 0.59 64.62 64.62 5.07 4.59 0.00 0.00 0.00 72.76 72.76	8.94 6.56 1.63 0.66 0.58 0.58 50.71 50.71 3.00 1.28 0.01 0.00 0.00 0.00 53.37 53.37	6.52 4.71 2.07 0.40 0.38 0.38 50.30 50.30 3.86 1.60 2.60 0.77 0.19 0.19 54.76 54.76	6.98 5.92 2.31 1.34 0.66 0.66 48.10 48.10 3.65 0.18 3.36 0.00 0.00 0.00 49.60	8.60 5.37 5.71 2.69 0.89 0.89 44.83 44.83 9.19 0.85 8.48 0.32 0.11 0.11 48.08 48.08	8.50 5.76 5.19 2.64 0.95 0.95 45.04 45.04 16.44 5.56 13.68 3.01 1.90 1.57 51.68 51.68	5.62 4.49 3.25 2.13 0.56 0.56 44.34 44.34 1.17 0.79 0.00 0.00 0.00 0.00 46.42 46.42	5.90 5.11 2.55 1.90 0.87 0.87 44.43 44.43 5.12 2.96 1.43 0.01 0.00 0.00 48.49 48.49	10.14 8.89 2.48 1.97 1.74 1.74 50.11 50.11 10.52 9.87 0.40 0.00 0.00 0.00 60.52 60.52	10.07 8.82 2.38 1.76 1.49 52.81 52.81 7.93 7.30 0.01 0.00 0.00 0.00 57.91
Day Ahead Market 10 Min Spin East 10 Min Spin West 10 Min Non Synch East 10 Min Non Synch West 30 Min East 30 Min West Regulation East Regulation West RTC Market 10 Min Spin East 10 Min Spin West 10 Min Non Synch East 10 Min Non Synch West 30 Min East 30 Min West Regulation East Regulation East Regulation East Regulation West Regulation West	10.86 6.50 1.97 0.50 0.48 0.48 55.13 55.13 4.10 3.71 0.02 0.00 0.00 60.46 60.46	9.06 6.70 1.15 0.56 0.52 0.52 64.65 64.65 3.44 2.93 0.01 0.00 0.00 70.79 70.79	7.76 6.32 1.39 0.62 0.59 0.59 64.62 64.62 5.07 4.59 0.00 0.00 0.00 72.76 72.76	8.94 6.56 1.63 0.66 0.58 0.58 50.71 50.71 3.00 1.28 0.01 0.00 0.00 0.00 53.37 53.37	6.52 4.71 2.07 0.40 0.38 0.38 50.30 50.30 3.86 1.60 2.60 0.77 0.19 0.19 54.76 54.76	6.98 5.92 2.31 1.34 0.66 0.66 48.10 48.10 3.65 0.18 3.36 0.00 0.00 49.60 49.60	8.60 5.37 5.71 2.69 0.89 0.89 44.83 44.83 9.19 0.85 8.48 0.32 0.11 0.11 48.08 48.08	8.50 5.76 5.19 2.64 0.95 0.95 45.04 45.04 16.44 5.56 13.68 3.01 1.90 1.57 51.68 51.68	5.62 4.49 3.25 2.13 0.56 0.56 44.34 44.34 1.17 0.79 0.00 0.00 0.00 0.00 46.42 46.42	5.90 5.11 2.55 1.90 0.87 0.87 44.43 44.43 5.12 2.96 1.43 0.01 0.00 0.00 48.49 48.49	10.14 8.89 2.48 1.97 1.74 1.74 50.11 50.11 10.52 9.87 0.40 0.00 0.00 0.00 60.52 60.52	10.07 8.82 2.38 1.76 1.49 1.49 52.81 52.81 7.93 7.30 0.01 0.00 0.00 0.00 57.91 57.91
Day Ahead Market 10 Min Spin East 10 Min Spin West 10 Min Non Synch East 10 Min Non Synch East 10 Min East 30 Min East 30 Min West Regulation East Regulation West RTC Market 10 Min Spin East 10 Min Spin West 10 Min Non Synch East 10 Min Non Synch West 30 Min East 30 Min East 30 Min West Regulation East Regulation East Regulation East Regulation East Regulation West Real Time Market 10 Min Spin East 10 Min Spin East	10.86 6.50 1.97 0.50 0.48 0.48 55.13 55.13 4.10 3.71 0.02 0.00 0.00 0.00 60.46 60.46	9.06 6.70 1.15 0.56 0.52 0.52 64.65 64.65 3.44 2.93 0.01 0.00 0.00 70.79 70.79	7.76 6.32 1.39 0.62 0.59 0.59 64.62 64.62 5.07 4.59 0.00 0.00 0.00 72.76 72.76	8.94 6.56 1.63 0.66 0.58 0.58 50.71 50.71 3.00 1.28 0.01 0.00 0.00 53.37 53.37	6.52 4.71 2.07 0.40 0.38 0.38 50.30 50.30 3.86 1.60 2.60 0.77 0.19 0.19 54.76 54.76	6.98 5.92 2.31 1.34 0.66 0.66 48.10 48.10 3.65 0.18 3.36 0.00 0.00 49.60 49.60	8.60 5.37 5.71 2.69 0.89 0.89 44.83 44.83 9.19 0.85 8.48 0.32 0.11 0.11 48.08 48.08	8.50 5.76 5.19 2.64 0.95 0.95 45.04 45.04 16.44 5.56 13.68 3.01 1.90 1.57 51.68 51.68	5.62 4.49 3.25 2.13 0.56 0.56 44.34 44.34 1.17 0.79 0.00 0.00 0.00 0.00 46.42 46.42	5.90 5.11 2.55 1.90 0.87 0.87 44.43 44.43 5.12 2.96 1.43 0.01 0.00 0.00 48.49 48.49	10.14 8.89 2.48 1.97 1.74 1.74 50.11 50.11 10.52 9.87 0.40 0.00 0.00 0.00 60.52 60.52	10.07 8.82 2.38 1.76 1.49 1.49 52.81 52.81 7.93 7.30 0.01 0.00 0.00 0.00 57.91 57.91
Day Ahead Market 10 Min Spin East 10 Min Spin West 10 Min Non Synch East 10 Min Non Synch East 10 Min East 30 Min East 30 Min West Regulation East Regulation West RTC Market 10 Min Spin East 10 Min Spin West 10 Min Non Synch East 10 Min Non Synch West 30 Min East 30 Min East 30 Min East Regulation East Regulation East Regulation West Regulation West Regulation West Real Time Market 10 Min Spin West 10 Min Spin West 10 Min Spin West	10.86 6.50 1.97 0.50 0.48 0.48 55.13 55.13 4.10 3.71 0.02 0.00 0.00 0.00 60.46 60.46	9.06 6.70 1.15 0.56 0.52 0.52 64.65 64.65 3.44 2.93 0.01 0.00 0.00 70.79 70.79	7.76 6.32 1.39 0.62 0.59 0.59 64.62 64.62 5.07 4.59 0.00 0.00 0.00 0.00 72.76 72.76 5.78 5.30 0.00	8.94 6.56 1.63 0.66 0.58 0.58 50.71 50.71 3.00 1.28 0.01 0.00 0.00 53.37 53.37 3.07 1.32 0.01	6.52 4.71 2.07 0.40 0.38 0.38 50.30 50.30 3.86 1.60 2.60 0.77 0.19 0.19 54.76 54.76	6.98 5.92 2.31 1.34 0.66 0.66 48.10 48.10 3.65 0.18 3.36 0.00 0.00 0.00 49.60 49.60 4.84 0.28 4.40	8.60 5.37 5.71 2.69 0.89 0.89 44.83 44.83 9.19 0.85 8.48 0.32 0.11 0.11 48.08 48.08	8.50 5.76 5.19 2.64 0.95 0.95 45.04 45.04 16.44 5.56 13.68 3.01 1.90 1.57 51.68 51.68	5.62 4.49 3.25 2.13 0.56 0.56 44.34 44.34 1.17 0.79 0.00 0.00 0.00 0.00 46.42 46.42	5.90 5.11 2.55 1.90 0.87 0.87 44.43 44.43 5.12 2.96 1.43 0.01 0.00 0.00 48.49 48.49 3.76 1.89 1.30	10.14 8.89 2.48 1.97 1.74 1.74 50.11 50.11 10.52 9.87 0.40 0.00 0.00 0.00 60.52 60.52 8.55 7.98 0.39	10.07 8.82 2.38 1.76 1.49 1.49 52.81 52.81 7.93 7.30 0.01 0.00 0.00 57.91 57.91
Day Ahead Market 10 Min Spin East 10 Min Spin West 10 Min Non Synch East 10 Min Non Synch East 10 Min East 30 Min East 30 Min West Regulation East Regulation West RTC Market 10 Min Spin East 10 Min Spin West 10 Min Non Synch West 10 Min Non Synch West 30 Min East 30 Min East 30 Min West Regulation East Regulation East Regulation East Regulation West Regulation West Resulation West Resulation West Resulation West Resulation West Resulation West Resulation Spin West 10 Min Spin West 10 Min Spin West	10.86 6.50 1.97 0.50 0.48 0.48 55.13 55.13 4.10 3.71 0.02 0.00 0.00 0.00 60.46 60.46	9.06 6.70 1.15 0.56 0.52 0.52 64.65 64.65 3.44 2.93 0.01 0.00 0.00 70.79 70.79	7.76 6.32 1.39 0.62 0.59 0.59 64.62 64.62 5.07 4.59 0.00 0.00 0.00 72.76 72.76 5.78 5.30 0.00 0.00	8.94 6.56 1.63 0.66 0.58 0.58 50.71 50.71 3.00 1.28 0.01 0.00 0.00 0.00 53.37 53.37	6.52 4.71 2.07 0.40 0.38 0.38 50.30 50.30 3.86 1.60 2.60 0.77 0.19 0.19 54.76 54.76	6.98 5.92 2.31 1.34 0.66 0.66 48.10 48.10 3.65 0.18 3.36 0.00 0.00 0.00 49.60 49.60	8.60 5.37 5.71 2.69 0.89 0.89 44.83 44.83 9.19 0.85 8.48 0.32 0.11 0.11 48.08 48.08	8.50 5.76 5.19 2.64 0.95 0.95 45.04 45.04 16.44 5.56 13.68 3.01 1.90 1.57 51.68 51.68	5.62 4.49 3.25 2.13 0.56 0.56 44.34 44.34 1.17 0.79 0.00 0.00 0.00 0.00 46.42 46.42 0.98 0.63 0.00 0.00	5.90 5.11 2.55 1.90 0.87 0.87 44.43 44.43 5.12 2.96 1.43 0.01 0.00 0.00 48.49 48.49 3.76 1.89 1.30 0.01	10.14 8.89 2.48 1.97 1.74 1.74 50.11 50.11 10.52 9.87 0.40 0.00 0.00 60.52 60.52 8.55 7.98 0.39 0.00	10.07 8.82 2.38 1.76 1.49 1.49 52.81 52.81 7.93 7.30 0.01 0.00 0.00 0.00 57.91 57.91
Day Ahead Market 10 Min Spin East 10 Min Spin West 10 Min Non Synch East 10 Min Non Synch West 30 Min East 30 Min East Regulation East Regulation West RTC Market 10 Min Spin East 10 Min Spin West 10 Min Spin West 10 Min Non Synch East 10 Min Non Synch West 30 Min East 30 Min West Regulation East Regulation East Regulation East Regulation West Regulation West Regulation West Regulation West Resulation West	10.86 6.50 1.97 0.50 0.48 0.48 55.13 55.13 4.10 3.71 0.02 0.00 0.00 60.46 60.46 5.20 4.78 0.01 0.00 0.00	9.06 6.70 1.15 0.56 0.52 0.52 64.65 64.65 3.44 2.93 0.01 0.00 0.00 70.79 70.79	7.76 6.32 1.39 0.62 0.59 0.59 64.62 64.62 5.07 4.59 0.00 0.00 0.00 72.76 72.76 5.78 5.30 0.00 0.00 0.00	8.94 6.56 1.63 0.66 0.58 0.58 50.71 50.71 3.00 1.28 0.01 0.00 0.00 53.37 53.37 3.07 1.32 0.01 0.00 0.00	6.52 4.71 2.07 0.40 0.38 0.38 50.30 50.30 3.86 1.60 2.60 0.77 0.19 0.19 54.76 54.76	6.98 5.92 2.31 1.34 0.66 0.66 48.10 48.10 3.65 0.18 3.36 0.00 0.00 49.60 49.60	8.60 5.37 5.71 2.69 0.89 0.89 44.83 44.83 9.19 0.85 8.48 0.32 0.11 0.11 48.08 48.08	8.50 5.76 5.19 2.64 0.95 0.95 45.04 45.04 16.44 5.56 13.68 3.01 1.90 1.57 51.68 51.68	5.62 4.49 3.25 2.13 0.56 0.56 44.34 44.34 1.17 0.79 0.00 0.00 0.00 0.00 46.42 46.42 0.98 0.63 0.00 0.00	5.90 5.11 2.55 1.90 0.87 0.87 44.43 44.43 5.12 2.96 1.43 0.01 0.00 0.00 48.49 48.49 3.76 1.89 1.30 0.01 0.00	10.14 8.89 2.48 1.97 1.74 1.74 50.11 50.11 10.52 9.87 0.40 0.00 0.00 60.52 60.52 8.55 7.98 0.39 0.00 0.00	10.07 8.82 2.38 1.76 1.49 1.49 52.81 52.81 7.93 7.30 0.01 0.00 0.00 57.91 57.91
Day Ahead Market 10 Min Spin East 10 Min Spin West 10 Min Non Synch East 10 Min Non Synch West 30 Min East 30 Min East Regulation East Regulation West RTC Market 10 Min Spin East 10 Min Spin West 10 Min Spin West 10 Min Non Synch East 10 Min Non Synch West 30 Min East 30 Min West Regulation East Regulation East Regulation West Regulation East Regulation West Regulation West Regulation West Regulation West 10 Min Spin East 10 Min Spin East 10 Min Spin East 10 Min Spin West	10.86 6.50 1.97 0.50 0.48 0.48 55.13 55.13 4.10 3.71 0.02 0.00 0.00 60.46 60.46 5.20 4.78 0.01 0.00 0.00 0.00	9.06 6.70 1.15 0.56 0.52 0.52 64.65 64.65 3.44 2.93 0.01 0.00 0.00 70.79 70.79 3.96 3.43 0.00 0.00 0.00 0.00	7.76 6.32 1.39 0.62 0.59 0.59 64.62 64.62 5.07 4.59 0.00 0.00 0.00 72.76 72.76 5.78 5.30 0.00 0.00 0.00 0.00 0.00 0.00	8.94 6.56 1.63 0.66 0.58 0.58 50.71 50.71 3.00 1.28 0.01 0.00 0.00 53.37 53.37 3.07 1.32 0.01 0.00 0.00	6.52 4.71 2.07 0.40 0.38 0.38 50.30 50.30 3.86 1.60 2.60 0.77 0.19 54.76 54.76 6.38 2.82 4.79 1.58 0.49 0.49	6.98 5.92 2.31 1.34 0.66 0.66 48.10 48.10 3.65 0.18 3.36 0.00 0.00 49.60 49.60 4.84 0.28 4.40 0.02 0.02 0.02	8.60 5.37 5.71 2.69 0.89 0.89 44.83 44.83 9.19 0.85 8.48 0.32 0.11 0.11 48.08 48.08 9.66 0.81 9.20 0.54 0.37 0.12	8.50 5.76 5.19 2.64 0.95 0.95 45.04 45.04 16.44 5.56 13.68 3.01 1.90 1.57 51.68 51.68 16.81 4.37 13.94 2.86 6.24 1.41	5.62 4.49 3.25 2.13 0.56 0.56 44.34 44.34 1.17 0.79 0.00 0.00 0.00 0.00 46.42 46.42 0.98 0.63 0.00 0.00 0.00	5.90 5.11 2.55 1.90 0.87 0.87 44.43 44.43 5.12 2.96 1.43 0.01 0.00 0.00 48.49 48.49 3.76 1.89 1.30 0.01 0.00 0.00 0.00	10.14 8.89 2.48 1.97 1.74 1.74 50.11 50.11 10.52 9.87 0.40 0.00 0.00 60.52 60.52 8.55 7.98 0.39 0.00 0.00	10.07 8.82 2.38 1.76 1.49 1.49 52.81 52.81 7.93 7.30 0.01 0.00 0.00 57.91 57.91 6.86 6.21 0.02 0.00 0.00
Day Ahead Market 10 Min Spin East 10 Min Spin West 10 Min Non Synch East 10 Min Non Synch West 30 Min East 30 Min East Regulation East Regulation West To Min Spin West 10 Min Spin West 10 Min Spin West 10 Min Non Synch East 10 Min Non Synch West 30 Min East 30 Min West Regulation East Regulation East 10 Min Spin West 10 Min Spin West 10 Min Spin West 10 Min Spin West 10 Min Spin East 10 Min Spin West 10 Min Non Synch East 10 Min Non Synch East 10 Min Non Synch West 30 Min East 30 Min East 30 Min East 30 Min West Regulation East	10.86 6.50 1.97 0.50 0.48 0.48 55.13 55.13 4.10 3.71 0.02 0.00 0.00 60.46 60.46 5.20 4.78 0.01 0.00 0.00 0.00 60.00	9.06 6.70 1.15 0.56 0.52 0.52 64.65 64.65 3.44 2.93 0.01 0.00 0.00 70.79 70.79 3.96 3.43 0.00 0.00 0.00 0.00 0.00 0.00	7.76 6.32 1.39 0.62 0.59 0.59 64.62 64.62 5.07 4.59 0.00 0.00 0.00 72.76 72.76 5.78 5.30 0.00 0.00 0.00 0.00 0.00 0.00 0.00	8.94 6.56 1.63 0.66 0.58 0.58 50.71 50.71 3.00 1.28 0.01 0.00 0.00 53.37 53.37 3.07 1.32 0.01 0.00 0.00 0.00 0.00 0.00	6.52 4.71 2.07 0.40 0.38 0.38 50.30 50.30 3.86 1.60 2.60 0.77 0.19 0.19 54.76 54.76 6.38 2.82 4.79 1.58 0.49 0.49 55.93	6.98 5.92 2.31 1.34 0.66 0.66 48.10 48.10 3.65 0.18 3.36 0.00 0.00 49.60 49.60 49.60 49.60 49.60 49.60 49.60 50.28 4.40 0.02 0.02 0.01 50.95	8.60 5.37 5.71 2.69 0.89 0.89 44.83 44.83 9.19 0.85 8.48 0.32 0.11 0.11 48.08 48.08 9.66 0.81 9.20 0.54 0.37 0.12 48.17	8.50 5.76 5.19 2.64 0.95 0.95 45.04 45.04 16.44 5.56 13.68 3.01 1.90 1.57 51.68 51.68 16.81 4.37 13.94 2.86 6.24 1.41 52.42	5.62 4.49 3.25 2.13 0.56 0.56 44.34 44.34 1.17 0.79 0.00 0.00 0.00 46.42 46.42 46.42 0.98 0.63 0.00 0.00 0.00 0.00 0.00 0.00 0.00	5.90 5.11 2.55 1.90 0.87 0.87 44.43 44.43 5.12 2.96 1.43 0.01 0.00 0.00 48.49 48.49 3.76 1.89 1.30 0.01 0.00 0.	10.14 8.89 2.48 1.97 1.74 1.74 50.11 50.11 10.52 9.87 0.40 0.00 0.00 60.52 60.52 8.55 7.98 0.39 0.00 0.00 0.00 59.03	10.07 8.82 2.38 1.76 1.49 1.49 52.81 52.81 7.93 7.30 0.01 0.00 0.00 57.91 57.91 6.86 6.21 0.02 0.00 0.00 0.00 0.00 0.00 0.00 0
Day Ahead Market 10 Min Spin East 10 Min Spin West 10 Min Non Synch East 10 Min Non Synch West 30 Min East 30 Min East Regulation East Regulation West RTC Market 10 Min Spin East 10 Min Spin West 10 Min Spin West 10 Min Non Synch East 10 Min Non Synch West 30 Min East 30 Min West Regulation East Regulation East Regulation West Regulation East Regulation West Regulation West Regulation West Regulation West 10 Min Spin East 10 Min Spin East 10 Min Spin East 10 Min Spin West	10.86 6.50 1.97 0.50 0.48 0.48 55.13 55.13 4.10 3.71 0.02 0.00 0.00 60.46 60.46 5.20 4.78 0.01 0.00 0.00 0.00	9.06 6.70 1.15 0.56 0.52 0.52 64.65 64.65 3.44 2.93 0.01 0.00 0.00 70.79 70.79 3.96 3.43 0.00 0.00 0.00 0.00	7.76 6.32 1.39 0.62 0.59 0.59 64.62 64.62 5.07 4.59 0.00 0.00 0.00 72.76 72.76 5.78 5.30 0.00 0.00 0.00 0.00 0.00 0.00	8.94 6.56 1.63 0.66 0.58 0.58 50.71 50.71 3.00 1.28 0.01 0.00 0.00 53.37 53.37 3.07 1.32 0.01 0.00 0.00	6.52 4.71 2.07 0.40 0.38 0.38 50.30 50.30 3.86 1.60 2.60 0.77 0.19 54.76 54.76 6.38 2.82 4.79 1.58 0.49 0.49	6.98 5.92 2.31 1.34 0.66 0.66 48.10 48.10 3.65 0.18 3.36 0.00 0.00 49.60 49.60 4.84 0.28 4.40 0.02 0.02 0.02	8.60 5.37 5.71 2.69 0.89 0.89 44.83 44.83 9.19 0.85 8.48 0.32 0.11 0.11 48.08 48.08 9.66 0.81 9.20 0.54 0.37 0.12	8.50 5.76 5.19 2.64 0.95 0.95 45.04 45.04 16.44 5.56 13.68 3.01 1.90 1.57 51.68 51.68 16.81 4.37 13.94 2.86 6.24 1.41	5.62 4.49 3.25 2.13 0.56 0.56 44.34 44.34 1.17 0.79 0.00 0.00 0.00 0.00 46.42 46.42 0.98 0.63 0.00 0.00 0.00	5.90 5.11 2.55 1.90 0.87 0.87 44.43 44.43 5.12 2.96 1.43 0.01 0.00 0.00 48.49 48.49 3.76 1.89 1.30 0.01 0.00 0.00 0.00	10.14 8.89 2.48 1.97 1.74 1.74 50.11 50.11 10.52 9.87 0.40 0.00 0.00 60.52 60.52 8.55 7.98 0.39 0.00 0.00	10.07 8.82 2.38 1.76 1.49 1.49 52.81 52.81 7.93 7.30 0.01 0.00 0.00 57.91 57.91 6.86 6.21 0.02 0.00 0.00

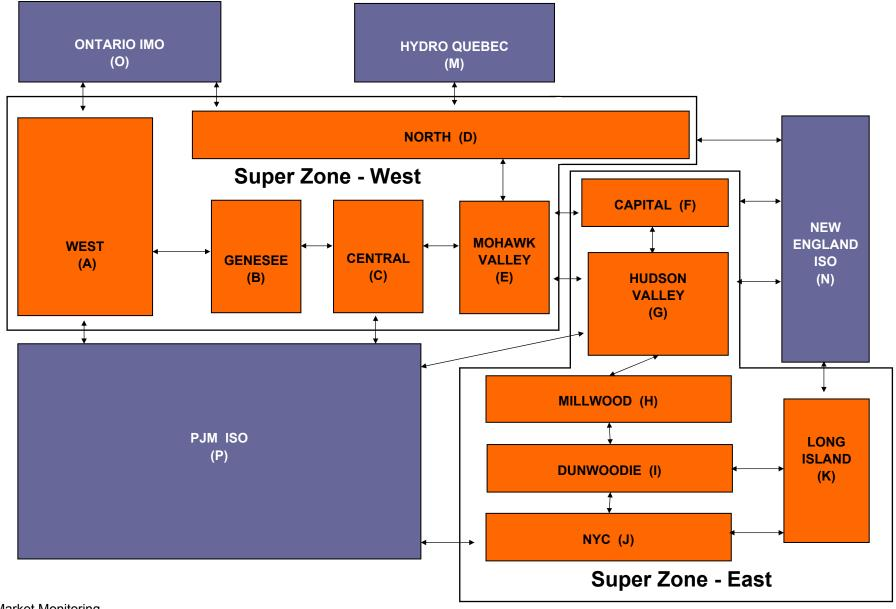
Market Monitoring Prepared 3/7/2007 8:00







NYISO LBMP ZONES



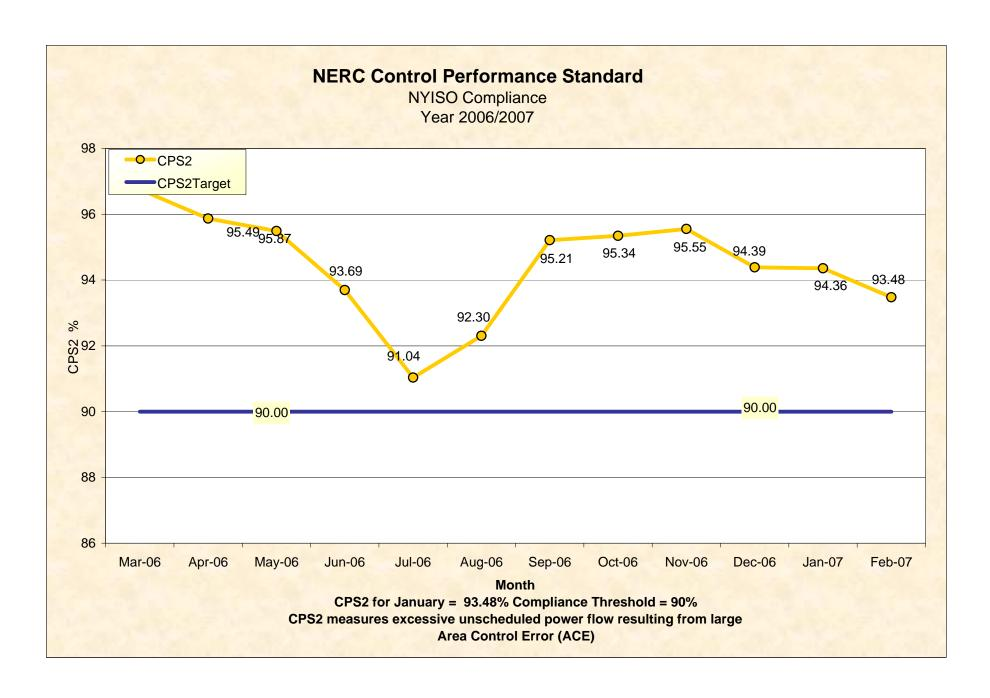
Market Monitoring

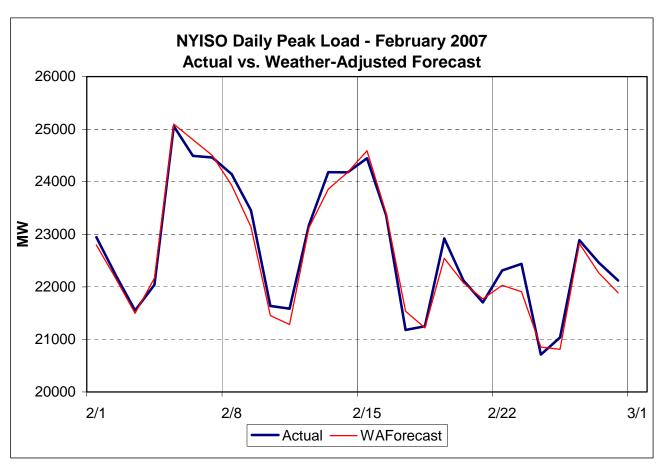
Prepared: 2/21/2007 10:45 4-AE

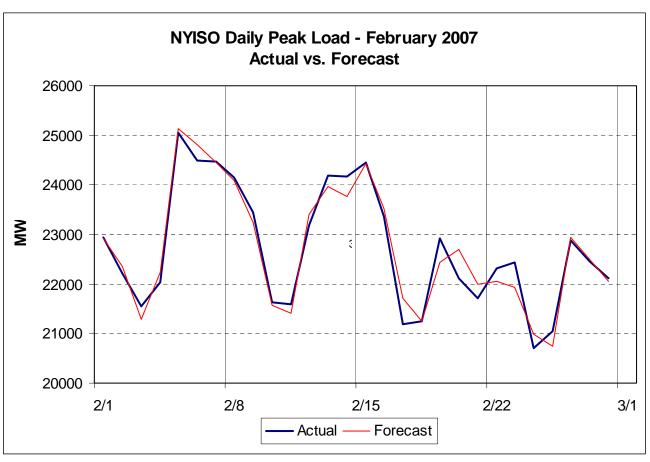
Billing Codes for Chart 4-C

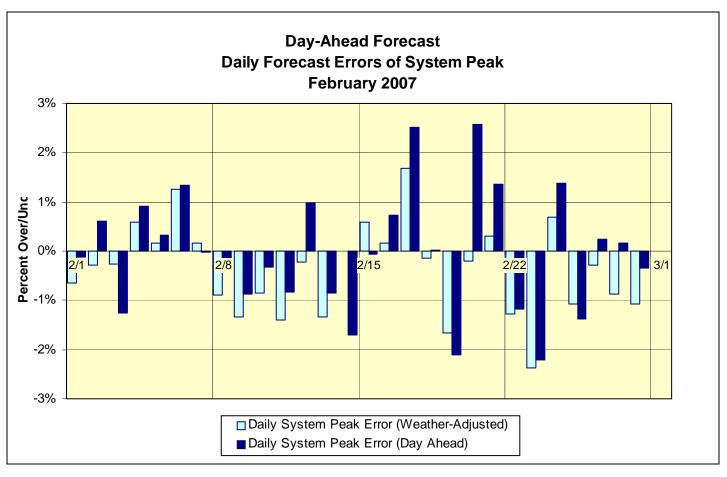
Chart 4-C Category Name	Billing Code	Billing Category Name

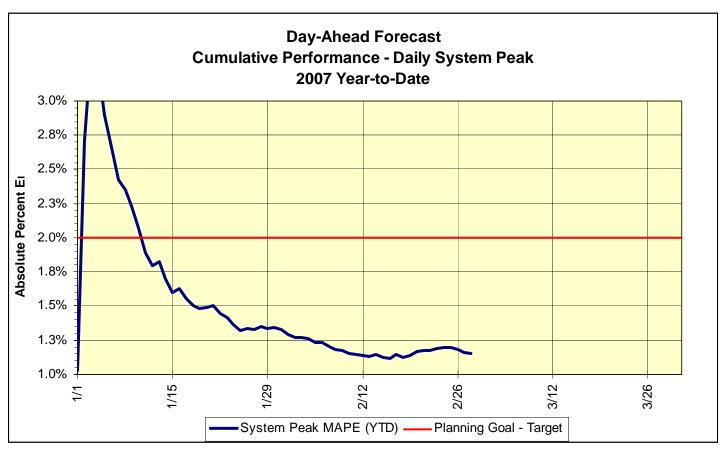
Chart 4-C Category Name	Billing Code	Billing Category Name
Bid Production Cost Guarantee Balancing	81203	Balancing NYISO Bid Production Cost Guarantee - Internal Units
Bid Production Cost Guarantee Balancing	81204	Balancing NYISO Bid Production Cost Guarantee - External Units
Bid Production Cost Guarantee Balancing	81205	Balancing NYISO Bid Production Cost Guarantee Expenditure due to Curtailed Imports
Bid Production Cost Guarantee Balancing	81208	Balancing NYISO Bid Production Cost Guarantee - Internal Units
Bid Production Cost Guarantee Balancing	81209	Balancing NYISO Bid Production Cost Guarantee - External Units
Bid Production Cost Guarantee Balancing	81213	Balancing NYISO Bid Production Cost Guarantee Expenditure due to Curtailed Imports
Bid Production Cost Guarantee DAM	81201	DAM NYISO Bid Production Cost Guarantee - Internal Units
Bid Production Cost Guarantee DAM	81202	DAM NYISO Bid Production Cost Guarantee - External Units
Bid Production Cost Guarantee DAM	81206	DAM NYISO Bid Production Cost Guarantee - Internal Units
Bid Production Cost Guarantee DAM	81207	DAM NYISO Bid Production Cost Guarantee - External Units
Bid Production Cost Guarantee DAM Virtual	81501	DAM Virtual Bid Production Cost Guarantee
DAM Contract Balancing	81315	DAM Contract Balancing
DAM Contract Balancing	81317	DAM Contract Balancing
Local Reliability Balancing	81002	Balancing Local Reliability Bid Production Cost Guarantee
Local Reliability DAM	81001	DAM Local Reliability Bid Production Cost Guarantee
NYISO Cost of Operations	80901	NYISO Cost Of Operations
NYISO Cost of Operations	80902	NYISO Cost Of Operations
NYISO Cost of Operations	83501	NYISO Cost Of Operations
NYISO Cost of Operations	83502	NYISO Cost Of Operations
Residuals Balancing	81302	Balancing Market Energy Residual
Residuals Balancing	81304	Balancing Market Loss Residual
Residuals Balancing	81305	Balancing Market Congestion Balancing
Residuals Balancing	81306	Emergency Energy Purchases
Residuals Balancing	81307	Emergency Energy Sales
Residuals Balancing	81309	Balancing Market Energy Residual
Residuals Balancing	81311	Balancing Market Loss Residual
Residuals Balancing	81312	Balancing Market Congestion Balancing
Residuals Balancing	81313	Emergency Energy Purchases
Residuals Balancing	81314	Emergency Energy Sales
Residuals DAM	81301	Day Ahead Market Energy Residual
Residuals DAM	81303	Day Ahead Market Loss Residual
Residuals DAM	81308	Day Ahead Market Energy Residual
Residuals DAM	81310	Day Ahead Market Loss Residual











January 2007 Detailed Budget vs. Actual Results

	ANNUAL AMOUNTS							YTD AMOUNTS AS OF 1/31/07					
Cost Category		Original <u>Budget</u>		Year- Projec		<u>Variance</u>		Original Budget		<u>Actuals</u>		Variance	
Capital	\$	4.4		\$	4.4	\$	-	\$	0.4	\$	1.6	\$	1.2
Salaries & Benefits	\$	50.6	;	\$	50.6	\$	-	\$	4.2	\$	4.0	\$	(0.2)
Professional Fees (including Legal)	\$	32.2	:	\$	32.2	\$	-	\$	2.7	\$	2.4	\$	(0.3)
Building Services	\$	4.0		\$	4.0	\$	-	\$	0.3	\$	0.3	\$	-
Computer Services	\$	13.0	;	\$	13.0	\$	-	\$	1.1	\$	1.0	\$	(0.1)
Insurance	\$	3.7		\$	3.7	\$	-	\$	0.3	\$	0.3	\$	-
Telecommunications	\$	5.0		\$	5.0	\$	-	\$	0.4	\$	0.3	\$	(0.1)
Other Expenses (BOD, Travel/Trng, NPCC Fees)	\$	5.0		\$	5.0	\$	-	\$	0.4	\$	0.2	\$	(0.2)
Current Year Needs (excluding FERC Fees)	\$	117.9	;	\$	117.9	\$	-	\$	9.8	\$	10.1	\$	0.3
Debt Service from Prior Year Financings	\$	35.4	3	\$	35.4	\$	-	\$	2.7	\$	2.7	\$	-
Cash Budget (excluding FERC Fees)	\$	<u> 153.3</u>	3	\$	153.3	\$	-	\$	12.5	\$	12.8	\$	0.3
Less: Miscellaneous Revenues	\$	(2.3)		\$	(2.3)	\$	-	\$	(0.2)	\$	(0.2)	\$	-
Less: Proceeds from 2006 Budget Debt	\$	(15.0)	;	\$	(15.0)	\$	-	\$	-	\$	-	\$	-
Less: Proceeds from 2006 budget underrun and load overcollections	\$	(5.0)	;	\$	(5.0)	\$	-	\$	(0.4)	\$	(0.4)	\$	-
Add: Interest on 2006 Budget Debt	\$	0.5	1	\$	0.5	\$		\$		\$	<u>-</u>	\$	
Net Budget Needs (excluding FERC Fees)	\$	131.5		\$	131.5	\$	-	\$	11.9	\$	12.2	\$	0.3
FERC Fees	\$	8.2		\$	8.2	\$	-	\$	0.7	\$	0.7	\$	
Rate Schedule #1 Revenue Requirement	\$	139.7	;	\$	139.7	\$	_	\$	12.6	\$	12.9	\$	0.3



Description		Status and Milestone Deliverables
	Energy Marketplace	Product Enhancements
A767	MIS Enhancements: Comprehensive Bid Management System	Status: The first phase of this multi-phase project was successfully deployed into production on January 16, 2007. The features that were deployed was the replacement of the new load and virtual bidding forms on the new architecture; performance assessment and post-production monitoring is ongoing to ensure desired results were achieved. The team is continuing on requirements and design for the next phase of the project, with a scope of replacing the transaction bidding interfaces as well as the Upload / Download mechanisms for both load and transactions. Deployment of the next phase is targeted for the 4 th quarter of 2007.
		Deliverables: This project will upgrade the web-based application structure to replace overlapping applications by allowing common components to support current application functionality and future application functional growth. One of the deliverables will be the implementation of a more flexible and reliable application infrastructure for the market applications. This project is part of a multi-year effort that will lead to a replacement of the Market Information System (MIS) and related bidding and scheduling applications. This project will continue into 2008.
4074	Enhanced Price Validation	Status: The first phase of this multi-phase project was successfully deployed into production on March 1, 2007. The features deployed will enable the Price Validation team to more effectively track, report, and manage price corrections and reservations. The next phase of the project is in the detailed requirements phase and moving towards a 4 th quarter 2007 deployment.
A871		Deliverables: The NYISO has investigated all known causes of pricing errors, and has taken a systematic approach to determine features and functions that can significantly enhance the price validation process. Product enhancements are proposed to implement proactive price monitoring, improved price reservations, and enhanced price corrections. The project will entail a multi-phase, multi-year implementation of tools to enhance the price monitoring, reservation, and correction processes for the NYISO markets. This project will continue through 2007.
A922	PJM Proxy Bus Pricing	Status: This project has completed the requirements and design phases, and is currently in development. Approval has been achieved from Market Participants on the necessary rule changes. Software deployment is targeted for the 2 nd quarter of 2007 in order to take advantage of trading opportunities during the peak load periods.
A922		Deliverables: Design and implementation of changes to the price calculation methodology at the PJM proxy. The change is anticipated to make the pricing at the PJM interface more consistent with actual system operation and is design to increase trading at that proxy.
A921	Transmission Constraint Pricing	Status: This project has completed the requirements and design phases, and is currently in development. Approval has been achieved from Market Participants on the necessary rule changes. Software deployment is targeted for the 2 nd quarter of 2007 in order to take advantage of trading opportunities during the peak load periods.
		Deliverables: Design and implementation of a Transmission Demand Curve methodology that would limit the impact on prices due to severe shadow costs as a result of transmission constraints. The change is anticipated to eliminate a certain form of price corrections.



[Description	Status and Milestone Deliverables
	Auxiliary Market Pro	
	ICAP Auction	Status: This project is starting the requirements processes, and is proceeding according to the project schedule. Software deployment is targeted for the latter part of 2007.
A906	Automation – Phase II	Deliverables: Following the implementation of the first phase of the ICAP Auction Automation software project, a certain subset of enhancements are planned to complete the full suite of planned features. The scope of the next phase of the ICAP Auction Automation project will target the automation of the EDRP and SCR resource management.
A857	Demand Response for Ancillary Services	Status: This project is in the detailed requirements phase. Initial planning and requirements documentation is underway; development is expected to initiate in 2007, with implementation targeted for late 2007. A draft functional requirements document has been produced and is being circulated internally for review. Technical design for the end-state solution has proven more difficult that expected, and this point creates a substantial risk to meeting the commitment for a 4 th quarter 2007 delivery. Plans are being analyzed to mitigate those risks.
		Deliverables: As directed by the FERC, execution of software changes that will permit the integration of demand side resources ("DSRs") into the NYISO real-time ancillary services and energy markets.
	TCC Marketplace Pr	
	TCC Auction Automation – Phase 2	Status: This project is in a detailed requirements and design phase. An inter-departmental team has been formed to document the detailed use cases necessary to automate the database management functions. The project is targeting to complete the design by the 3 rd quarter of 2007, but severe resource constraints on the part of the business owner (Aux. Market Operations) have caused progress on that deliverable to lag the schedule. Plans are being implemented to help mitigate that schedule risk.
A796		Deliverables: Following the implementation of the first phase of the TCC Auction Automation software project (Automation of the Awards Process), following phases will deliver the Database / Inventory Automation (Phase 2) and Bidding (Phase 3) functionality required to fully automate the TCC markets. An iterative development approach will utilized to provide incremental functional deliverables starting in the second half of 2007, but full development of this phase will not be complete until 2008. Phase 3 will follow in 2008.
	Operations and Relia	ability Product Enhancements
A916	HQ Netting	Status: This project has completed the requirements and design phases, and is currently in development. Approval has been achieved from Market Participants on the necessary rule changes. Software deployment is targeted for the 2 nd quarter of 2007 in order to take advantage of trading opportunities during the peak load periods.
7,710		Deliverables: Implementation of a second proxy bus definition at the Hydro Quebec interface. The software would establish a separate proxy bus for imports and wheel through transactions. This feature is expected to increase the volume of trades at the HQ interface.



- [Description	Status and Milestone Deliverables
A843	Integration of OOM and SRE Applications	Status: This project is in a preliminary planning phase; detailed requirements specification will be performed in 2007, with the target to finalize the Concept Design in 2 nd quarter and plan for development in 2008. Deliverables: Replacement of the Out of Merit (OOM) and Supplemental Resource Evaluation (SRE) applications used by the control room floor. These applications are currently built upon an unsupported platform (Oracle Forms) and can be design to be more efficient and error prone if they are consolidated into a single suite of application functions.
A862	Controllable Tie Line Additions: Dennison-Cedars Line	Status: This project is an application of the Generic Controllable Tie Line logic deployed for the Cross Sound Cable n 2005. ABB Ranger and MIS model maintenance tasks required for deployment were successfully deployed, on schedule, in October 2006. Approval has been achieved from Market Participants on the necessary rule changes. Operational protocols are being reviewed for implementation. Deliverables: The Dennison-Cedars Line is a controllable tie line between Zone D in NY and HQT. The project, when implemented, will support both import and export transactions independent of the existing NY/HQT interconnection.
A862	Controllable Tie Line Additions: 1385 Line	Status: This project is an application of the Generic Controllable Tie Line logic deployed in 2005. ABB Ranger and MIS model maintenance tasks required for deployment were successfully deployed, on schedule, in October. Final implementation is dependent upon the availability ISO-NE resources. Deliverables: The 1385 Line is a controllable tie line between Long Island and New England. The project, when implemented, will support both import and export transactions independent of the existing NY/NE interconnections.
A862	Controllable Tie Line Additions: Project Neptune Line	Status: This project is in the concept development stage. ABB Ranger and MIS model maintenance tasks required for deployment were successfully deployed, on schedule, in October. Approval has been achieved from Market Participants on the necessary rule changes. Full implementation is planned for Q2 2007 to support the commissioning schedule of the Neptune Line. Deliverables: The Neptune Line is an HVDC line between Long Island and New Jersey. The project, when implemented, will provide an additional external proxy bus on Long Island that is scheduled and priced independent of other external proxies. As a merchant transmission facility, the Neptune Line may require special bidding protocols similar to those that apply to the Cross Sound Cable. Actual requirements beyond the Generic Controllable Tie lines logic are being defined through the concept development effort.



Description		Status and Milestone Deliverables
	Financial Service Pro	oduct Enhancements
A845	Settlement System Replacement (SSR) / Billing Engine	Status: This project is in the development and testing phase. An iterative development approach has been employed where groups of the billing rules are being ported to the new engine in phases. The project schedule had slipped from the original schedule due to a longer than expected development cycle for the system framework and infrastructure build-out, as well as planned scope expansion resulting from settlements modifications driven by other business critical projects. The project schedule has also been impacted by project activities of the data center migration. Certification of the billing software (Project A885) is a necessary prerequisite for deployment of this project. Assuming successful completion of the dependency projects, the project team is targeting a late 2 nd quarter deliverable.
		Deliverables: Implementation of a rules-based design as a replacement to the settlements engine in the Billing and Accounting System (BAS). Project will leverage technology investment made as part of the Billing Simulator and will lead to a higher performing calculation engine for billing, as well as a more flexible architecture for managing future changes to the settlements processes. This project is part of a multi-year effort to replace the entire billing system including, the invoicing components, web-based reconciliation, and integration of certain credit functions. This project is scheduled to continue into 2008.
A885	Settlements Rules Engine Certification	Status: The contract with PA Consulting has been finalized and the project team has started on the preliminary project activities (establishing the test environment, test planning, etc.). A detailed internal review of all settlement use cases has identified the need to make certain tariff clarifications in order to remove any ambiguity between the language in the tariff and rules implemented in software. These clarifications have been reviewed with Market Participants and the regulatory approval process to execute the necessary tariff modifications is progressing.
		Deliverables: Third party certification (PA Consulting) of the implementation of the rules in the new settlements engine is full compliant with all applicable tariffs. Project is a prerequisite for the Settlements System Replacement (SSR) project.
A893	Web Based Reconciliation Replacement	Status: This project is in the detailed requirements and initial development phases. A series of technical conferences have been held with Market Participants to capture of the highest priority features needed in the new application, as well as understand the desired feature additions. The schedule for this project was accelerated from the original commitment in order to meet Market Participant expectations. A phased delivery schedule is being proposed that will enable delivery of critical performance functions in mid-2007, followed by lower priority features later.
A073		Deliverables: Following a successful replacement of the settlements engine of the Billing and Accounting System (BAS), the NYISO will continue to leverage the technology investment made as part of that project by replacing the Web Based Reconciliation (WBR) application used to facilitate meter data input to the settlements process. The capabilities of the WBR application are criticized due to their performance as well as query and reporting capabilities. Enhancements to this capability will help support shorter settlement cycles.



_ [Description	Status and Milestone Deliverables
	Business Intelligence	e Product Ehancements
	DSS Pricing and Operational Data Mart	Status: This project is in the latter stages of Quality Assurance testing. Current project schedules are targeting a production deployment in the 1 st quarter of 2007. A series of Market Participant demonstrations of the new capabilities were received very favorably.
A849		Deliverables: During recent years, the NYISO has made a significant investment in data warehousing technology through the implementation of the Decision Support System (DSS) to support the NYISO settlements processes. This project will expand the DSS customer base by delivering pricing data that will support the price validation processes and provide greater transparency to the NYISO markets.
	Other NYISO Key Pro	pjects
A775	Consolidate NYISO Offices	Status: Personnel relocation activities have completed that enabled the NYISO to vacate the Washington Avenue facility and fully occupy the 2 nd , 3 rd and 4 th floors of the new Krey Corporate Center (KCC) facility, and the migration of the data center to the 2 nd floor has started. The schedule for implementation of the new Data Center, as well as migration activities of existing Data Center and Alternate Control Center functions, will be a significant gating factor for many 2007 NYISO projects.
		Deliverables: This project seeks to secure ~150,000 square feet of office space to include administrative offices, alternate control center and back-up IT/disaster recovery functionality. Once ready, this facility would enable the migration from former / existing NYISO facilities at Washington Avenue, Wolf Road, and Western Turnpike.

NYISO REGULATORY FILINGS – February 2007

Feb. 1, 2007	NYISO filing of an informational report setting forth a specific timetable for completion of guarantee payment mitigation based bill corrections (ER06-185-007)
Feb. 1, 2007	NYISO filing of a price validation informational report (ER06-1014-002)
Feb. 2, 2007	SCS Astoria filing of motion to dismiss NYISO's12/1/06 complaint regarding standards for the ICAP qualifications (EL07-18-000)
Feb. 2, 2007	NYISO Section 205 filing of proposed tariff revisions regarding credit requirements for customers withdrawing from the NYISO administered markets (ER07-507-000)
Feb. 2, 2007	Third party filing of comments regarding NYISO's 12/1/06 complaint against SCS Astoria (EL07-18-000)
Feb. 5, 2007	NYISO compliance filing in response to Long-Term Firm Transmission Rights 7/20/06 order (RM06-8-003)
Feb. 7, 2007	NYISO filing of an answer to comments regarding the in-city ICAP mitigation measure proposal (ER07-360-000)
Feb. 9, 2007	NYISO/PJM joint filing in response to Con Edison's 1/19/07 third report regarding effectiveness of the operating protocol in the ISO vs. Con Ed proceeding (EL021-23-012)
Feb. 12, 2007	NYISO/PJM/ISO-NE joint tariff submission of the procedure to protect for the loss of Phase II Imports in conformance with Order No. 614 (ER07-231-000)
Feb. 12, 2007	NYISO joint ISO/RTO Council filing of comments on FERC staff's preliminary assessment of eight cyber security standards (RM06-22-000)
Feb. 13, 2007	NYISO filing regarding out-of-merit generators that return to in-merit status (ER07-33-000/001)
Feb. 14, 2007	NYISO filing of the 2007 reliability needs assessment and comprehensive reliability planning process as supporting document and appendices
Feb. 15, 2007	Keyspan complaint v NYISO regarding minimum burn limits (EL07-35-000)
Feb. 16, 2007	NYISO filing of comments to the NYPSC regarding the adoption of an installed reserve margin for the NYCA (Case 07-E-0080)

Feb. 16, 2007	NYISO filing of an answer to Astoria's 2/1/07 answer to dismiss complaint regarding standards for the ICAP qualifications (EL07-18-000)
Feb. 16, 2007	NYISO filing of an answer to multiple third party comments and a correction of previously filed reports regarding demand side and new generation programs in the NYCA (ER01-3001-016, ER03-647-009)
Feb. 20, 2007	Keyspan-Ravenswood filing of motion to strike responses of the NYISO and Con Edison regarding NYISO's proposal to modify the ICAP mitigation measures (ER07-360-000)
Feb. 21, 2007	NYISO compliance filing of a report regarding operating reserves cost allocation adjustments (ER07-99-000)
Feb. 23, 2007	NYISO filing of a request for limited waiver of certain provision of its Services Tariff that would require it to correct settlements of bid production cost guarantee payments for in-city generators (ER06-185-002)
Feb. 23, 2007	Third party filing of motion to intervene regarding NYISO's 2/2/07 filing of proposed tariff revisions involving customer withdrawal from the NYISO administered markets (ER07-507-000)
Feb. 23, 2007	NYISO Section 205 filing of tariff revisions regarding implementation of the Neptune and Dennison Scheduled Lines (ER07-570-000)
Feb. 26, 2007	Multiple third party filings of motions to intervene and comment regarding NYISO's long term FTR compliance filing (ER05-521-000)
Feb 28, 2007	Keyspan answer to Astoria's motion seeking sanctions and to request FERC to continue consideration of the NYISO complaint regarding standards for the ICAP qualifications (EL07-18-000)

This list is current as of 8:45 A.M. March 2, 2007.

FERC ORDERS – February 2007

Feb. 5, 2006	FERC letter order accepting NYISO's 1/16/07 tariff filing regarding recovery of NERC fees (ER07-432-000)
Feb. 13 2006	FERC letter order accepting NYISO's 1/9/07 tariff filing regarding customer prepayment programs for collateral requirements (ER07-422-000)
Feb. 15, 2007	FERC order denying LIPA's complaint v. NYISO regarding an alleged violation of its capacity market rules (EL07-16-000)
Feb. 16, 2007	FERC letter order accepting NYISO's tariff filing regarding allocation of operating reserves costs on an hourly basis consistent with NYISO's billing and accounting software (ER07-446-000)
Feb. 27. 2007	FERC letter order accepting NYISO's 1/29/07 tariff filing regarding the methodology for calculating bad debt losses and customer's required contributions to the NYISO's working capital fund (ER07-474-000)

This list is current as of 8:44 A.M. February 28, 2007.