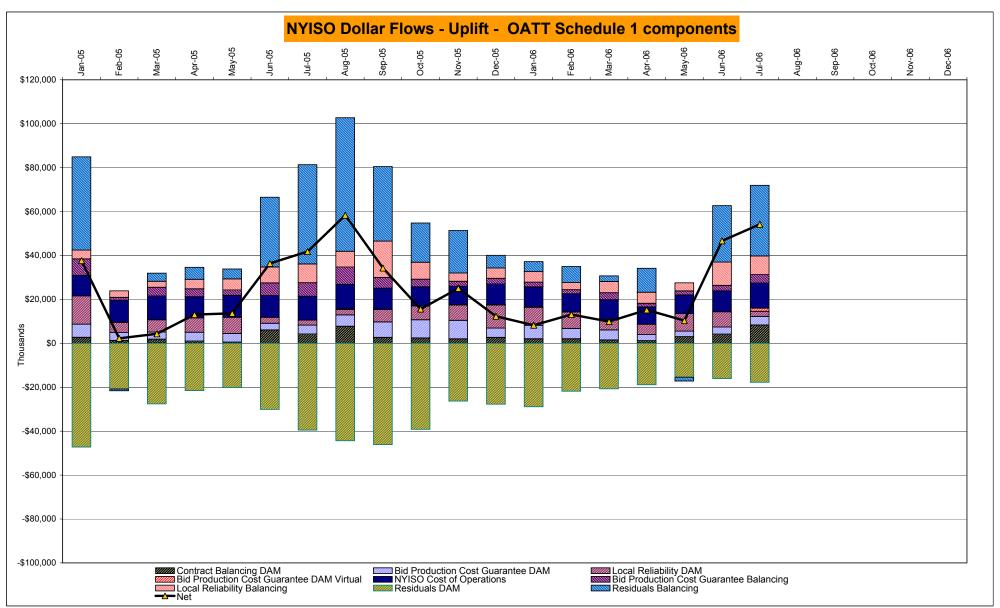
Uplift: Including a June 1 Uplift Analysis

Scheduling and Pricing Committee August 31, 2006

Agenda #2

Nicole Bouchez, Ph.D. Market Monitoring, Analysis and Performance NYISO



DAM Contract Balancing amounts are for payments made to generating units to make them whole for being dispatched below their Day-Ahead schedule, as a result of out-of-merit dispatches. DAM Bid Production Cost Guarantees for Virtual Transactions are included in the chart and are shown from the inception of Virtual Transactions. These values are small and cannot be identified on the chart. DAM residuals are revenue charged or returned to customers due to the under or over collection of funds.

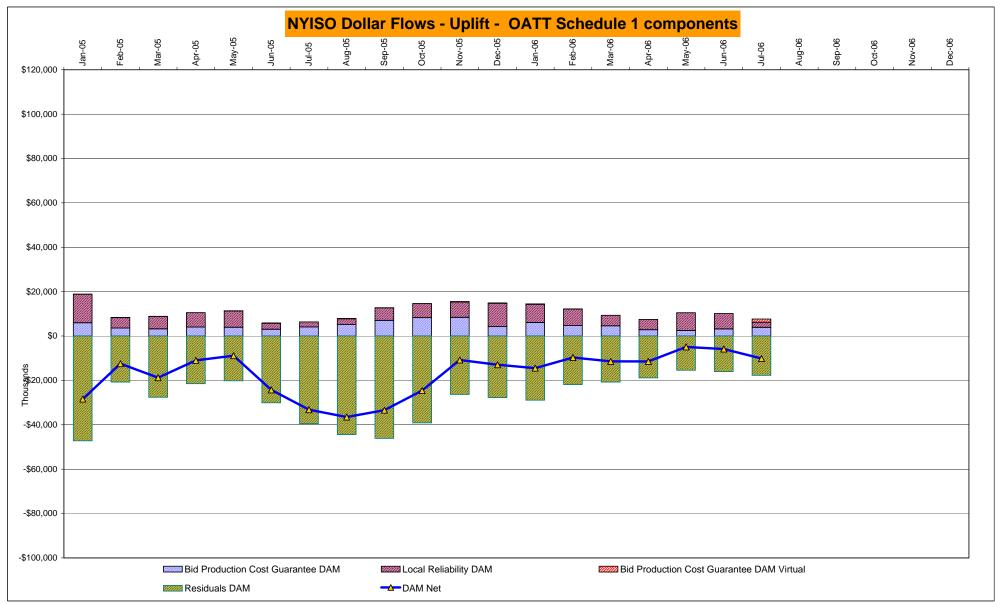
- Bid Production Cost Guarantee Balancing
- Bid Production Cost Guarantee DAM
- Bid Production Cost Guarantee DAM Virtual
- DAM Contract Balancing
- Local Reliability Balancing
- Local Reliability DAM
- NYISO Cost of Operations
- Residuals Balancing
- Residuals DAM

Billing Codes for Chart 4-C					
Chart 4-C Cateory Name	Billing Code	Billing Category Name			
Bid Production Cost Guarantee Balancing	81203	Balancing NYISO Bid Production Cost Guarantee - Internal Units			
Bid Production Cost Guarantee Balancing	81204	Balancing NYISO Bid Production Cost Guarantee - External Units			
Bid Production Cost Guarantee Balancing	81205	Balancing NYISO Bid Production Cost Guarantee Expenditure due to Curtailed Imports			
Bid Production Cost Guarantee Balancing	81208	Balancing NYISO Bid Production Cost Guarantee - Internal Units			
Bid Production Cost Guarantee Balancing	81209	Balancing NYISO Bid Production Cost Guarantee - External Units			
Bid Production Cost Guarantee Balancing	81213	Balancing NYISO Bid Production Cost Guarantee Expenditure due to Curtailed Imports			
Bid Production Cost Guarantee DAM	81201	DAM NYISO Bid Production Cost Guarantee - Internal Units			
Bid Production Cost Guarantee DAM	81202	DAM NYISO Bid Production Cost Guarantee - External Units			
Bid Production Cost Guarantee DAM	81206	DAM NYISO Bid Production Cost Guarantee - Internal Units			
Bid Production Cost Guarantee DAM	81207	DAM NYISO Bid Production Cost Guarantee - External Units			
Bid Production Cost Guarantee DAM Virtual	81501	DAM Virtual Bid Production Cost Guarantee			
DAM Contract Balancing	81315	DAM Contract Balancing			
DAM Contract Balancing	81317	DAM Contract Balancing			
Local Reliability Balancing	81002	Balancing Local Reliability Bid Production Cost Guarantee			
Local Reliability DAM	81001	DAM Local Reliability Bid Production Cost Guarantee			
NYISO Cost of Operations	80901	NYISO Cost Of Operations			
NYISO Cost of Operations	80902	NYISO Cost Of Operations			
NYISO Cost of Operations	83501	NYISO Cost Of Operations			
NYISO Cost of Operations	83502	NYISO Cost Of Operations			
Residuals Balancing	81302	Balancing Market Energy Residual			
Residuals Balancing	81304	Balancing Market Loss Residual			
Residuals Balancing	81305	Balancing Market Congestion Balancing			
Residuals Balancing	81306	Emergency Energy Purchases			
Residuals Balancing	81307	Emergency Energy Sales			
Residuals Balancing	81309	Balancing Market Energy Residual			
Residuals Balancing	81311	Balancing Market Loss Residual			
Residuals Balancing	81312	Balancing Market Congestion Balancing			
Residuals Balancing	81313	Emergency Energy Purchases			
Residuals Balancing	81314	Emergency Energy Sales			
Residuals DAM	81301	Day Ahead Market Energy Residual			
Residuals DAM	81303	Day Ahead Market Loss Residual			
Residuals DAM	81308	Day Ahead Market Energy Residual			
Residuals DAM	81310	Day Ahead Market Loss Residual			

Schedule 1 Components by Market

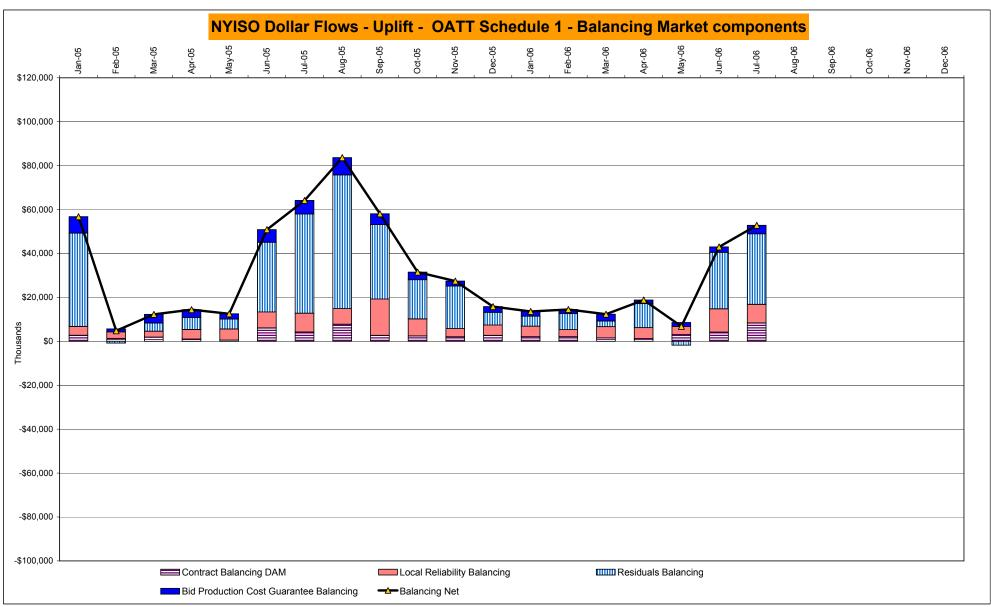
Day Ahead Market Balancing Market

- Bid Production Cost Guarantee Balancing
- Bid Production Cost Guarantee DAM
- Bid Production Cost Guarantee DAM Virtual
- DAM Contract Balancing
- Local Reliability Balancing
- Local Reliability DAM
- NYISO Cost of Operations
- Residuals Balancing
- Residuals DAM



DAM Contract Balancing amounts are for payments made to generating units to make them whole for being dispatched below their Day-Ahead schedule, as a result of out-of-merit dispatches. DAM Bid Production Cost Guarantees for Virtual Transactions are included in the chart and are shown from the inception of Virtual Transactions. These values are small and cannot be identified on the chart. DAM residuals are revenue charged or returned to customers due to the under or over collection of funds.

- Bid Production Cost Guarantee Balancing
- Bid Production Cost Guarantee DAM
- Bid Production Cost Guarantee DAM Virtual
- DAM Contract Balancing
- Local Reliability Balancing
- Local Reliability DAM
- NYISO Cost of Operations
- Residuals Balancing
- Residuals DAM

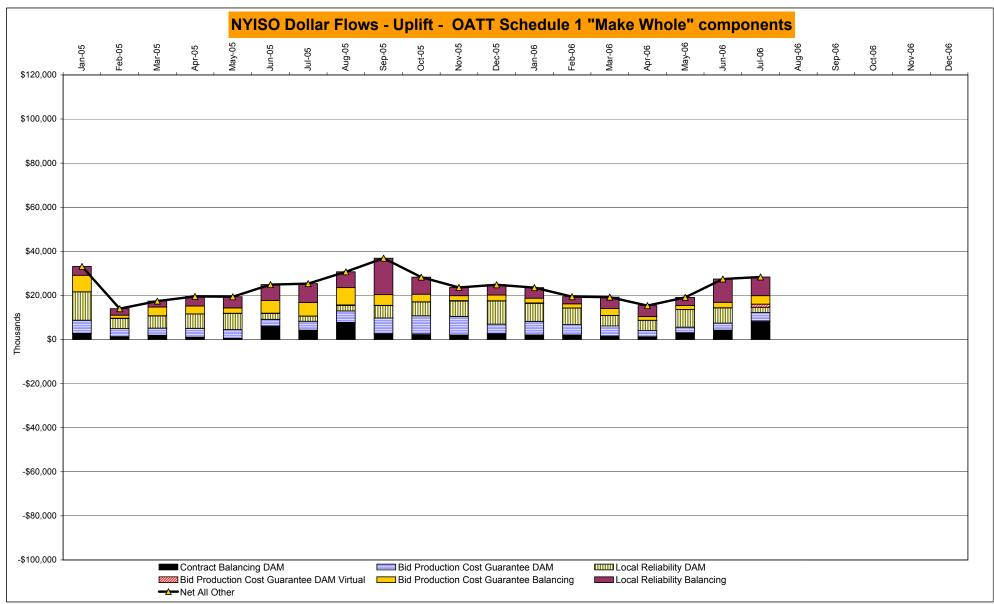


DAM Contract Balancing amounts are for payments made to generating units to make them whole for being dispatched below their Day-Ahead schedule, as a result of out-of-merit dispatches.

Schedule 1 Components by Type

"Make whole" uplift Residuals

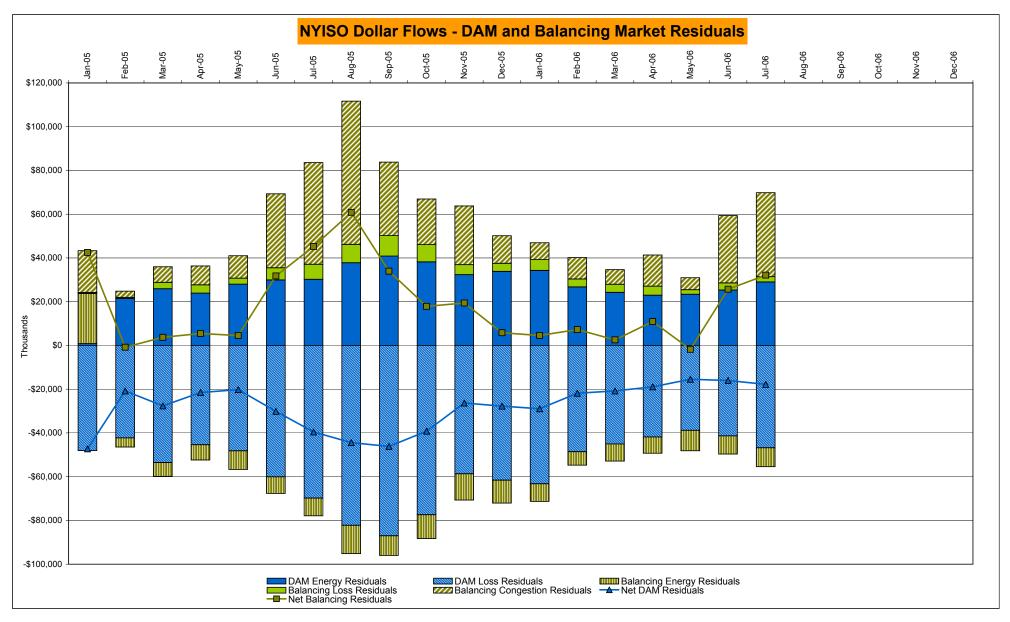
- Bid Production Cost Guarantee Balancing
- Bid Production Cost Guarantee DAM
- Bid Production Cost Guarantee DAM Virtual
- DAM Contract Balancing
- Local Reliability Balancing
- Local Reliability DAM
- NYISO Cost of Operations
- Residuals Balancing
- Residuals DAM



DAM Contract Balancing amounts are for payments made to generating units to make them whole for being dispatched below their Day-Ahead schedule, as a result of out-of-merit dispatches. DAM Bid Production Cost Guarantees for Virtual Transactions are included in the chart and are shown from the inception of Virtual Transactions. These values are small and cannot be identified on the chart.

- Bid Production Cost Guarantee Balancing
- Bid Production Cost Guarantee DAM
- Bid Production Cost Guarantee DAM Virtual
- DAM Contract Balancing
- Local Reliability Balancing
- Local Reliability DAM
- NYISO Cost of Operations
- Residuals Balancing
- Residuals DAM

- Bid Production Cost Guarantee Balancing
- Bid Production Cost Guarantee DAM
- Bid Production Cost Guarantee DAM Virtual
- DAM Contract Balancing
- Local Reliability Balancing
- Local Reliability DAM
- NYISO Cost of Operations
- Residuals Balancing
 - Balancing Market Energy Residuals
 - Balancing Market Loss Residuals
 - Balancing Market Congestion Residuals
- Residuals DAM
 - DAM Energy Residuals
 - DAM Loss Residuals



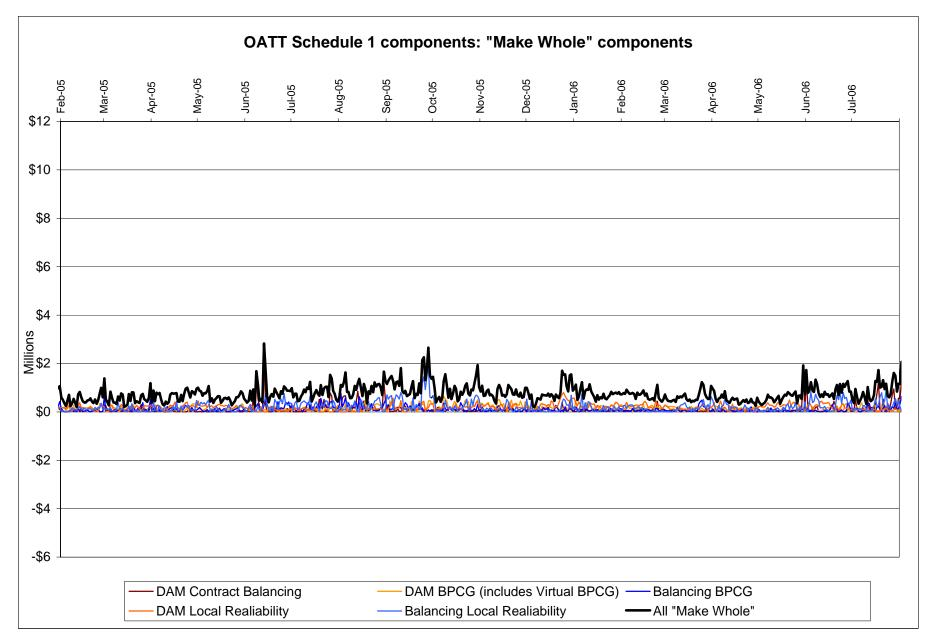
DAM residuals are revenue charged or returned to customers due to the under or over collection of funds.

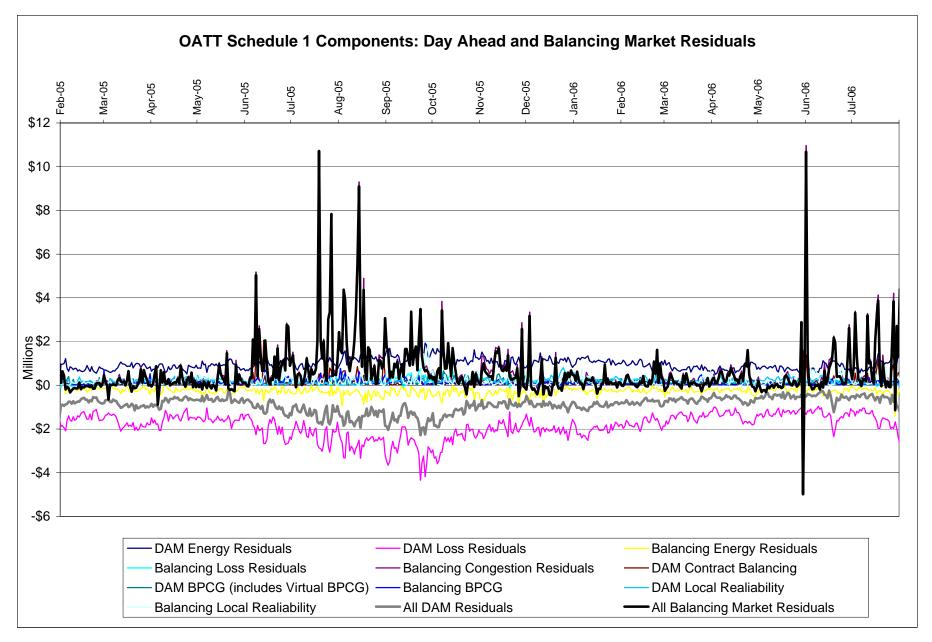
Schedule 1 Components – Daily numbers

June 1 and Summer Variability

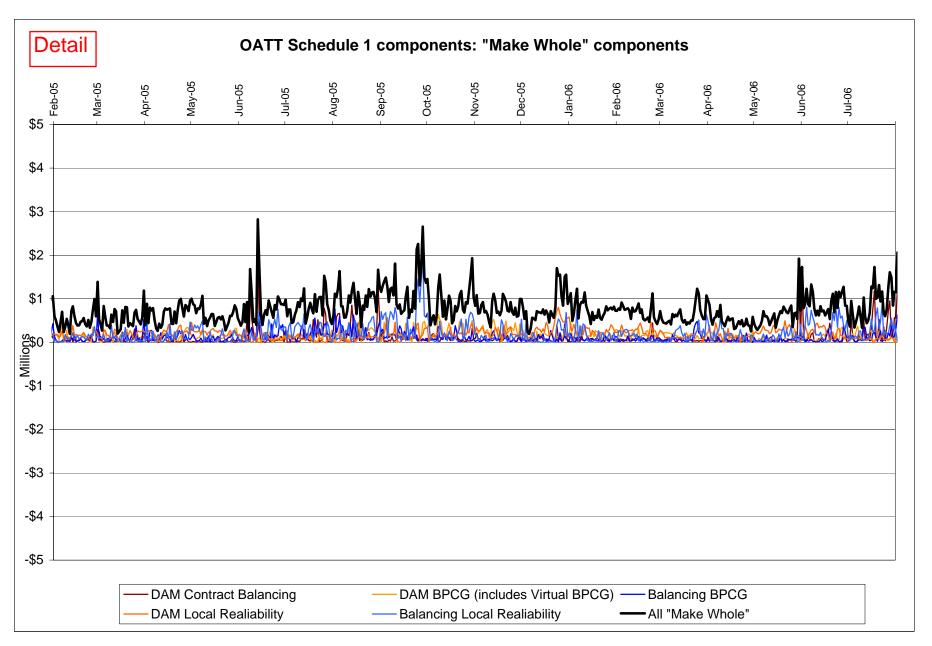
Daily Schedule 1 Components by Type

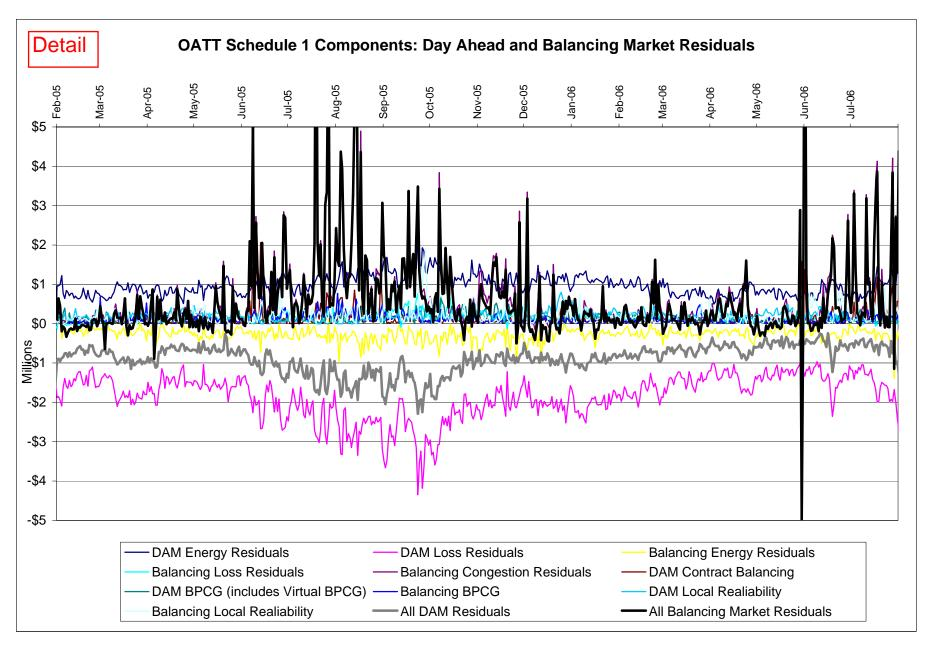
"Make whole" uplift Residuals

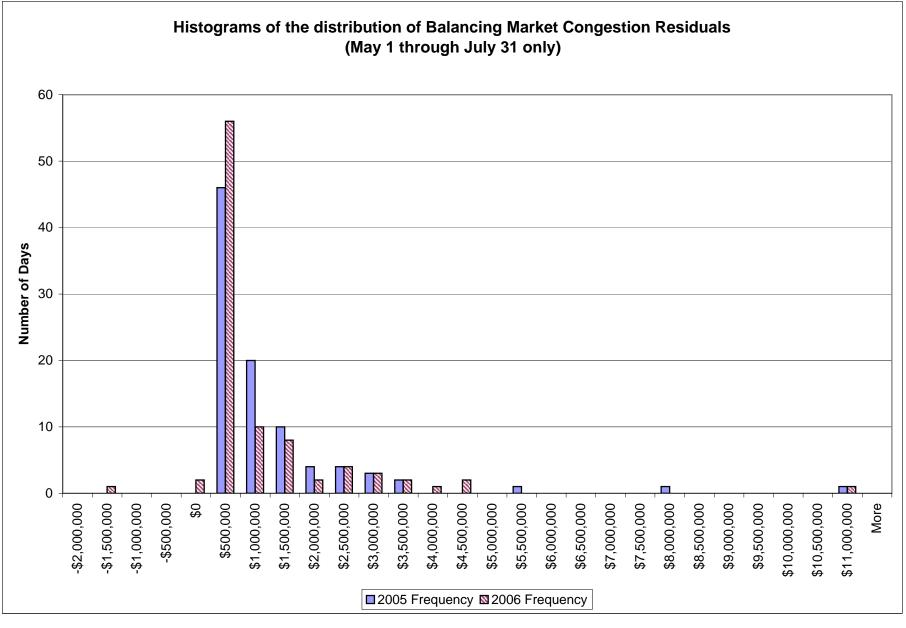




4-C Daily Chart- Residuals Thru 7/31/06







Balancing Market Congestion Residual

	2005	2005	2006
		May-July	May-July
Mean	\$ 787,862	\$ 984,802	\$ 811,703
Median	\$ 455,526	\$ 515,738	\$ 301,915
St. Dev.	\$ 1,144,459	\$ 1,518,578	\$ 1,485,661
Min	-\$ 152,097	\$ 6,520	-\$ 1,659,103
Max	\$10,677,676	\$10,677,676	\$10,967,888