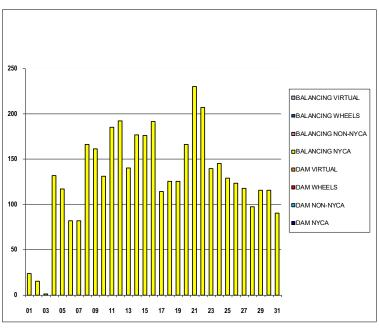
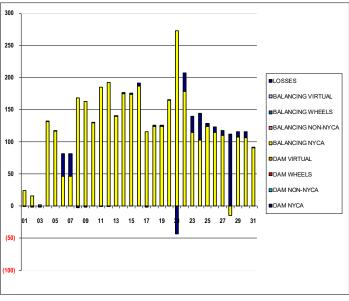
Settlement Adjustment – Market Supply Delta Analysis

	MONDAY	TUESDAY	WEDNESDAY	THURSDAY	FRIDAY	SATURDAY	SUNDAY
					1	2	3
DAM NYCA					0	0	0
DAM NON-NYCA					0	0	0
DAM WHEELS					0	0	0
DAM VIRTUAL					0	0	0
BALANCING NYCA					24	15	1
BALANCING NON-NYCA					0	0	0
BALANCING WHEELS					0	0	0
BALANCING VIRTUAL					0	0	0
	4	5	6	7	8	9	10
DAM NYCA	0	0	0	0	0	0	0
DAM NON-NYCA	0	0	0	0	0	0	0
DAM WHEELS	0	0	0	0	0	0	0
DAM VIRTUAL	0	0	0	0	0	0	0
BALANCING NYCA	132	117	81	81	166	161	131
BALANCING NON-NYCA	0	0	0	0	0	0	0
BALANCING WHEELS	0	0	0	0	0	0	0
BALANCING VIRTUAL	0	0	0	0	0	0	0
	11	12	13	14	15	16	17
DAM NYCA	0	0	0	0	0	0	0
DAM NON-NYCA	0	0	0	0	0	0	0
DAM WHEELS	0	0	0	0	0	0	0
DAM VIRTUAL	0	0	0	0	0	0	0
BALANCING NYCA	185	192	140	177	176	191	114
BALANCING NON-NYCA	0	0	0	0	0	0	0
BALANCING WHEELS	0	0	0	0	0	0	0
BALANCING VIRTUAL	0	0	0	0	0	0	0
DALANCING VINTOAL	18	19	20	21	22	23	24
DAM NYCA	0	0	0	0	0	0	0
DAM NON-NYCA	0	0	0	0	0	0	0
DAM WHEELS	0	0	0	0	0	0	0
DAM VIRTUAL	0	0	0	0	0	0	0
	126	126		230			145
BALANCING NYCA	******	***********	166		207	139	0
BALANCING NON-NYCA	0	0	0	0	0	0	0
BALANCING WHEELS	0		0	0		0	
BALANCING VIRTUAL	0	0	0	0	0	0	0
	25	26	27	28	29	30	31
DAM NYCA	0	0	0	0	0	0	0
DAM NON-NYCA	0	0	0	0	0	0	0
DAM WHEELS	0	0	0	0	0	0	0
DAM VIRTUAL	0	0	0	0	0	0	0
BALANCING NYCA	129	123	117	97	115	116	91
BALANCING NON-NYCA	0	0	0	0	0	0	0
BALANCING WHEELS	0	0	0	0	0	0	0
BALANCING VIRTUAL	0	0	0	0	0	0	0



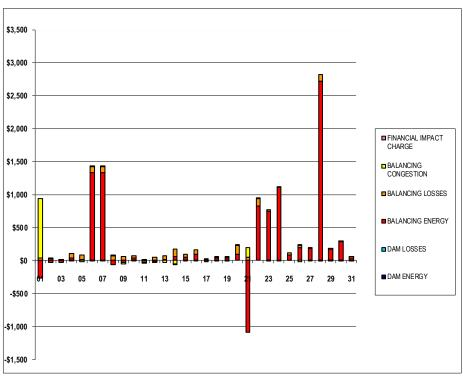
Settlement Adjustment – Market Withdrawals Delta Analysis

	MONDAY	TUESDAY	WEDNESDAY	THURSDAY	FRIDAY	SATURDAY	SUNDAY
					1	2	3
DAM NYCA					0	0	0
DAM NON-NYCA					0	0	0
DAM WHEELS					0	0	0
DAM VIRTUAL					0	0	0
BALANCING NYCA					24	16	2
BALANCING NON-NYCA					0	0	0
BALANCING WHEELS					0	0	0
BALANCING VIRTUAL					0	0	0
UFE/LOSSES					(1)	(1)	(1)
	4	5	6	7	8	9	10
DAM NYCA	0	0	0	0	0	0	0
DAM NON-NYCA	0	0	0	0	0	0	0
DAM WHEELS	0	0	0	0	0	0	0
DAM VIRTUAL	0	0	0	0	0	0	0
BALANCING NYCA	131	117	46	46	169	163	130
BALANCING NON-NYCA	0	0	0	0	0	0	0
BALANCING WHEELS	0	0	<u>0</u>	0	0	0	0
BALANCING VIRTUAL	0	0	0	0	0	0	0
UFE/LOSSES	1	0	35	35	(2)	(1)	1
0, 5,500050	11	12	13	14	15	16	17
DAM NYCA	0	0	0	0	0	0	0
DAM NON-NYCA	0	0	0	0	0	0	0
DAM WHEELS	0	0	0	0	0	0	0
DAM VIRTUAL	0	0	0	0	0	0	0
BALANCING NYCA	185	193	140	175	174	187	115
BALANCING NON-NYCA	0	0	0	0	0	0	0
BALANCING WHEELS	0	0	0	0	0	0	0
BALANCING VIRTUAL	0	0	0	0	0	0	0
UFE/LOSSES	(0)	(1)	0	2	2	4	(2)
UI E/EUGGEG	18	19	20	21	22	23	24
DAM NYCA	0	0	0	0	0	0	0
DAM NON-NYCA	0	0	0	0	0	0	0
DAM WHEELS	0	0	0	0	0	0	0
DAM VIRTUAL	0	0	0	0	0	0	0
BALANCING NYCA	124	124	165	273	178	115	103
BALANCING NON-NYCA	0	0	0	0	0	0	0
BALANCING WHEELS	0	0	0	0	0	0	0
BALANCING WHEELS		0				0	
	2	2	0	0	29	25	42
UFE/LOSSES				(43)			
	25	26	27	28	29	30	31
DAM NYCA	0	0	0	0	0	0	0
DAM NON-NYCA	0	0	0	0	0	0	0
DAM WHEELS	0	0	0	0	0	0	0
DAM VIRTUAL	0	0	0	0	0	0	0
BALANCING NYCA	124	115	110	(15)	108	106	90
BALANCING NON-NYCA	0	0	0	0	0	0	0
BALANCING WHEELS	0	0	0	0	0	0	0
BALANCING VIRTUAL	0	0	0	0	0	0	0
UFE/LOSSES	5	8	7	112	8	9	0



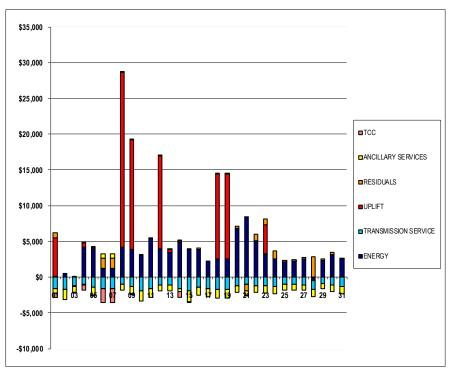
Settlement Adjustment – Market Residuals Delta Analysis

	MONDAY	TUESDAY	WEDNESDAY	THURSDAY	FRIDAY	SATURDAY	SUNDAY
					1	2	3
DAM ENERGY					\$0.00	\$0.00	\$0.00
DAM LOSSES					\$0.01	(\$0.01)	(\$0.01)
BALANCING ENERGY					(\$265.91)	(\$34.42)	(\$34.26)
BALANCING LOSSES					\$37.55	\$29.82	\$7.17
BALANCING CONGESTION					\$898.29	\$0.38	\$9.23
FINANCIAL IMPACT CHARGE					\$0.00	\$0.00	\$0.00
	4	5	6	7	8	9	10
DAM ENERGY	\$0.00	\$0.00	(\$0.01)	(\$0.01)	\$0.00	\$0.00	\$0.00
DAM LOSSES	\$0.00	(\$0.01)	\$0.01	\$0.01	\$0.00	\$0.00	\$0.00
BALANCING ENERGY	\$41.85	\$18.98	\$1,332.32	\$1,332.32	(\$67.36)	(\$34.74)	\$38.06
BALANCING LOSSES	\$64.89	\$60.74	\$85.07	\$85.07	\$72.07	\$62.54	\$29.59
BALANCING CONGESTION	(\$6.86)	(\$21.23)	\$12.04	\$12.04	\$3.36	(\$13.19)	(\$12.74)
FINANCIAL IMPACT CHARGE	\$0.00	\$0.00	\$0.00	\$0.00	\$0.00	\$0.00	\$0.00
	11	12	13	14	15	16	17
DAM ENERGY	\$0.01	\$0.00	(\$0.01)	\$0.00	\$0.01	\$0.00	(\$0.01)
DAM LOSSES	\$0.00	\$0.01	\$0.00	\$0.01	\$0.00	\$0.00	\$0.00
BALANCING ENERGY	(\$4.78)	(\$17.41)	\$10.20	\$62.54	\$49.69	\$90.28	(\$24.55)
BALANCING LOSSES	(\$29.84)	\$51.16	\$56.08	\$111.17	\$39.87	\$74.87	\$19.25
BALANCING CONGESTION	(\$1.25)	(\$10.09)	(\$25.71)	(\$50.66)	(\$8.83)	(\$7.54)	\$0.12
FINANCIAL IMPACT CHARGE	\$0.00	\$0.00	\$0.00	(\$0.04)	\$0.00	\$0.00	\$0.00
	18	19	20	21	22	23	24
DAM ENERGY	(\$0.01)	(\$0.01)	\$0.00	\$0.00	\$0.00	(\$0.01)	(\$0.01)
DAM LOSSES	(\$0.01)	(\$0.01)	\$0.00	\$0.00	\$0.00	\$0.00	\$0.00
BALANCING ENERGY	\$33.55	\$33.55	\$92.86	(\$1,092.60)	\$829.38	\$750.62	\$1,110.22
BALANCING LOSSES	\$19.40	\$19.40	\$140.80	\$44.41	\$104.44	\$22.57	\$12.18
BALANCING CONGESTION	\$0.03	\$0.03	\$0.10	\$150.66	\$0.43	(\$1.21)	\$0.00
FINANCIAL IMPACT CHARGE	\$0.00	\$0.00	\$0.00	\$0.00	\$0.00	\$0.00	\$0.00
	25	26	27	28	29	30	31
DAM ENERGY	\$0.01	\$0.01	\$0.00	(\$0.01)	\$0.01	\$0.00	\$0.00
DAM LOSSES	\$0.00	\$0.00	\$0.00	\$0.00	\$0.00	\$0.00	\$0.00
BALANCING ENERGY	\$86.80	\$199.74	\$182.00	\$2,717.03	\$176.64	\$284.89	\$34.09
BALANCING LOSSES	\$34.33	\$27.76	\$12.02	\$97.20	\$10.88	\$15.58	\$26.07
BALANCING CONGESTION	\$0.00	(\$22.28)	(\$0.27)	(\$0.12)	(\$0.08)	(\$0.76)	(\$0.32)
FINANCIAL IMPACT CHARGE	\$0.00	\$0.02	\$0.00	\$0.00	\$0.00	\$0.00	(\$0.11)



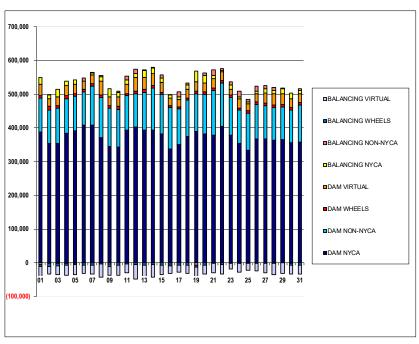
Settlement Adjustment – Market Costs Delta Analysis

	MONDAY	TUESDAY	WEDNESDAY	THURSDAY	FRIDAY	SATURDAY	SUNDAY
					1	2	3
ENERGY					\$157.26	\$551.39	\$63.18
TRANSMISSION SERVICE					(\$1,619.40)	(\$1,752.39)	(\$1,262.77)
UPLIFT					\$5,351.27	(\$0.01)	\$0.00
RESIDUALS					\$669.94	(\$4.23)	(\$17.87)
ANCILLARY SERVICES					(\$642.83)	(\$1,361.31)	(\$886.06)
TCC					(\$611.79)	\$0.00	(\$98.61)
	4	5	6	7	8	9	10
ENERGY	\$4,169.58	\$4,004.06	\$1,185.99	\$1,185.99	\$4,218.23	\$3,833.35	\$3,010.53
TRANSMISSION SERVICE	(\$1,056.35)	(\$1,436.50)	(\$1,648.23)	(\$1,648.23)	(\$1,057.46)	(\$1,328.02)	(\$1,891.53)
UPLIFT	\$565.60	\$124.90	(\$0.06)	(\$0.06)	\$24,463.36	\$15,395.54	(\$0.01)
RESIDUALS	\$99.88	\$58.48	\$1,429.43	\$1,429.43	\$8.07	\$14.61	\$54.91
ANCILLARY SERVICES	(\$17.75)	(\$1,076.62)	\$615.01	\$615.01	(\$769.72)	(\$980.90)	(\$1,432.15)
TCC	(\$761.22)	(\$3.69)	(\$1,884.63)	(\$1,884.63)	\$0.00	(\$1.47)	\$0.00
	11	12	13	14	15	16	17
ENERGY	\$5,397.02	\$3,990.30	\$3,485.86	\$4,889.54	\$3,822.23	\$3,902.10	\$2,269.49
TRANSMISSION SERVICE	(\$1,629.24)	(\$1,114.61)	(\$1,096.00)	(\$1,600.46)	(\$1,960.01)	(\$1,436.52)	(\$1,568.86)
UPLIFT	(\$0.01)	\$12,980.52	\$332.55	\$161.10	(\$0.05)	(\$0.01)	\$0.00
RESIDUALS	(\$35.86)	\$23.67	\$40.56	\$123.02	\$80.74	\$157.61	(\$5.19)
ANCILLARY SERVICES	(\$1,224.07)	(\$805.59)	(\$808.61)	(\$471.25)	(\$1,440.99)	(\$1,056.72)	(\$1,186.28)
TCC	\$8.37	\$0.00	\$0.00	(\$717.69)	(\$26.97)	\$0.00	\$0.00
	18	19	20	21	22	23	24
ENERGY	\$2,560.83	\$2,560.83	\$6,856.93	\$8,472.93	\$5,049.23	\$3,244.19	\$2,495.69
TRANSMISSION SERVICE	(\$1,675.68)	(\$1,675.68)	(\$1,246.40)	(\$1,017.85)	(\$1,222.04)	(\$1,254.91)	(\$1,315.49)
UPLIFT	\$11,844.45	\$11,844.45	(\$0.01)	(\$0.01)	(\$0.01)	\$4,076.08	\$0.00
RESIDUALS	\$52.96	\$52.96	\$233.76	(\$897.53)	\$934.25	\$771.97	\$1,122.39
ANCILLARY SERVICES	(\$1,265.56)	(\$1,265.56)	(\$919.55)	(\$656.92)	(\$951.35)	(\$955.56)	(\$975.64)
TCC	\$0.00	\$0.00	\$0.00	(\$72.63)	\$0.00	\$0.00	\$0.00
	25	26	27	28	29	30	31
ENERGY	\$2,181.27	\$2,247.00	\$2,590.13	(\$481.14)	\$2,324.69	\$3,185.93	\$2,564.74
TRANSMISSION SERVICE	(\$1,053.57)	(\$1,060.30)	(\$1,065.66)	(\$1,257.18)	(\$941.63)	(\$1,146.99)	(\$1,331.60)
UPLIFT	(\$0.01)	\$0.01	(\$0.01)	\$0.01	\$0.00	\$0.02	\$0.00
RESIDUALS	\$121.14	\$205.25	\$193.75	\$2,814.10	\$187.45	\$299.71	\$59.73
ANCILLARY SERVICES	(\$791.34)	(\$808.74)	(\$806.09)	(\$949.80)	(\$697.58)	(\$883.94)	(\$1,008.78)
TCC	\$0.00	\$0.00	\$0.00	\$0.00	\$0.00	\$0.00	\$0.00



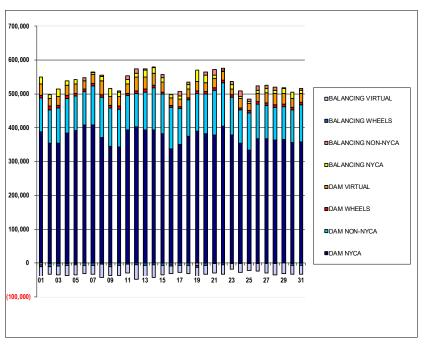
Initial Settlement - Market Supply Analysis

5 391,137 102,426 7,275 28,843 13,605 (1,917) (3,494)	6 408,940 98,688 7,083 24,953 (214) 8,923	7 407,570 117,199 6,833 26,173	1 388,100 99,810 7,159 33,492 22,032 (4,951) (6,359) (33,492) 8 371,058 120,070 6,833	2 354,834 98,696 10,508 22,949 10,675 (863) (9,822) (22,949) 9 344,427 113,734	3 354,162 104,371 8,508 25,759 21,219 (1,578) (6,798) (25,759) 10 342,763
391,137 102,426 7,275 28,843 13,605 (1,917) (3,494)	408,940 98,688 7,083 24,953 (214)	407,570 117,199 6,833 26,173	99,810 7,159 33,492 22,032 (4,951) (6,359) (33,492) 8 371,058 120,070	98,696 10,508 22,949 10,675 (863) (9,822) (22,949) 9 344,427	104,371 8,508 25,759 21,219 (1,578) (6,798) (25,759) 10
391,137 102,426 7,275 28,843 13,605 (1,917) (3,494)	408,940 98,688 7,083 24,953 (214)	407,570 117,199 6,833 26,173	7,159 33,492 22,032 (4,951) (6,359) (33,492) 8 371,058 120,070	10,508 22,949 10,675 (863) (9,822) (22,949) 9 344,427	8,508 25,759 21,219 (1,578) (6,798) (25,759) 10
391,137 102,426 7,275 28,843 13,605 (1,917) (3,494)	408,940 98,688 7,083 24,953 (214)	407,570 117,199 6,833 26,173	33,492 22,032 (4,951) (6,359) (33,492) 8 371,058 120,070	22,949 10,675 (863) (9,822) (22,949) 9 344,427	25,759 21,219 (1,578) (6,798) (25,759) 10
391,137 102,426 7,275 28,843 13,605 (1,917) (3,494)	408,940 98,688 7,083 24,953 (214)	407,570 117,199 6,833 26,173	22,032 (4,951) (6,359) (33,492) 8 371,058 120,070	10,675 (863) (9,822) (22,949) 9 344,427	21,219 (1,578) (6,798) (25,759) 10
391,137 102,426 7,275 28,843 13,605 (1,917) (3,494)	408,940 98,688 7,083 24,953 (214)	407,570 117,199 6,833 26,173	(4,951) (6,359) (33,492) 8 371,058 120,070	(863) (9,822) (22,949) 9 344,427	(1,578) (6,798) (25,759) 10
391,137 102,426 7,275 28,843 13,605 (1,917) (3,494)	408,940 98,688 7,083 24,953 (214)	407,570 117,199 6,833 26,173	(6,359) (33,492) 8 371,058 120,070	(9,822) (22,949) 9 344,427	(6,798) (25,759) 10
391,137 102,426 7,275 28,843 13,605 (1,917) (3,494)	408,940 98,688 7,083 24,953 (214)	407,570 117,199 6,833 26,173	(33,492) 8 371,058 120,070	(22,949) 9 344,427	(25,759) 10
391,137 102,426 7,275 28,843 13,605 (1,917) (3,494)	408,940 98,688 7,083 24,953 (214)	407,570 117,199 6,833 26,173	8 371,058 120,070	9 344,427	10
391,137 102,426 7,275 28,843 13,605 (1,917) (3,494)	408,940 98,688 7,083 24,953 (214)	407,570 117,199 6,833 26,173	371,058 120,070	344,427	
102,426 7,275 28,843 13,605 (1,917) (3,494)	98,688 7,083 24,953 (214)	117,199 6,833 26,173	120,070	rananananinanananan	342.763
7,275 28,843 13,605 (1,917) (3,494)	7,083 24,953 (214)	6,833 26,173	·	113.734	
28,843 13,605 (1,917) (3,494)	24,953 (214)	26,173	6,833		113,052
13,605 (1,917) (3,494)	(214)			7,345	8,133
(1,917) (3,494)			39,910	27,011	29,086
(3,494)	8,923	4,681	13,541	23,856	12,644
(3,494)	****************	310	3,608	(3,485)	2.876
	(6,908)	(6,833)	(2,933)	(7,078)	(7,373)
(28,843)	(24.953)	(26,173)	(39,910)	(27,011)	(29.086)
12	13	14	15	16	17
403.083	393,639	393,812	381.983	336.929	350,826
98.188	111,446	124.532	117.281	123.335	105,772
7.258	9.368	6.933	6.408	6.408	6.408
42,134	36,137	36,320	29,262	22.361	21,558
9,671	19,556	15.817	13,292	8,000	8,472
13.775	3.016	2.225	9,404	(2.867)	13.401
(5,006)	(7.416)	(5,467)	(6, 141)	(6,408)	(6,408)
(42,134)	(36,137)	(36,320)	(29,262)	(22,361)	(21,558)
19	20	21	22	23	24
389.022	381.453	379.393	404.008	378.411	354.195
112.951	117.394	131.373	128.388	111.489	98.315
6.908	7.985	7.523	8.027	7.008	7.008
27,965	27,075	28.128	26,975	18,230	26,695
32.637	21.845	9.787	3,627	12,131	5,839
(6.531)	8.061	15.466	5,498	10.367	15.991
(6,489)	(6,926)	(1,065)	(5,648)	(600)	(600)
(27,965)	(27,075)	(28,128)	(26,975)	(18,230)	(26,695)
26	27	28	29	30	31
366.860	367.822	364.270	365.094		358.519
	98 831	96 611	97 377		108.858
103.746	****************	***********	**********	*********	8,486
103,746 7.008	29.066	33.746	31,454	26.328	24.979
103,746 7,008 23,277			·		10.452
7,008 23,277		************		********	5,875
7,008 23,277 8,911					(7,886)
7,008 23,277 8,911 14,444					(24,979)
_	103,746 7,008 23,277 8,911	103,746 98,831 7,008 7,008 23,277 29,066 8,911 14,302 14,444 8,652 (600) (600)	103,746 98,831 96,611 7,008 7,008 7,008 23,277 29,066 33,746 8,911 14,302 9,590 14,444 8,652 9,662 (600) (600) (600)	103,746 98,831 96,611 97,377 7,008 7,008 7,008 7,008 23,277 29,066 33,746 31,454 8,911 14,302 9,590 16,162 14,444 8,652 9,662 1,964 (600) (600) (460)	103,746 98,831 96,611 97,377 96,426 7,008 7,008 7,008 7,008 7,008 23,277 29,066 33,746 31,454 26,328 8,911 14,302 9,590 16,162 18,313 14,444 8,662 9,662 1,964 (1,005)



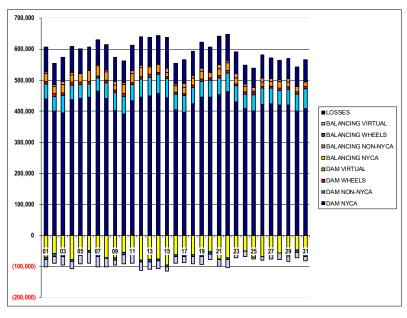
4-Month Settlement Adjustment – Market Supply Analysis

	MONDAY	TUESDAY	WEDNESDAY	THURSDAY	FRIDAY	SATURDAY	SUNDAY
					1	2	3
DAM NYCA					388,100	354,834	354,162
DAM NON-NYCA					99,810	98,696	104,371
DAM WHEELS					7,159	10,508	8,508
DAM VIRTUAL	~~~				33,492	22,949	25,759
BALANCING NYCA					22,056	10,690	21,220
BALANCING NON-NYCA					(4,951)	(863)	(1,578)
BALANCING WHEELS	***				(6,359)	(9,822)	(6,798)
BALANCING VIRTUAL					(33,492)	(22,949)	(25,759)
	4	5	6	7	8	9	10
DAM NYCA	384,223	391,137	408,940	407,570	371,058	344,427	342,763
DAM NON-NYCA	101,645	102,426	98,688	117,199	120,070	113,734	113,052
DAM WHEELS	10,877	7,275	7,083	6,833	6,833	7,345	8,133
DAM VIRTUAL	28,569	28,843	24,953	26,173	39,910	27,011	29,086
BALANCING NYCA	14,077	13,722	(132)	4,883	13,707	24,018	12,775
BALANCING NON-NYCA	(1,208)	(1,917)	8,923	310	3,608	(3,485)	2,876
BALANCING WHEELS	(6,370)	(3,494)	(6,908)	(6,833)	(2,933)	(7,078)	(7,373)
BALANCING VIRTUAL	(28,569)	(28,843)	(24,953)	(26,173)	(39,910)	(27,011)	(29,086)
	11	12	13	14	15	16	17
DAM NYCA	392,794	403,083	393,639	393,812	381,983	336,929	350,826
DAM NON-NYCA	102,502	98,188	111,446	124,532	117,281	123,335	105,772
DAM WHEELS	6,783	7,258	9,368	6,933	6,408	6,408	6,408
DAM VIRTUAL	27,418	42,134	36,137	36,320	29,262	22,361	21,558
BALANCING NYCA	13,793	9,863	19,696	15,993	13,468	8,192	8,586
BALANCING NON-NYCA	11,117	13,775	3,016	2,225	9,404	(2,867)	13,401
BALANCING WHEELS	(2,740)	(5,006)	(7,416)	(5,467)	(6,141)	(6,408)	(6,408)
BALANCING VIRTUAL	(27,418)	(42,134)	(36,137)	(36,320)	(29,262)	(22,361)	(21,558)
	18	19	20	21	22	23	24
DAM NYCA	375,389	389,022	381,453	379,393	404,008	378,411	354,195
DAM NON-NYCA	107,328	112,951	117,394	131,373	128,388	111,489	98,315
DAM WHEELS	6,408	6,908	7,985	7,523	8,027	7,008	7,008
DAM VIRTUAL	25,342	27,965	27,075	28,128	26,975	18,230	26,695
BALANCING NYCA	13,646	33,675	22,011	10,017	3,833	12,271	5,984
BALANCING NON-NYCA	6,102	(6,531)	8,061	15,466	5,498	10,367	15,991
BALANCING WHEELS	(6,408)	(6,489)	(6,926)	(1,065)	(5,648)	(600)	(600)
BALANCING VIRTUAL	(25,342)	(27,965)	(27,075)	(28, 128)	(26,975)	(18,230)	(26,695)
	25	26	27	28	29	30	31
DAM NYCA	334,159	366,860	367,822	364,270	365,094	356,198	358,519
DAM NON-NYCA	110,076	103,746	98,831	96,611	97,377	96,426	108,858
DAM WHEELS	7,008	7,008	7,008	7,008	7,008	7,008	8,486
DAM VIRTUAL	20,878	23,277	29,066	33,746	31,454	26,328	24,979
BALANCING NYCA	5,079	9,034	14,420	9,687	16,277	18,428	10,542
BALANCING NON-NYCA	7,785	14,444	8,652	9,662	1,964	(1,005)	5,875
BALANCING WHEELS	(600)	(600)	(600)	(600)	(460)	(6,230)	(7,886)
BALANCING VIRTUAL	(20,878)	(23,277)	(29,066)	(33,746)	(31,454)	(26.328)	(24.979)



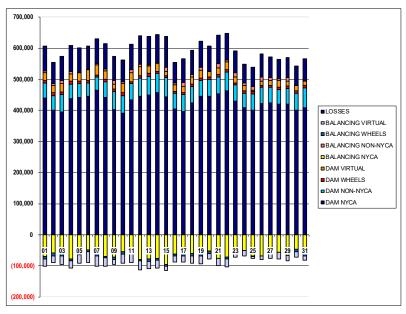
Initial Settlement - Market Withdrawals Analysis

	MONDAY	TUESDAY	WEDNESDAY	THURSDAY	FRIDAY	SATURDAY	SUNDAY
			•	•	1	2	3
DAM NYCA					439,492	400,984	395,776
DAM NON-NYCA					49,369	46,030	54,713
DAM WHEELS					7,159	10,508	8,508
DAM VIRTUAL					24,469	23,133	27,067
BALANCING NYCA					(70,469)	(57,376)	(60,824)
BALANCING NON-NYCA	~				6,606	5,897	9,546
BALANCING WHEELS					(6,359)	(9,822)	(6,798)
BALANCING VIRTUAL					(24,469)	(23, 133)	(27,067)
UFE/LOSSES					79,993	67,807	78,962
	4	5	6	7	8	9	10
DAM NYCA	436,833	442,023	445,010	464,195	441,087	401,786	391,675
DAM NON-NYCA	47,024	44,761	43,682	42,727	51,552	58,754	56,627
DAM WHEELS	10,877	7,275	7,083	6,833	6,833	7,345	8,133
DAM VIRTUAL	22,156	27,494	35,548	33,180	27,835	15,970	29,337
BALANCING NYCA	(78,210)	(60,595)	(47,857)	(60,736)	(71,074)	(72,597)	(54,272)
BALANCING NON-NYCA	8,435	384	1,135	4,297	5,038	11,866	6,612
BALANCING WHEELS	(6,370)	(3,494)	(6,908)	(6,833)	(2,933)	(7,078)	(7,373)
BALANCING VIRTUAL	(22,156)	(27,494)	(35,548)	(33,180)	(27,835)	(15,970)	(29,337)
UFE/LOSSES	84,523	78,678	74,368	79,277	81,674	78,723	70,693
	11	12	13	14	15	16	17
DAM NYCA	433,800	444,629	448,455	456,519	443,261	405,610	397,639
DAM NON-NYCA	51.872	59,954	60.880	62,419	61.933	49.947	52.969
DAM WHEELS	6,783	7,258	9.368	6.933	6.408	6,408	6,408
DAM VIRTUAL	28.837	28,921	23.428	25,486	14.152	19.981	19.820
BALANCING NYCA	(57,281)	(79,669)	(77,564)	(75,692)	(95,070)	(62,162)	(62,037)
BALANCING NON-NYCA	9.235	7.028	4.334	2,494	13,478	5,540	12.458
BALANCING WHEELS	(2,740)	(5,006)	(7,416)	(5,467)	(6,141)	(6,408)	(6,408)
BALANCING VIRTUAL	(28.837)	(28.921)	(23,428)	(25,486)	(14,152)	(19.981)	(19.820)
UFE/LOSSES	82,395	92,775	91,552	90,645	98.359	66,462	77,441
	18	19	20	21	22	23	24
DAM NYCA	425,018	444.809	445,853	453,332	462.406	429,464	407,576
DAM NON-NYCA	52,281	51.620	54.209	54.012	60.358	52.746	47.976
DAM WHEELS	6.408	6,908	7.985	7.523	8.027	7.008	7.008
DAM VIRTUAL	23.914	25.570	18.085	22.490	26.097	18.155	17,295
BALANCING NYCA	(61,352)	(61,449)	(52,766)	(75.951)	(71,889)	(52,994)	(50,259)
BALANCING NON-NYCA	7,486	9,186	(1)	12,254	5,864	13,846	9,349
BALANCING WHEELS	(6,408)	(6.489)	(6.926)	(1.065)	(5.648)	(600)	(600)
BALANCING VIRTUAL	(23,914)	(25,570)	(18,085)	(22,490)	(26,097)	(18,155)	(17,295)
UFE/LOSSES	78.906	83.914	81.457	92.372	84.783	69,336	59.698
	25	26	27	28	29	30	31
DAM NYCA	399.932	423.061	423.609	420.280	420.557	400.593	407.843
DAM NON-NYCA	53,202	50,999	50.472	47.409	50.401	54,803	64.160
DAM WHEELS	7,008	7,008	7,008	7,008	7,008	7,008	8,486
DAM VIRTUAL	5.744	12.453	14.972	20.404	16.767	17.755	14.434
BALANCING NYCA	(69.062)	(67.433)	(60.078)	(55.928)	(66,437)	(47.362)	(57,489)
BALANCING NON-NYCA	10.439	15,101	9.009	7.767	10,359	1.317	(2,803)
BALANCING WHEELS	(600)	(600)	(600)	(600)	(460)	(6,230)	(7,886)
BALANCING VIRTUAL	(5.744)	(12.453)	(14.972)	(20.404)	(16.767)	(17.755)	(14,434)
D. D OHTO THE TOAL	(0,177)	(12,700)	(17,512)	(20,707)	(10,707)	(17,700)	(דטד,דו)



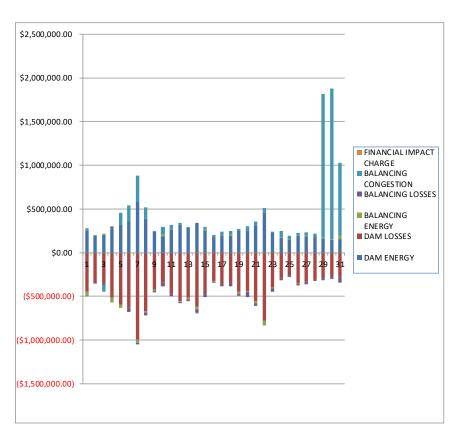
4-Month Settlement Adjustment – Market Withdrawals Analysis

MONDAY	TUESDAY	WEDNESDAY	THURSDAY	FRIDAY	SATURDAY	SUNDAY
				1	2	3
				439,492	400,984	395,776
1				49,369	46,030	54,713
1				7,159	10,508	8,508
7				24,469	23,133	27,067
1				(70,445)	(57,359)	(60,822)
1				6,606	5,897	9,546
1				(6,359)	(9,822)	(6,798)
7				(24,469)	(23, 133)	(27,067)
1				79,993	67,806	78,960
4	5	6	7	8	9	10
436,833	442,023	445,010	464,195	441,087	401,786	391,675
47,024	44,761	43,682	42,727	51,552	58,754	56,627
10,877	7,275	7,083	6,833	6,833	7,345	8,133
22,156	27,494	35,548	33,180	27,835	15,970	29,337
(78,079)	(60,478)	(47,811)	(60,534)	(70,905)	(72,434)	(54,142)
8,435	384	1,135	4,297	5,038	11,866	6,612
(6,370)	(3,494)	(6,908)	(6,833)	(2,933)	(7,078)	(7,373)
inima		~~~~			~~~~	(29,337)
						70.694
11	12	13	14	15	16	17
	444.629		456.519			397,639
						52,969
						6,408
						19,820
		~~~~~~~~~~~~~~~~~~~~~~~~~~~~~~~~~~~~~~~	~~~~		~~~~	(61,922)
						12,458
	,,,,,,,,,,,,,,,,,,,,,,,,,,,,,,,,,,,,,,,		****************	***********		(6,408)
						(19.820)
						77,440
- ' ' ' ' ' '						24
						407.576
	ananananananananananananananananananan		ununununinunununun	· · · · · · · · · · · · · · · · · · ·	ananananananananana	47.976
						7,008
						17,295
						(50,156)
						9,349
						(600)
						(17,295)
	,,,,,,,,,,,,,,,,,,,,,,,,,,,,,,,,,,,,,,,		.,,,,,,,,,,,,,,,,,,,,,,,,,,,,,,,,,,,,,,		,,,,,,,,,,,,,,,,,,,,,,,,,,,,,,,,,,,,,,,	59.740
			,,,,,,			31
						407.843
						64,160
						8,486
		*****************	**********			14,434
						(57,399)
						(2,803)
(600)	(600)	9,009	(600)	(460)	(6,230)	(7,886)
(5,744)	(12,453)	(14,972)	(20,404)	(16,767)	(17,755)	(14,434)
	4 436,833 47,024 10,877 22,156 (78,079) 8,435 (6,370) (22,156) 84,524 11 433,800 51,872 6,783 28,837 (57,096) 9,235 (2,740) (28,837) 82,395 18 425,018 65,408 23,914 (61,228) 6,408 (23,914) 78,907 25 399,932 53,202 7,008 5,744 (68,938) 10,439	4 5 436,833 442,023 47,024 44,761 10,877 7,275 22,156 27,494 (78,079) (60,478) 8,435 384 (6,370) (3,494) (22,156) (27,494) 84,524 78,679 11 12 433,800 444,629 51,872 59,954 6,783 7,258 28,837 28,921 (57,096) (79,476) 9,235 7,028 (2,740) (6,006) (28,837) (28,921) 82,395 92,774 18 19 425,018 444,809 52,281 51,620 6,408 6,908 23,914 25,570 (61,228) (60,988) 7,486 9,186 (6,408) (6,489) (23,914) (25,570) 78,907 84,490 25 26 399,932 423,061 53,202 50,999 7,008 7,008 5,744 12,453 (68,938) (67,319) 10,439 15,101	4 5 6 436,833 442,023 445,010 47,024 44,761 43,682 10,877 7,275 7,083 22,156 27,494 35,548 (78,079) 60,478) (47,811) 8,435 384 1,135 (6,370) (3,494) (6,908) (22,156) (27,494) (35,548) 84,524 78,679 74,403 11 12 13 433,800 444,629 448,455 15,1872 59,954 60,880 6,783 7,258 9,368 6,783 7,258 9,368 16,783 7,258 9,368 (27,494) (5,066) (7,424) 9,235 7,028 4,334 (27,40) (5,006) (7,416) (72,424) 9,235 7,028 4,334 (27,40) (5,006) (7,416) (28,837) (28,921) (23,428) 82,395 92,774 91,553 18 19 20 425,018 444,809 445,853 15,2281 51,620 54,209 6,408 6,908 7,985 23,914 25,570 18,085 (61,228) (60,988) (52,601) 7,486 9,186 (1) (64,408) (6,489) (6,926) (23,914) (25,570) (18,085) 7,486 9,186 (1) (64,408) (6,499) (6,926) (23,914) (25,570) (18,085) 7,997 84,490 81,458 25 26 27 399,932 423,061 423,609 53,202 50,999 50,472 7,008 7,008 7,008 5,744 12,453 14,972 (68,938) (67,319) (59,968)	4 5 6 7 436,833 442,023 445,010 464,195 47,024 44,761 43,682 42,727 10,877 7,275 7,083 6,833 22,156 27,494 35,548 33,180 (76,079) (60,475) (47,811) (60,534) 8,435 384 1,135 4,297 (6,370) (3,494) (6,908) (6,833) (22,156) (27,494) (35,548) (33,180) 84,524 78,679 74,403 79,278 111 12 13 14 433,800 444,629 448,455 456,519 51,872 59,954 60,880 62,419 6,783 7,258 9,368 6,933 28,837 28,921 23,428 25,486 (57,096) (79,476) (77,424) (75,517) 9,235 7,028 4,334 2,494 (2,740) (5,006) (7,416) (5,467) (28,837) (28,921) (23,428) (25,486) 82,395 92,774 91,553 90,646 18 19 20 21 425,018 444,809 445,853 453,332 45,281 51,620 54,209 54,012 6,408 6,908 7,985 7,523 23,914 25,570 18,085 22,490 (61,228) (60,988) (6,226) (7,5678) (62,28) (69,988) (6,205) (7,5678) (61,228) (69,988) (6,205) (10,055) (23,914) (25,570) (18,085) (22,490) 7,486 9,186 (1) 12,254 (6,408) (6,489) (6,925) (1,055) (23,914) (25,570) (18,085) (22,490) 7,486 9,186 (1) 12,254 (6,408) (6,489) (6,925) (1,055) (23,914) (25,570) (18,085) (22,490) 7,907 84,490 81,458 92,330 420,280 7,008 7,008 7,008 7,008 5,744 12,453 14,972 20,404 (68,938) (67,319) (59,968) (55,943) 10,439 15,101 9,009 7,767	1	1   2   439,492   400,984   49,399   46,030   7,159   10,508   24,469   23,133   (70,445)   (63,359)   (9,822)   (63,359)   (9,822)   (24,469)   (23,133)   79,993   67,806   5,897   (63,359)   (9,822)   (24,469)   (23,133)   79,993   67,806   47,024   44,761   43,682   42,727   51,552   58,754   10,877   7,275   7,083   6,833   6,833   7,345   22,156   27,494   35,548   33,180   27,835   15,970   (76,079)   (60,478)   (47,811)   (60,534)   (70,905)   (72,434)   8,435   334   1,135   4,297   5,038   11,866   (6,370)   (3,494)   (6,508)   (6,833)   (22,2156)   (27,494)   (35,548)   (33,180)   (27,835)   (15,570)   84,524   78,679   74,403   79,278   81,672   78,722   111   12   13   14   15   16   433,800   444,629   444,555   456,519   443,261   405,610   51,872   59,954   60,880   62,419   61,933   49,947   6,783   7,258   9,368   6,933   6,408   6,408   6,408   28,837   28,921   23,428   25,486   14,152   19,981   (57,096)   (79,476)   (77,424)   (75,517)   (94,897)   (69,087)   (27,434)   (27,434)   (27,435)   (27,434)   (27,435)   (27,434)   (27,434)   (27,434)   (27,434)   (27,434)   (27,434)   (27,434)   (27,434)   (27,434)   (27,434)   (27,434)   (27,434)   (27,434)   (27,434)   (27,434)   (27,434)   (27,434)   (27,434)   (27,434)   (27,434)   (27,434)   (27,434)   (27,434)   (27,434)   (27,434)   (27,434)   (27,434)   (27,434)   (27,434)   (27,434)   (27,434)   (27,434)   (27,434)   (27,434)   (27,434)   (27,434)   (27,434)   (27,434)   (27,434)   (27,434)   (27,434)   (27,434)   (27,434)   (27,434)   (27,434)   (27,434)   (27,434)   (27,434)   (27,434)   (27,434)   (27,434)   (27,434)   (27,434)   (27,434)   (27,434)   (27,434)   (27,434)   (27,434)   (27,434)   (27,434)   (27,434)   (27,434)   (27,434)   (27,434)   (27,434)   (27,434)   (27,434)   (27,434)   (27,434)   (27,434)   (27,434)   (27,434)   (27,434)   (27,434)   (27,434)   (27,434)   (27,434)   (27,434)   (27,434)   (27,434)   (27,434)   (27,434)   (27,434)   (27,434)   (27,434)   (27,434)   (27,434)   (27,434)   (27,434)   (27,434)   (27,



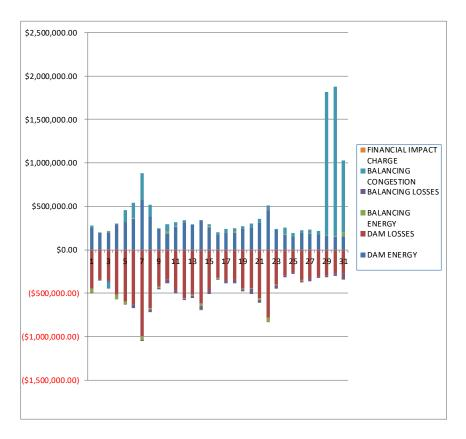
# Initial Settlement – Market Residuals Analysis

	MONDAY	TUESDAY	WEDNESDAY	THURSDAY	FRIDAY	SATURDAY	SUNDAY
					1	2	3
DAM ENERGY					\$254,322.52	\$194,295.64	\$199,914.72
DAM LOSSES					(\$444,173.56)	(\$343,742.09)	(\$356,229.40)
BALANCING ENERGY					(\$48,044.64)	\$9,927.58	\$14,892.73
BALANCING LOSSES					(\$4,422.83)	(\$5,991.99)	(\$16,164.49)
BALANCING CONGESTION					\$23,540.42	(\$1,109.09)	(\$72,457.38)
FINACIAL IMPACT CHARGE					\$0.00	\$0.00	\$0.00
	4	5	6	7	8	9	10
DAM ENERGY	\$281,925.25	\$318,111.37	\$359,434.00	\$579,125.36	\$385,907.07	\$237,758.72	\$189,667.83
DAM LOSSES	(\$518,006.82)	(\$595,651.93)	(\$624,976.58)	(\$993,865.09)	(\$674,136.49)	(\$424,257.91)	(\$337,334.24)
BALANCING ENERGY	(\$51,217.89)	(\$39,722.24)	(\$84.66)	(\$39,080.89)	(\$14,928.95)	(\$12,807.52)	\$19,623.48
BALANCING LOSSES	\$11,748.14	\$254.15	(\$50,208.00)	(\$15,400.78)	(\$26,339.45)	(\$20,008.97)	(\$50,367.86)
BALANCING CONGESTION	\$1,517.91	\$134,958.52	\$179,624.74	\$300,868.99	\$130,505.40	\$1,315.44	\$82,528.17
FINACIAL IMPACT CHARGE	\$0.00	\$0.00	\$0.00	\$0.00	\$0.00	\$0.00	\$0.00
	11	12	13	14	15	16	17
DAM ENERGY	\$263,674.81	\$316,579.28	\$288,213.09	\$339,691.68	\$252,665.97	\$181,111.45	\$195,729.02
DAM LOSSES	(\$468,312.38)	(\$555,524.64)	(\$515,774.31)	(\$617,451.92)	(\$460,256.01)	(\$325,769.83)	(\$356,099.86)
BALANCING ENERGY	\$6,551.59	(\$4,877.71)	(\$14,268.23)	(\$33,711.52)	\$21,407.34	(\$13,110.09)	(\$785.58)
BALANCING LOSSES	(\$30,552.09)	(\$20,902.77)	(\$26,949.31)	(\$32,170.67)	(\$45,890.48)	(\$2,409.54)	(\$28,499.97)
BALANCING CONGESTION	\$47,781.98	\$27,557.52	\$3,745.53	(\$6,441.99)	\$22,258.77	\$22,274.31	\$44,996.54
FINACIAL IMPACT CHARGE	\$0.00	\$0.00	\$0.00	(\$8.16)	\$0.00	\$0.00	\$0.00
	18	19	20	21	22	23	24
DAM ENERGY	\$195,103.79	\$247,932.06	\$252,544.50	\$307,049.44	\$443,818.74	\$232,154.84	\$168,507.35
DAM LOSSES	(\$349,643.40)	(\$447,018.89)	(\$442,219.01)	(\$555,734.03)	(\$780,945.12)	(\$404,240.21)	(\$292,031.76)
BALANCING ENERGY	\$12,691.71	(\$22,701.81)	(\$3,994.31)	(\$24,622.63)	(\$53,574.02)	(\$3,532.87)	\$8,413.13
BALANCING LOSSES	(\$35,992.56)	(\$26,167.65)	(\$60,857.99)	(\$31,164.66)	\$12,056.92	(\$40,539.28)	(\$27,464.08)
BALANCING CONGESTION	\$40,890.92	\$26,960.97	\$49,792.80	\$51,816.06	\$52,544.24	\$2,340.19	\$74,247.87
FINACIAL IMPACT CHARGE	\$0.00	\$0.00	\$0.00	\$0.00	\$0.00	\$0.00	\$0.00
	25	26	27	28	29	30	31
DAM ENERGY	\$146,329.71	\$194,877.90	\$190,092.83	\$177,130.76	\$162,907.30	\$147,459.39	\$158,716.27
DAM LOSSES	(\$262,988.35)	(\$345,507.58)	(\$334,935.31)	(\$306,613.05)	(\$291,003.08)	(\$267,830.91)	(\$277,537.30)
BALANCING ENERGY	\$4,578.53	(\$6,138.48)	\$5,410.79	\$836.68	\$11,333.02	\$10,872.63	\$43,554.07
BALANCING LOSSES	(\$17,532.70)	(\$20,505.89)	(\$26,333.22)	(\$20,153.01)	(\$25,089.70)	(\$31,587.86)	(\$59,196.93)
BALANCING CONGESTION	\$42,336.50	\$32,382.36	\$33,764.48	\$39,007.32	\$1,642,234.17	\$1,721,318.27	\$829,237.11
FINACIAL IMPACT CHARGE	\$0.00	(\$504.26)	\$0.00	\$0.00	\$0.00	\$0.00	(\$128.02)



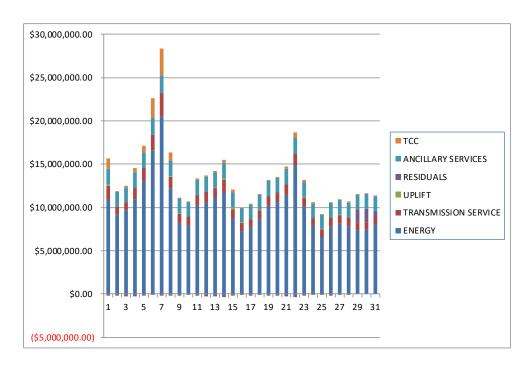
# 4-Month Settlement Adjustment – Market Residuals Analysis

	MONDAY	TUESDAY	WEDNESDAY	THURSDAY	FRIDAY	SATURDAY	SUNDAY
					1	2	3
DAM ENERGY					\$254,322.52	\$194,295.64	\$199,914.72
DAM LOSSES					(\$444,173.55)	(\$343,742.10)	(\$356,229.41)
BALANCING ENERGY					(\$48,310.55)	\$9,893.16	\$14,858.47
BALANCING LOSSES					(\$4,385.28)	(\$5,962.17)	(\$16,157.32)
BALANCING CONGESTION					\$24,438.71	(\$1,108.71)	(\$72,448.15)
FINACIAL IMPACT CHARGE					\$0.00	\$0.00	\$0.00
	4	5	6	7	8	9	10
DAM ENERGY	\$281,925.25	\$318,111.37	\$359,433.99	\$579,125.36	\$385,907.07	\$237,758.72	\$189,667.83
DAM LOSSES	(\$518,006.82)	(\$595,651.94)	(\$624,976.57)	(\$993,865.09)	(\$674,136.49)	(\$424,257.91)	(\$337,334.24)
BALANCING ENERGY	(\$51,176.04)	(\$39,703.26)	\$1,247.66	(\$39,003.08)	(\$14,996.31)	(\$12,842.26)	\$19,661.54
BALANCING LOSSES	\$11,813.03	\$314.89	(\$50,122.93)	(\$15,454.96)	(\$26,267.38)	(\$19,946.43)	(\$50,338.27)
BALANCING CONGESTION	\$1,511.05	\$134,937.29	\$179,636.78	\$300,792.95	\$130,508.76	\$1,302.25	\$82,515.43
FINACIAL IMPACT CHARGE	\$0.00	\$0.00	\$0.00	\$0.00	\$0.00	\$0.00	\$0.00
	11	12	13	14	15	16	17
DAM ENERGY	\$263,674.82	\$316,579.28	\$288,213.08	\$339,691.68	\$252,665.98	\$181,111.45	\$195,729.01
DAM LOSSES	(\$468,312.38)	(\$555,524.63)	(\$515,774.31)	(\$617,451.91)	(\$460,256.01)	(\$325,769.83)	(\$356,099.86)
BALANCING ENERGY	\$6,546.81	(\$4,895.12)	(\$14,258.03)	(\$33,648.98)	\$21,457.03	(\$13,019.81)	(\$810.13)
BALANCING LOSSES	(\$30,581.93)	(\$20,851.61)	(\$26,893.23)	(\$32,059.50)	(\$45,850.61)	(\$2,334.67)	(\$28,480.72)
BALANCING CONGESTION	\$47,780.73	\$27,547.43	\$3,719.82	(\$6,492.65)	\$22,249.94	\$22,266.77	\$44,996.66
FINACIAL IMPACT CHARGE	\$0.00	\$0.00	\$0.00	(\$8.20)	\$0.00	\$0.00	\$0.00
	18	19	20	21	22	23	24
DAM ENERGY	\$195,103.78	\$247,932.06	\$252,544.50	\$307,049.44	\$443,818.74	\$232,154.83	\$168,507.34
DAM LOSSES	(\$349,643.41)	(\$447,018.88)	(\$442,219.01)	(\$555,734.03)	(\$780,945.12)	(\$404,240.21)	(\$292,031.76)
BALANCING ENERGY	\$12,725.26	(\$4,937.09)	(\$3,901.45)	(\$25,715.23)	(\$52,744.64)	(\$2,782.25)	\$9,523.35
BALANCING LOSSES	(\$35,973.16)	(\$25,267.45)	(\$60,717.19)	(\$31,120.25)	\$12,161.36	(\$40,516.71)	(\$27,451.90)
BALANCING CONGESTION	\$40,890.95	\$26,959.03	\$49,792.90	\$51,966.72	\$52,544.67	\$2,338.98	\$74,247.87
FINACIAL IMPACT CHARGE	\$0.00	\$0.00	\$0.00	\$0.00	\$0.00	\$0.00	\$0.00
	25	26	27	28	29	30	31
DAM ENERGY	\$146,329.72	\$194,877.91	\$190,092.83	\$177,130.75	\$162,907.31	\$147,459.39	\$158,716.27
DAM LOSSES	(\$262,988.35)	(\$345,507.58)	(\$334,935.31)	(\$306,613.05)	(\$291,003.08)	(\$267,830.91)	(\$277,537.30)
BALANCING ENERGY	\$4,665.33	(\$5,938.74)	\$5,592.79	\$3,553.71	\$11,509.66	\$11,157.52	\$43,588.16
BALANCING LOSSES	(\$17,498.37)	(\$20,478.13)	(\$26,321.20)	(\$20,055.81)	(\$25,078.82)	(\$31,572.28)	(\$59,170.86)
BALANCING CONGESTION	\$42,336.50	\$32,360.08	\$33,764.21	\$39,007.20	\$1,642,234.09	\$1,721,317.51	\$829,236.79
FINACIAL IMPACT CHARGE	\$0.00	(\$504.24)	\$0.00	\$0.00	\$0.00	\$0.00	(\$128.13)



# Initial Settlement - Market Costs Analysis

	MONDAY	TUESDAY	WEDNESDAY	THURSDAY	FRIDAY	SATURDAY	SUNDAY
		-			1	2	3
ENERGY					\$10,876,412.72	\$9,180,504.45	\$9,642,228.57
TRANSMISSION SERVICE					\$1,615,101.11	\$878,578.22	\$956,806.62
UPLIFT					\$204,386.65	\$35,498.55	\$35,851.87
RESIDUALS					(\$218,778.09)	(\$146,619.95)	(\$230,043.82)
ANCILLARY SERVICES	1				\$1,775,231.91	\$1,696,987.81	\$1,690,202.21
TCC	1				\$1,171,992.59	\$15,791.86	\$170,022.43
	4	5	6	7	8	9	10
ENERGY	\$10,917,118.19	\$13,136,042.36	\$16,591,681.92	\$20,490,518.57	\$12,117,239.06	\$8,254,543.69	\$7,906,769.92
TRANSMISSION SERVICE	\$1,342,693.04	\$1,430,490.51	\$1,800,359.67	\$2,722,777.48	\$1,451,085.13	\$1,008,494.77	\$985,684.25
UPLIFT	\$25,705.81	\$17,654.93	\$36,522.65	\$26,080.02	\$27,257.31	\$40,254.70	\$19,379.13
RESIDUALS	(\$274,033.41)	(\$182,050.13)	(\$136,210.50)	(\$168,352.41)	(\$198,992.42)	(\$218,000.24)	(\$95,882.62)
ANCILLARY SERVICES	\$1,749,117.02	\$1,796,174.32	\$1,947,584.28	\$2,072,215.00	\$1,788,341.59	\$1,703,990.25	\$1,664,279.73
TCC	\$543,032.93	\$745,707.36	\$2,224,158.06	\$3,064,897.16	\$994,314.17	\$160,085.12	\$85,316.98
	11	12	13	14	15	16	17
ENERGY	\$10,243,310.22	\$10,565,777.99	\$11,071,400.61	\$11,747,521.26	\$8,719,255.57	\$7,313,872.40	\$7,728,151.21
TRANSMISSION SERVICE	\$1,160,550.76	\$1,230,640.44	\$1,154,743.04	\$1,456,702.49	\$1,022,506.23	\$908,799.58	\$927,653.15
UPLIFT	\$10,124.73	\$408.77	\$69,541.25	\$154,844.49	\$252,458.02	\$35,272.83	\$18,842.71
RESIDUALS	(\$180,856.09)	(\$237,168.32)	(\$265,033.23)	(\$350,092.58)	(\$209,814.41)	(\$137,903.70)	(\$144,659.85)
ANCILLARY SERVICES	\$1,757,418.30	\$1,736,293.26	\$1,784,596.16	\$1,792,178.55	\$1,715,231.60	\$1,683,553.47	\$1,688,691.30
TCC	\$165,844.75	\$188,869.00	\$113,647.72	\$342,775.37	\$389,869.51	\$53,190.40	\$71,016.76
	18	19	20	21	22	23	24
ENERGY	\$8,710,694.55	\$10,215,294.72	\$10,629,919.69	\$11,511,272.77	\$14,880,557.42	\$10,080,605.33	\$7,837,899.73
TRANSMISSION SERVICE	\$986,455.85	\$1,089,753.36	\$1,060,391.12	\$1,160,149.77	\$1,324,834.06	\$1,077,888.30	\$914,151.37
UPLIFT	\$21,844.61	\$13,974.54	\$17,484.17	\$12,115.96	\$14,431.91	\$33,740.26	\$8,459.63
RESIDUALS	(\$136,949.54)	(\$220,995.32)	(\$204,734.01)	(\$252,655.82)	(\$326,099.24)	(\$213,817.33)	(\$68,327.49)
ANCILLARY SERVICES	\$1,722,002.45	\$1,753,160.55	\$1,756,934.18	\$1,782,005.77	\$1,887,881.37	\$1,759,195.33	\$1,713,006.80
TCC	\$119,278.93	\$104,901.33	\$74,923.12	\$282,406.39	\$565,458.11	\$236,219.21	\$102,097.12
	25	26	27	28	29	30	31
ENERGY	\$6,597,393.78	\$7,818,603.90	\$8,166,019.52	\$7,789,002.79	\$7,384,367.27	\$7,415,396.82	\$8,042,479.59
TRANSMISSION SERVICE	\$874,603.91	\$979,369.06	\$941,864.88	\$995,730.86	\$882,993.96	\$882,714.55	\$863,338.75
UPLIFT	\$15,277.86	\$9,667.99	\$14,770.91	\$8,242.93	\$15,604.46	\$7,090.91	\$4,231.58
RESIDUALS	(\$87,276.31)	(\$145,395.95)	(\$132,000.43)	(\$109,791.30)	\$1,500,381.71	\$1,580,231.52	\$694,645.20
ANCILLARY SERVICES	\$1,667,262.75	\$1,723,979.71	\$1,736,634.32	\$1,710,928.51	\$1,695,112.88	\$1,668,394.19	\$1,693,893.32
TCC	\$117,331.64	\$83,618.33	\$18,542.61	\$238,934.62	\$19,646.38	\$102,489.80	\$123,293.74



# 4-Month Settlement Adjustment – Market Costs Analysis

	MONDAY	TUESDAY	WEDNESDAY	THURSDAY	FRIDAY	SATURDAY	SUNDAY
					1	2	3
ENERGY					\$10,876,569.98	\$9,181,055.84	\$9,642,291.75
TRANSMISSION SERVICE	1				\$1,613,481.71	\$876,825.83	\$955,543.85
UPLIFT					\$209,737.92	\$35,498.54	\$35,851.87
RESIDUALS					(\$218,108.15)	(\$146,624.18)	(\$230,061.69)
ANCILLARY SERVICES	1				\$1,774,589.08	\$1,695,626.50	\$1,689,316.15
TCC					\$1,171,380.80	\$15,791.86	\$169,923.82
	4	5	6	7	8	9	10
ENERGY	\$10,921,287.77	\$13,140,046.42	\$16,592,867.91	\$20,497,479.34	\$12,121,457.29	\$8,258,377.04	\$7,909,780.45
TRANSMISSION SERVICE	\$1,341,636.69	\$1,429,054.01	\$1,798,711.44	\$2,721,688.04	\$1,450,027.67	\$1,007,166.75	\$983,792.72
UPLIFT	\$26,271.41	\$17,779.83	\$36,522.59	\$69,597.66	\$51,720.67	\$55,650.24	\$19,379.12
RESIDUALS	(\$273,933.53)	(\$181,991.65)	(\$134,781.07)	(\$168,404.82)	(\$198,984.35)	(\$217,985.63)	(\$95,827.71)
ANCILLARY SERVICES	\$1,749,099.27	\$1,795,097.70	\$1,948,199.29	\$2,042,642.66	\$1,787,571.87	\$1,703,009.35	\$1,662,847.58
TCC	\$542,271.71	\$745,703.67	\$2,222,273.43	\$3,093,687.56	\$994,314.17	\$160,083.65	\$85,316.98
	11	12	13	14	15	16	17
ENERGY	\$10,248,707.24	\$10,569,768.29	\$11,074,886.47	\$11,752,410.80	\$8,723,077.80	\$7,317,774.50	\$7,730,420.70
TRANSMISSION SERVICE	\$1,158,921.52	\$1,229,525.83	\$1,153,647.04	\$1,455,102.03	\$1,020,546.22	\$907,363.06	\$926,084.29
UPLIFT	\$10,124.72	\$13,389.29	\$69,873.80	\$155,005.59	\$252,457.97	\$35,272.82	\$18,842.71
RESIDUALS	(\$180,891.95)	(\$237,144.65)	(\$264,992.67)	(\$349,969.56)	(\$209,733.67)	(\$137,746.09)	(\$144,665.04)
ANCILLARY SERVICES	\$1,756,194.23	\$1,735,487.67	\$1,783,787.55	\$1,791,707.30	\$1,713,790.61	\$1,682,496.75	\$1,687,505.02
TCC	\$165,853.12	\$188,869.00	\$113,647.72	\$342,057.68	\$389,842.54	\$53,190.40	\$71,016.76
	18	19	20	21	22	23	24
ENERGY	\$8,713,255.38	\$10,223,217.54	\$10,636,776.62	\$11,519,745.70	\$14,885,606.65	\$10,083,849.52	\$7,840,395.42
TRANSMISSION SERVICE	\$984,780.17	\$1,089,387.54	\$1,059,144.72	\$1,159,131.92	\$1,323,612.02	\$1,076,633.39	\$912,835.88
UPLIFT	\$33,689.06	\$13,974.54	\$17,484.16	\$12,115.95	\$14,431.90	\$37,816.34	\$8,459.63
RESIDUALS	(\$136,896.58)	(\$202,332.33)	(\$204,500.25)	(\$253,553.35)	(\$325,164.99)	(\$213,045.36)	(\$67,205.10)
ANCILLARY SERVICES	\$1,720,736.89	\$1,753,029.83	\$1,756,014.63	\$1,781,348.85	\$1,886,930.02	\$1,758,239.77	\$1,712,031.16
TCC	\$119,278.93	\$104,901.33	\$74,923.12	\$282,333.76	\$565,458.11	\$236,219.21	\$102,097.12
	25	26	27	28	29	30	31
ENERGY	\$6,599,575.05	\$7,820,850.90	\$8,168,609.65	\$7,788,521.65	\$7,386,691.96	\$7,418,582.75	\$8,045,044.33
TRANSMISSION SERVICE	\$873,550.34	\$978,308.76	\$940,799.22	\$994,473.68	\$882,052.33	\$881,567.56	\$862,007.15
UPLIFT	\$15,277.85	\$9,668.00	\$14,770.90	\$8,242.94	\$15,604.46	\$7,090.93	\$4,231.58
RESIDUALS	(\$87,155.17)	(\$145,190.70)	(\$131,806.68)	(\$106,977.20)	\$1,500,569.16	\$1,580,531.23	\$694,704.93
ANCILLARY SERVICES	\$1,666,471.41	\$1,723,170.97	\$1,735,828.23	\$1,709,978.71	\$1,694,415.30	\$1,667,510.25	\$1,692,884.54
TCC	\$117,331.64	\$83,618.33	\$18,542.61	\$238,934.62	\$19,646.38	\$102,489.80	\$123,293.74

